

# REPORT OF TRUST FUNDS

REQUIRED BY SECTION 215.3206(3), FLORIDA STATUTES

For Fiscal Year Ended June 30, 2022

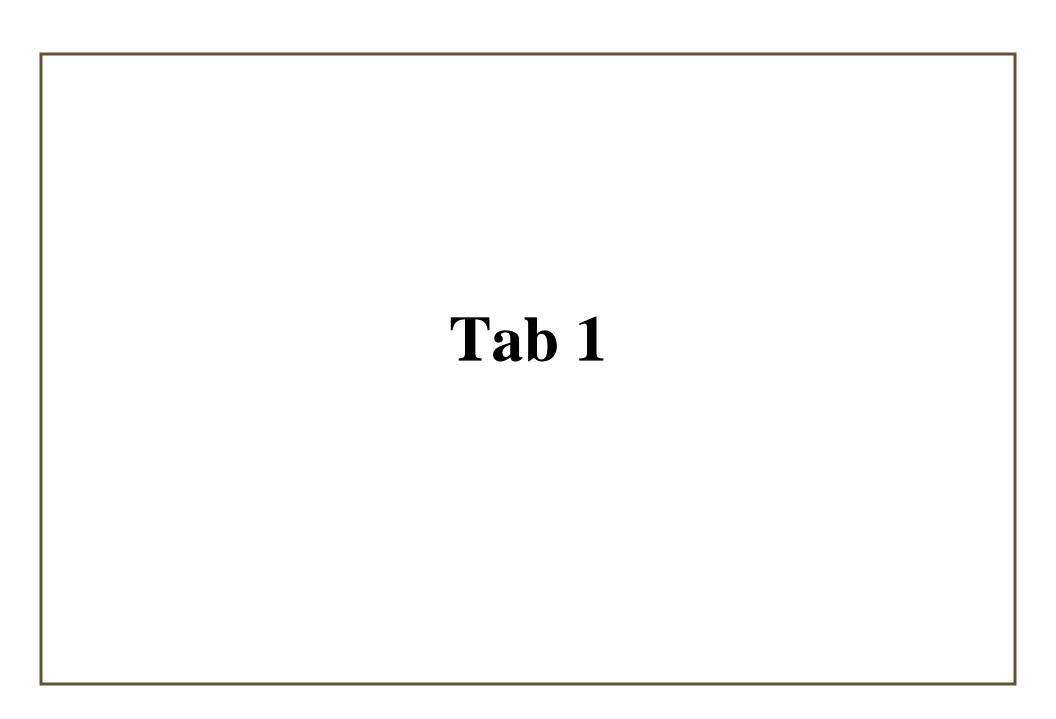
### REPORT OF TRUST FUNDS

REQUIRED BY SECTION 215.3206(3), FLORIDA STATUTES

- **Tab 1:** List of trust funds that are exempt from automatic termination pursuant to the provisions of Section 19(f) (3), Article III of the State Constitution. Revenues of these trust funds are presented by revenue categories for each of the last four fiscal years ended June 30.
- **Tab 2:** List of trust funds that are scheduled to terminate during the period September 1, 2022 through August 31, 2023.

### SUPPLEMENTAL INFORMATION

**Tab 3**: Trust funds scheduled for legislative review in accordance with Section 215.3208, Florida Statutes, during the regular session of the Legislature in year 2022



		2022	2021	2020	2019
370000 DEPARTMENT OF ENVIRO	DNMENTAL PROTECTION				
370000 - 20 - 2 - 044001 DRINKING	WATER REVOLVING LOAN TRUST FUND				
000500	INTEREST	0.00	8.63	534.56	0.00
000700	U S GRANTS	40,310,299.00	39,691,376.00	46,339,632.20	31,550,390.00
001202	PENALTIES	0.00	450.00	436.66	0.00
001500	TRANSFERS	8,712,437.00	30,522,800.00	10,982,480.00	6,400,000.00
002000	SALE OF INVESTMENTS	64,125,000.00	119,625,000.00	118,132,000.00	120,208,000.00
002300	REPAYMENT OF LOANS	53,955,046.30	85,572,600.95	43,523,749.99	37,984,321.19
Total Revenues for Fund 044001		167,102,782.30	275,412,235.58	218,978,833.41	196,142,711.19
370000 - 20 - 2 - 348014 FL FORE\	/ER NON-BOND FUNDING SOURCES				
000100	FEES	0.00	300.00	0.00	0.00
000500	INTEREST	803.25	3,525.67	4,882.19	3,047.83
001500	TRANSFERS	0.00	0.00	29,000,000.00	85,000,000.00
001800	REFUNDS	0.00	31,205.00	42,550.00	0.00
002000	SALE OF INVESTMENTS	4,853,963.69	95,803,646.82	67,403,704.89	34,640,378.79
Total Revenues for Fund 348014		4,854,766.94	95,838,677.49	96,451,137.08	119,643,426.62
370000 - 20 - 2 - 348020 FL FORE\	/ER SERIES 2009 ISSUE 3 - BUILD AMERICA				
001800	REFUNDS	0.00	0.00	0.00	2,500.00
002000	SALE OF INVESTMENTS	0.00	470,338.59	388,828.04	74,488.23
Total Revenues for Fund 348020		0.00	470,338.59	388,828.04	76,988.23
370000 - 20 - 2 - 423001 LAND AC	QUISITION TRUST FUND				
000400	MISCELLANEOUS RECEIPTS	0.00	0.00	0.00	50.00
000500	INTEREST	304.56	1,273.16	849.64	125.66
001500	TRANSFERS	22,844,952.39	10,728,197.35	2,436,268.58	6,005,309.54
001520	TRANSFERS - SUBJECT TO SERVICE	0.00	0.00	2,790.60	7,720.35
001600	DISTRIBUTION-TRANSFERS REQUIRE	1,746,014,142.45	1,310,969,439.95	940,195,640.09	865,464,506.60
001800	REFUNDS	20,070.03	116,361.99	213,781.92	12,258.20
001801	REIMBURSEMENTS	0.76	7.66	792.79	40.38
001903	SALES OF GOODS/SERVICES TO STA	15,000.00	25,037.26	15,000.00	10,000.00
002801	INSURANCE RECOVERIES - OTHER	0.00	5,922.21	666,856.93	29,281.96
002900	SALE OF SURPLUS PROPERTY	0.00	0.00	0.00	6.56
003700	PRIOR YEAR WARRANT CANCELLATIO	13,840.91	0.00	0.00	0.00
Total Revenues for Fund 423001		1,768,908,311.10	1,321,846,239.58	943,531,980.55	871,529,299.25

		2022	2021	2020	2019
430000 DEPARTMENT OF FINANC	CIAL SERVICES				
430000 - 20 - 2 - 123001 TOBACCO	SETTLEMENT CLEARING TRUST FUND				
001200	FINES, FORFEITURES, JUDGEMENTS	411,833,159.93	410,740,562.86	342,970,785.32	375,765,812.19
001500	TRANSFERS	192,827,092.20	161,581,118.81	155,230,777.56	188,136,332.00
002000	SALE OF INVESTMENTS	214,318,547.32	276,650,521.03	183,342,675.72	344,074,199.53
Total Revenues for Fund 123001		818,978,799.45	848,972,202.70	681,544,238.60	907,976,343.72
430000 - 71 - 2 - 720001 TREASUR	Y CASH DEPOSIT TRUST FUND DFS				
002000	SALE OF INVESTMENTS	1,047,380,345.89	332,677,274.63	634,597,998.04	277,739,117.72
002700	SECURITY/ESCROW DEPOSITS	2,074,287,454.64	689,996,539.44	782,940,603.83	293,508,895.93
Total Revenues for Fund 720001		3,121,667,800.53	1,022,673,814.07	1,417,538,601.87	571,248,013.65
430000 - 71 - 2 - 728001 TREASUR	RER-INVESTMENT TRUST FUND DFS				
000500	INTEREST	129,592,635.20	143,323,598.36	314,445,623.98	181,616,994.57
004000	OTHER NON OPERATING RECEIPTS	24,539,187,815.24	19,521,966,763.73	17,737,367,963.25	18,664,730,380.72
Total Revenues for Fund 728001		24,668,780,450.44	19,665,290,362.09	18,051,813,587.23	18,846,347,375.29
430000 - 73 - 2 - 155001 DEFERRE	D COMPENSATION TF				
000100	FEES	1,883,695.25	1,866,120.50	1,873,551.60	1,847,818.40
000600	EMPLOYEE AND EMPLOYER CONTRIBU	119,045,967.86	114,903,130.13	114,046,876.96	111,765,209.75
001800	REFUNDS	0.00	0.00	492.13	2,758.73
002000	SALE OF INVESTMENTS	25,000.00	9,982,016.87	2,177,466.04	40,592,244.05
Total Revenues for Fund 155001		120,954,663.11	126,751,267.50	118,098,386.73	154,208,030.93
430000 - 74 - 2 - 024001 AGENTS (	COUNTY LICENSE TAX TF				
000300	TAXES	7,278,819.00	6,947,028.00	6,022,236.00	5,667,636.00
Total Revenues for Fund 024001		7,278,819.00	6,947,028.00	6,022,236.00	5,667,636.00
430000 - 74 - 2 - 385001 PRISON IN	NDUSTRIES TRUST FUND				
000400	MISCELLANEOUS RECEIPTS	502,687.30	381,023.09	466,011.00	596,227.07
002000	SALE OF INVESTMENTS	174,428.49	285,856.69	405,550.98	491,032.71
Total Revenues for Fund 385001		677,115.79	666,879.78	871,561.98	1,087,259.78

		2022	2021	2020	2019			
439000 DIVISION OF ACCOUNTING	G AND AUDITING							
439000 - 74 - 2 - 081001 CHILD SUPPORT CLEARING TRUST FUND B&F								
004000	OTHER NON OPERATING RECEIPTS	11,326,096.05	12,295,315.11	13,628,660.85	13,938,475.68			
Total Revenues for Fund 081001		11,326,096.05	12,295,315.11	13,628,660.85	13,938,475.68			
	ERNAL REV. CLEAR TF BANKG-ACCT/AUD DI							
000600	EMPLOYEE AND EMPLOYER CONTRIBU	400,338,419.51	410,668,841.28	429,949,184.14	427,787,605.01			
Total Revenues for Fund 101001		400,338,419.51	410,668,841.28	429,949,184.14	427,787,605.01			
439000 - 74 - 2 - 139001 CONSOLIE	DATED MISC. DEDUC.CLEAR B&F ACCTG/AUG	DIV						
004000	OTHER NON OPERATING RECEIPTS	85,907,412.42	89,849,907.86	96,867,710.68	95,790,948.72			
Total Revenues for Fund 139001		85,907,412.42	89,849,907.86	96,867,710.68	95,790,948.72			
439000 - 74 - 2 - 139002 MISC. DED	DUCT OPS ALTERNATIVE RETIREMENT PLAN							
004000	OTHER NON OPERATING RECEIPTS	21,007,497.48	20,932,899.31	13,589,276.93	13,138,112.62			
Total Revenues for Fund 139002		21,007,497.48	20,932,899.31	13,589,276.93	13,138,112.62			
439000 - 74 - 2 - 188001 ELECTRO	NIC FUNDS TRANSFER CLEARING TF/SETTLE	MENT						
004000	OTHER NON OPERATING RECEIPTS	111,678,613,353.39	101,780,700,703.70	94,337,478,059.58	88,117,699,879.62			
Total Revenues for Fund 188001		111,678,613,353.39	101,780,700,703.70	94,337,478,059.58	88,117,699,879.62			
439000 - 74 - 2 - 188002 FORGED V	WARRANTS/RECONCILIATION							
004000	OTHER NON OPERATING RECEIPTS	266,307.34	64,222.83	243,895.55	99,560.70			
Total Revenues for Fund 188002		266,307.34	64,222.83	243,895.55	99,560.70			
439000 - 74 - 2 - 188003 ELECTRO	NIC FUNDS TRANSFER CLEARING TF/RETURI	NS						
004000	OTHER NON OPERATING RECEIPTS	892,762.09	921,476.60	517,112.35	379,468.19			
Total Revenues for Fund 188003		892,762.09	921,476.60	517,112.35	379,468.19			
439000 - 74 - 2 - 274001 FED. TAX	LEVY CLEARING TF B&F ACCTG/AUD DIV							
003700	PRIOR YEAR WARRANT CANCELLATIO	5,229.72	0.00	0.00	365.51			
004000	OTHER NON OPERATING RECEIPTS	1,417,295.62	1,411,212.35	2,801,471.19	3,247,498.35			
Total Revenues for Fund 274001		1,422,525.34	1,411,212.35	2,801,471.19	3,247,863.86			
439000 - 74 - 2 - 323001 FLORIDA I	RETIREMENT CLEARING TRUST FUND DFS							
000600	EMPLOYEE AND EMPLOYER CONTRIBU	939,395,057.81	890,923,227.41	852,205,119.94	809,906,064.55			
Total Revenues for Fund 323001		939,395,057.81	890,923,227.41	852,205,119.94	809,906,064.55			
439000 - 74 - 2 - 370001 HOSPITAL	INSURANCE TAX CLEARING TRUST FUND B	& F						
000600	EMPLOYEE AND EMPLOYER CONTRIBU	143,869,925.89	144,710,811.03	143,464,922.64	140,565,115.84			
Total Revenues for Fund 370001		143,869,925.89	144,710,811.03	143,464,922.64	140,565,115.84			

		2022	2021	2020	2019
439000 DIVISION OF ACCOUN	ITING AND AUDITING				
420000 74 2 642004 SOCI	AL SECURITY CLEARING TRUST FUND B&F-DIV A/	Λ			
439000 - 74 - 2 - 643001 30CI	AL SECURITI CLEARING TRUST FUND BOT-DIV AL	н.			
000600	EMPLOYEE AND EMPLOYER CONTRIBU	575,698,670.52	578,085,852.34	585,214,612.66	573,316,482.10
001803	SOCIAL SECURITY CLEARING TF RE	612,727.09	321,037.01	0.00	0.00
Total Revenues for Fund 6430	001	576,311,397.61	578,406,889.35	585,214,612.66	573,316,482.10

Revenues for the Fiscal Years Ended June 30

		2022	2021	2020	2019
480000 DEPARTMENT OF EDUCA	TION				
480000 - 20 - 2 - 004001 LOTTERY	CAPITAL OUTLAY & DEBT SERVICE TF				
001500	TRANSFERS	161,849,889.14	174,536,261.06	217,217,292.31	232,514,425.42
002000	SALE OF INVESTMENTS	0.00	0.00	276,083.01	863,162.37
Total Revenues for Fund 004001		161,849,889.14	174,536,261.06	217,493,375.32	233,377,587.79
480000 - 20 - 2 - 071001 DIV.OF UN	NIV CAPITAL IMPROVEMENT FEE TF BOR				
000100	FEES	56,236,431.07	59,413,564.70	60,473,126.67	58,546,818.96
001800	REFUNDS	0.00	0.00	0.00	0.00
002000	SALE OF INVESTMENTS	42,146,090.42	47,011,549.48	65,813,291.05	64,242,548.50
Total Revenues for Fund 071001		98,382,521.49	106,425,114.18	126,286,417.72	122,789,367.46
480000 - 20 - 2 - 178001 FDLICATIO	ONAL ENHANCEMENT TRUST FUND DOE & B	OR			
001200	FINES, FORFEITURES, JUDGEMENTS	0.00	21,121.38	69,513.53	111,234.85
001204	RESTITUTION	429.95	697.03	0.00	115.07
001500	TRANSFERS	2,393,964,542.05	2,257,433,658.41	1,863,146,632.33	1,921,053,889.99
001510	TRANSFER OF FEDERAL FUNDS	0.00	109,320.37	449,166.43	0.00
001632	TRANSFER FROM SLOT MACHINE REV	241,035,489.12	168,162,099.46	157,070,862.15	202,600,000.00
001800	REFUNDS	2,365,894.72	2,854,091.58	4,110,561.47	1,684,297.67
002000	SALE OF INVESTMENTS	2,262,946,960.69	2,166,000,958.11	2,084,024,632.11	2,172,721,522.31
003700	PRIOR YEAR WARRANT CANCELLATIO	1,974,187.87	1,485,269.01	424,290.50	139,801.25
003800	12 MONTH OLD WARRANTS (12 MO V	206,827.25	64.541.75	171,064.63	467,885.00
Total Revenues for Fund 178001	12 morth 625 Wall are (12 morth	4,902,494,331.65	4,596,131,757.10	4,109,466,723.15	4,298,778,746.14
400000 20 2 542004 STATE SC	NUON TRUCT FUND DOE				
480000 - 20 - 2 - 543001 STATE SC		4 500 00	4 000 00	4 000 00	0.00
000100	FEES	1,500.00	1,200.00	1,200.00	0.00
000115	ROYALTIES	598,391.30	521,292.96	585,455.00	546,782.99
001200	FINES, FORFEITURES, JUDGEMENTS	523,671.50	921,014.16	924,970.70	998,855.44
002000	SALE OF INVESTMENTS	35,880,538.11	274,131,801.30	174,500,000.00	119,000,065.00
002100	LAND SALES OR LEASES	0.00	14,765,000.00	0.00	0.00
002300	REPAYMENT OF LOANS	2,571,706.00	0.00	0.00	0.00
003600	UNCLAIMED PROPERTY RECEIPTS	263,682,785.72	328,586,673.98	144,005,189.80	218,812,908.04
Total Revenues for Fund 543001		303,258,592.63	618,926,982.40	320,016,815.50	339,358,611.47
	C CAPITAL OUTLAY & DEBT SERVICE TF DOI				
000300	TAXES	707,637,538.02	640,970,474.05	638,212,734.37	642,121,312.24
000505	INTEREST SUBSIDY (BAB)	0.00	0.00	2,428,552.08	11,605,599.80
001600	DISTRIBUTION-TRANSFERS REQUIRE	164,772,213.90	138,921,758.48	143,930,655.52	154,135,240.82
001607	COMMUNICATIONS SERVICES TAX TR	334,046,395.66	329,740,152.59	333,577,673.80	352,763,338.86
001800	REFUNDS	0.00	5,385,159.68	0.00	0.00
002000	SALE OF INVESTMENTS	1,954,374,797.68	1,971,578,416.15	2,029,113,864.02	2,227,518,381.07
002200	SALE OF BONDS/REVENUE CERTIFIC	0.00	0.00	0.00	125,046,471.00
Total Revenues for Fund 555001	n	<b>3,160,830,945.26</b> AGE 5 OF 17	3,086,595,960.95	3,147,263,479.79	3,513,190,343.79
	F.	AGE J UF 11			

PAGE 5 OF 17

		2022	2021	2020	2019
480000 DEPARTMENT OF	EDUCATION				
480000 - 20 - 2 - 612001 St	CH/DIST & COM COLL DIST CAP OUTLAY &DEP	T QED TE			
001500	TRANSFERS	124,838,457.38	126,908,604.00	126,685,822.00	125,369,670.00
002000	SALE OF INVESTMENTS	18,283,219.00	122,627,444.65	130,509,954.08	126,228,945.21
Total Revenues for Fund 6	512001	143,121,676.38	249,536,048.65	257,195,776.08	251,598,615.21

		2022	2021	2020	2019
489000 FLORIDA SCHOOL	FOR THE DEAF AND THE BLIND				
489000 - 20 - 2 - 555002 PL	JB ED CAP OUTLAY & DEBT SV FSDB				
001500	TRANSFERS	2,748,336.00	6,627,387.36	2,107,057.32	5,352,940.31
001800	REFUNDS	0.00	0.00	0.00	0.00
003700	PRIOR YEAR WARRANT CANCELLATIO	0.00	0.00	3,547.00	0.00
Total Revenues for Fund 5	555002	2,748,336.00	6,627,387.36	2,110,604.32	5,352,940.31

		2022	2021	2020	2019
550000 DEPARTMENT OF TRANS	PORTATION				
550000 - 10 - 2 - 540001 STATE TR	ANSPORTATION TF DOT				
000100	FEES	36,771,755.49	30,937,924.52	27,327,954.10	16,757,806.44
000107	OUTDOOR ADVERTISING FEES	1,375,012.30	1,396,253.50	1,424,079.70	1,440,516.57
000115	ROYALTIES	19,196.72	9,141.81	15,440.11	21,008.34
000200	LICENSES	14,175,136.86	13,425,508.44	12,861,480.75	13,006,139.99
000500	INTEREST	1,611,579.08	1,252,616.86	7,123,040.67	965,425.76
000700	U S GRANTS	1,868,142,643.44	2,035,668,523.85	2,080,145,974.88	2,330,559,438.35
001101	DONATIONS/CONTRIBUTIONS GIVEN	250,706,475.52	18,136,981.39	14,612,971.85	24,094,088.04
001200	FINES, FORFEITURES, JUDGEMENTS	222,432.66	211,391.21	188,401.56	368,530.10
001204	RESTITUTION	1,354,620.14	1,287,420.96	886,928.00	679,863.73
001500	TRANSFERS	6,527,477,905.89	4,645,766,683.32	4,733,291,310.42	4,123,245,575.33
001510	TRANSFER OF FEDERAL FUNDS	112,507,584.59	120,400,201.59	95,437,066.42	67,632,461.15
001520	TRANSFERS - SUBJECT TO SERVICE	10,148,647.70	10,230,357.40	8,400,724.07	9,720,458.90
001800	REFUNDS	2,144,817.74	3,165,073.38	6,450,664.83	6,219,528.48
001801	REIMBURSEMENTS	666,220,260.51	596,538,526.63	591,159,131.50	956,837,024.11
001903	SALES OF GOODS/SERVICES TO STA	2,464.40	983.20	3,229.00	119,595.40
001904	SALE OF GOODS OUTSIDE STATE GO	17,090,768.67	12,352,412.55	15,373,249.73	12,107,991.55
001905	SALE OF SERVICES OUTSIDE STATE	10,021,041.85	5,482,827.68	15,889,149.31	4,452,161.39
002000	SALE OF INVESTMENTS	6,076,000,000.00	4,480,000,000.00	4,728,000,000.00	4,562,000,000.00
002100	LAND SALES OR LEASES	17,104,727.20	23,736,565.29	30,632,857.26	27,716,301.35
002200	SALE OF BONDS/REVENUE CERTIFIC	0.00	152,000,000.00	150,000,000.00	0.00
002300	REPAYMENT OF LOANS	3,590,741.04	4,937,694.08	5,027,052.60	1,805,064.50
002500	COLLECTIONS OF FEDERAL AND/OR	1,365,242.59	1,323,834.83	1,170,754.46	1,206,479.20
002700	SECURITY/ESCROW DEPOSITS	3,579,747.26	1,729,549.17	2,618,462.15	1,548,940.44
002801	INSURANCE RECOVERIES - OTHER	27,389.26	171,881.52	410,251.14	501,374.79
002900	SALE OF SURPLUS PROPERTY	0.00	0.00	1,000.00	1,961.88
003600	UNCLAIMED PROPERTY RECEIPTS	4,470.18	71,271.32	25,166.62	0.00
003700	PRIOR YEAR WARRANT CANCELLATIO	421,190.74	1,060,026.33	199,161.00	595,984.10
003800	12 MONTH OLD WARRANTS (12 MO V	434,002.17	10,376.95	202,993.03	822.07
004001	TENANT BROKER COMMISSIONS	0.00	0.00	334,079.39	334,079.40
Total Revenues for Fund 540001		15,622,519,854.00	12,161,304,027.78	12,529,212,574.55	12,163,938,621.36
550000 - 20 - 2 - 586001 RIGHT-OF	-WAY ACQUISITION/BRIDGE CONSTRUCTION	N TF			
001500	TRANSFERS	435,973,681.00	328,946,186.00	318,000,000.00	313,400,000.00
001800	REFUNDS	29.30	134,270.81	1,684.33	0.00
002000	SALE OF INVESTMENTS	273,760,000.00	367,309,000.00	257,333,626.71	326,280,000.00
003700	PRIOR YEAR WARRANT CANCELLATIO	56,225.00	147,610.00	828.13	0.00
Total Revenues for Fund 586001		709,789,935.30	696,537,066.81	575,336,139.17	639,680,000.00

		2022	2021	2020	2019
550000 DEPARTMENT OF TRANSI	PORTATION				
550000 - 20 - 2 - 586016 ROW ACQ	QUISITION & BRIDGE CONSTRUCTION 2018A				
002000	SALE OF INVESTMENTS	0.00	0.00	0.00	60,005,372.01
Total Revenues for Fund 586016		0.00	0.00	0.00	60,005,372.01
550000 - 20 - 2 - 586017 ROW ACQ	QUISITION & BRIDGE CONSTRUCTION 2018B				
002000	SALE OF INVESTMENTS	0.00	0.00	0.00	264,140,873.32
002200	SALE OF BONDS/REVENUE CERTIFIC	0.00	0.00	0.00	264,099,576.00
Total Revenues for Fund 586017		0.00	0.00	0.00	528,240,449.32
550000 - 20 - 2 - 586018 ROW ACQ	QUISITION & BRIDGE CONSTRUCTION 2019B				
002000	SALE OF INVESTMENTS	0.00	0.00	198,091,645.58	0.00
002200	SALE OF BONDS/REVENUE CERTIFIC	0.00	0.00	198,000,000.00	0.00
Total Revenues for Fund 586018		0.00	0.00	396,091,645.58	0.00
550000 - 20 - 2 - 586019 ROW ACQ	QUISITION & BRIDGE CONSTRUCTION 2020A				
002000	SALE OF INVESTMENTS	0.08	54,886,022.73	0.00	0.00
002200	SALE OF BONDS/REVENUE CERTIFIC	0.00	200,000,000.00	0.00	0.00
Total Revenues for Fund 586019		0.08	254,886,022.73	0.00	0.00
550000 - 50 - 2 - 324001 TURNPIKE	E RENEWAL & REPLACEMENT TRUST FUND DOT				
001500	TRANSFERS	105,770,040.00	101,593,008.00	131,895,000.00	95,580,000.00
001800	REFUNDS	0.00	15,661.32	0.00	0.00
002000	SALE OF INVESTMENTS	100,481,000.00	142,231,000.00	118,568,000.00	109,107,000.00
Total Revenues for Fund 324001		206,251,040.00	243,839,669.32	250,463,000.00	204,687,000.00

		2022	2021	2020	2019				
550000 DEPARTMENT OF TRANS	PORTATION								
550000 - 50 - 2 - 326001 TURNPIKE GENERAL RESERVE TRUST FUND DOT									
000100	FEES	521,243.06	1,184,151.54	101,903.10	106,048.21				
000120	TOLLS AND ADMISSIONS	171,596.69	760.32	4,900.14	3,656.69				
000500	INTEREST	27,641.22	15,293.28	11.91	391.95				
001101	DONATIONS/CONTRIBUTIONS GIVEN	238,354.87	149,413.74	2,717.92	37,416.56				
001200	FINES, FORFEITURES, JUDGEMENTS	680,332.49	420,102.26	550,677.27	100,334.92				
001500	TRANSFERS	408,795,274.05	269,400,660.65	166,376,047.58	273,986,715.93				
001800	REFUNDS	17,900.00	154,505.11	712,114.11	846,479.66				
001801	REIMBURSEMENTS	556,233.57	1,918,691.24	3,179,915.44	1,044,421.31				
001904	SALE OF GOODS OUTSIDE STATE GO	22,823.00	0.00	500.21	2,202.87				
002000	SALE OF INVESTMENTS	785,395,000.00	1,109,620,000.00	987,006,000.00	824,624,000.00				
002100	LAND SALES OR LEASES	363,673.05	1,322,382.23	5,619,716.87	8,264,163.70				
002102	CONCESSIONS	7,294,946.38	7,980,921.77	6,944,172.39	7,947,127.26				
002700	SECURITY/ESCROW DEPOSITS	0.00	0.00	9,936.90	1,350.00				
002801	INSURANCE RECOVERIES - OTHER	0.00	0.00	600.00	0.00				
003000	RECEIPTS FROM SBA-EXCLUDING	751,476,550.56	623,379,337.72	629,262,759.39	689,918,033.61				
003600	UNCLAIMED PROPERTY RECEIPTS	0.00	9,453.87	0.00	0.00				
Total Revenues for Fund 326001		1,955,561,568.94	2,015,555,673.73	1,799,771,973.23	1,806,882,342.67				
550000 - 50 - 2 - 340022 TURNPIKI	E BOND CONSTRUCTION TF 2018A								
002000	SALE OF INVESTMENTS	0.00	0.00	48,890,656.66	182,713,010.71				
002200	SALE OF BONDS/REVENUE CERTIFIC	0.00	0.00	0.00	321,273,705.22				
Total Revenues for Fund 340022		0.00	0.00	48,890,656.66	503,986,715.93				
550000 - 50 - 2 - 340023 TURNPIKE	E BOND CONSTRUCTION TF 2019B								
002000	SALE OF INVESTMENTS	0.00	69,182,313.41	117,485,390.92	0.00				
002200	SALE OF BONDS/REVENUE CERTIFIC	0.00	0.00	184,449,072.43	0.00				
Total Revenues for Fund 340023		0.00	69,182,313.41	301,934,463.35	0.00				
550000 - 50 - 2 - 340024 TURNPIKI	E BOND CONSTRUCTION TF 2020B								
002000	SALE OF INVESTMENTS	0.00	200,218,347.24	0.00	0.00				
002200	SALE OF BONDS/REVENUE CERTIFIC	0.00	200,000,000.00	0.00	0.00				
Total Revenues for Fund 340024		0.00	400,218,347.24	0.00	0.00				
550000 - 50 - 2 - 340025 TURNPIKE	E BOND CONSTRUCTION TF 2021B								
002000	SALE OF INVESTMENTS	250,166,146.86	0.00	0.00	0.00				
002200	SALE OF BONDS/REVENUE CERTIFIC	250,000,000.00	0.00	0.00	0.00				
Total Revenues for Fund 340025		500,166,146.86	0.00	0.00	0.00				

		2022	2021	2020	2019
550000 DEPARTMENT OF TRA	NSPORTATION				
550000 - 50 - 2 - 340026 TURNF	PIKE BOND CONSTRUCTION TF 2021C				
002000	SALE OF INVESTMENTS	151,549,913.89	0.00	0.00	0.00
002200	SALE OF BONDS/REVENUE CERTIFIC	300,000,000.00	0.00	0.00	0.00
Total Revenues for Fund 34002	26	451,549,913.89	0.00	0.00	0.00
550000 - 50 - 2 - 340027 TURNF	PIKE BOND CONSTRUCTION TF 2022B				
002000	SALE OF INVESTMENTS	7,079,213.30	0.00	0.00	0.00
002200	SALE OF BONDS/REVENUE CERTIFIC	155,000,000.00	0.00	0.00	0.00
Total Revenues for Fund 34002	27	162,079,213.30	0.00	0.00	0.00

		2022	2021	2020	2019
720000 DEPARTMENT OF MANAG	SEMENT SERVICES				
720000 - 20 - 2 - 532002 POLICE A	ND FIREFIGHTERS PREMIUM TAX TF DMS				
001620	DISTRIBUTIONS - SUBJECT TO SER	221,500,000.00	206,032,814.42	201,354,698.89	188,671,208.65
001800	REFUNDS	454,758.41	0.00	0.00	0.00
002000	SALE OF INVESTMENTS	195,326,000.00	203,396,000.00	202,125,000.00	177,766,000.00
Total Revenues for Fund 532002		417,280,758.41	409,428,814.42	403,479,698.89	366,437,208.65
720000 - 60 - 2 - 313001 FLORIDA	FACILITIES POOL CLEARING TRUST FUND DM	ıs			
002101	RENT	4,691.13	0.00	0.00	0.00
002103	RENT FROM STATE AGENCIES	99,334,559.63	99,936,377.85	97,629,100.73	99,425,118.50
Total Revenues for Fund 313001		99,339,250.76	99,936,377.85	97,629,100.73	99,425,118.50
720000 72 2 200004 FLORIDA	DETIDEMENT SYSTEM TRUST FUND, DMS				
000600	RETIREMENT SYSTEM TRUST FUND DMS EMPLOYEE AND EMPLOYER CONTRIBU	2,200,323.21	1,629,584.86	1,528,205.68	4,860,649.86
001500	TRANSFERS	85,960,211.89	73,497,314.72	73,669,176.37	69,931,932.66
001800	REFUNDS	753,302.97	73,497,314.72 513,906.50	217,058.82	301,349.32
002000	SALE OF INVESTMENTS	11,921,964,221.65	11,419,813,000.00	10,836,080,000.00	10,350,030,000.00
**-***	PRIOR YEAR WARRANT CANCELLATIO				
003700		353,516.35	369,845.15	332,407.96	404,303.48
003800	12 MONTH OLD WARRANTS (12 MO V	2,327,054.92	2,105,996.16	2,033,031.05	1,758,047.55
Total Revenues for Fund 309001		12,013,558,630.99	11,497,929,647.39	10,913,859,879.88	10,427,286,282.87
720000 - 73 - 2 - 345001 FL RETIRE	EMENT SYS PRESERVATION OF BENEFITS T F	:			
000600	EMPLOYEE AND EMPLOYER CONTRIBU	4,078,290.10	3,349,765.61	2,934,532.65	2,549,688.39
Total Revenues for Fund 345001		4,078,290.10	3,349,765.61	2,934,532.65	2,549,688.39
720000 - 73 - 2 - 515002 SENIOR M	IANAGEMENT SERVICE OPTIONAL ANNTY PR	G DMS			
000600	EMPLOYEE AND EMPLOYER CONTRIBU	270,373.97	255,216.67	285,676.36	310,833.08
002000	SALE OF INVESTMENTS	0.00	35,000.00	0.00	25,000.00
Total Revenues for Fund 515002		270,373.97	290,216.67	285,676.36	335,833.08
720000 - 73 - 2 - 517001 OPTIONAL	L RETIREMENT PROGRAM TRUST FUND DMS				
000600	EMPLOYEE AND EMPLOYER CONTRIBU	307,546,141.58	290,606,641.14	287,458,929.54	276,177,792.97
001800	REFUNDS	0.00	58.70	5,000.00	0.00
002000	SALE OF INVESTMENTS	45,798,000.00	278,161,000.00	264,975,000.00	251,310,000.00
Total Revenues for Fund 517001	5,122 61 HV261HEN16	353,344,141.58	568,767,699.84	552,438,929.54	527,487,792.97
700000 70 0 500004 DETIRES	HEALTH INCHDANCE CURCIBY TRUCT TODA	NAC.			
	HEALTH INSURANCE SUBSIDY TRUST FUND [	_	100 440 64	04 000 04	107 450 45
000600	EMPLOYEE AND EMPLOYER CONTRIBU	223,000.26	129,446.61	91,322.24	107,456.15
001800	REFUNDS	29,855.35	23,583.99	51.75	4,235.65
002000	SALE OF INVESTMENTS	525,877,000.00	514,371,000.00	504,400,000.00	490,680,000.00
003700	PRIOR YEAR WARRANT CANCELLATIO	3,001.70	10,653.25	7,615.96	0.00
Total Revenues for Fund 583001		526,132,857.31	514,534,683.85	504,498,989.95	490,791,691.80

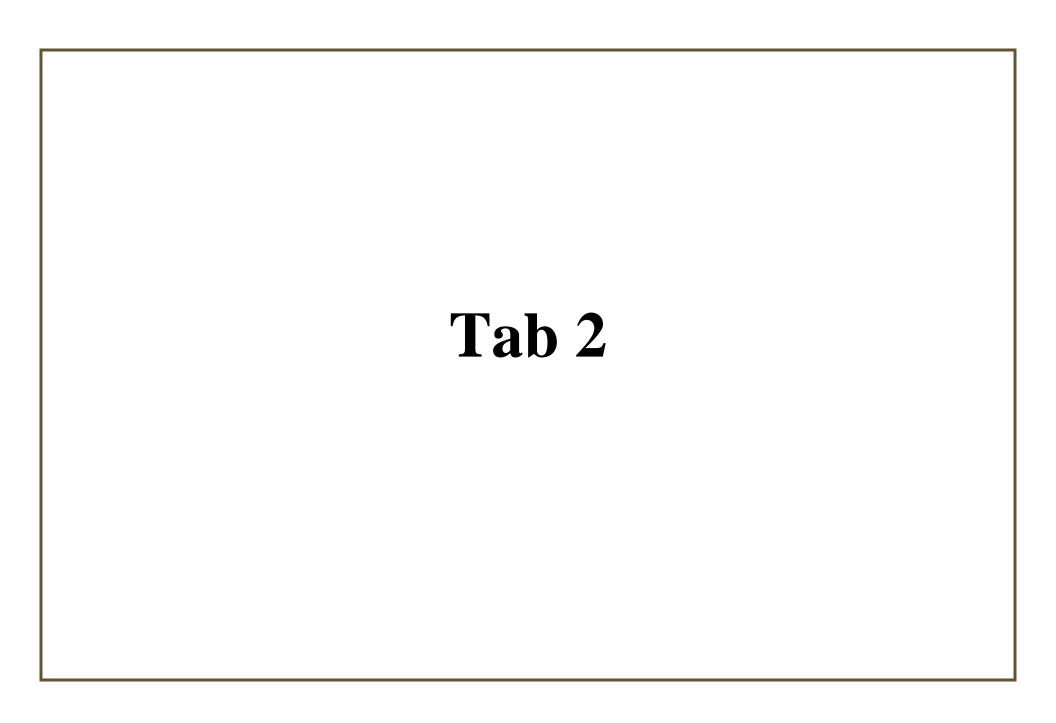
		2022	2021	2020	2019
720000 DEPARTMENT OF MANAG	SEMENT SERVICES				
720000 - 73 - 2 - 667002 STATE EN	IPLOYEES LIFE INSURANCE TRUST FUND DMS	3			
000600	EMPLOYEE AND EMPLOYER CONTRIBU	38,047,886.10	36,637,984.12	34,919,278.11	33,474,941.45
002000	SALE OF INVESTMENTS	33,446,520.00	35,100,000.00	35,420,000.00	28,680,000.00
003700	PRIOR YEAR WARRANT CANCELLATIO	353.77	761.32	567.85	198.11
Total Revenues for Fund 667002		71,494,759.87	71,738,745.44	70,339,845.96	62,155,139.56
720000 - 73 - 2 - 668003 STATE EN	MPLOYEES HEALTH INSURANCE TRUST FUND	DMS			
000600	EMPLOYEE AND EMPLOYER CONTRIBU	2,557,781,527.89	2,569,466,341.92	2,511,383,308.80	2,371,611,151.28
001200	FINES, FORFEITURES, JUDGEMENTS	1,262,400.85	0.00	0.00	0.00
001202	PENALTIES	10,491,877.12	4,659,444.66	19,731,063.69	16,193,104.82
001500	TRANSFERS	23,630,000.00	20,620,000.00	21,670,000.00	23,170,000.00
001800	REFUNDS	17,152,614.50	27,881,712.25	18,354,155.39	44,302,858.73
001801	REIMBURSEMENTS	213,919,987.81	174,343,263.26	207,053,244.14	113,553,670.82
002000	SALE OF INVESTMENTS	2,136,039,200.00	1,894,430,000.00	1,409,530,000.00	1,443,800,000.00
003700	PRIOR YEAR WARRANT CANCELLATIO	37,240.99	73,908.71	18,950.69	14,491.32
Total Revenues for Fund 668003		4,960,314,849.16	4,691,474,670.80	4,187,740,722.71	4,012,645,276.97
720000 - 73 - 2 - 671002 STATE EN	MPLOYEES DISABILITY INSURANCE TF DMS				
000600	EMPLOYEE AND EMPLOYER CONTRIBU	565,486.79	564,852.96	562,353.06	551,024.85
002000	SALE OF INVESTMENTS	10,000.00	0.00	0.00	0.00
Total Revenues for Fund 671002		575,486.79	564,852.96	562,353.06	551,024.85
720000 - 73 - 2 - 705001 FRS CON	TRIBUTIONS CLEARING TF				
000600	EMPLOYEE AND EMPLOYER CONTRIBU	6,234,864,174.10	5,633,573,980.26	5,127,372,005.49	4,839,396,108.55
002000	SALE OF INVESTMENTS	0.00	0.00	11,500,000.00	0.00
Total Revenues for Fund 705001		6,234,864,174.10	5,633,573,980.26	5,138,872,005.49	4,839,396,108.55

		2022	2021	2020	2019
730000 DEPARTMENT OF REVEN	UE				
730000 - 20 - 2 - 166001 DOCUMEN	NTARY STAMP TAX CLEARING TRUST FUND				
000314	DOCUMENTARY STAMP TAX	5,359,020,712.79	4,082,822,037.93	2,874,887,657.95	2,651,065,627.20
001800	REFUNDS	345,785.62	1,039,687.57	85,958.31	79,184.81
004000	OTHER NON OPERATING RECEIPTS	97,841,586.30	42,177,287.03	37,723,699.11	38,711,032.21
Total Revenues for Fund 166001		5,457,208,084.71	4,126,039,012.53	2,912,697,315.37	2,689,855,844.22
730000 - 20 - 2 - 319001 FUEL TAX	COLLECTION TRUST FUND				
000300	TAXES	2,322,623,954.94	2,180,257,438.99	2,206,169,534.48	2,169,317,676.78
000318	AVIATION FUEL TAX	21,173,060.80	12,970,245.71	17,217,118.29	19,938,555.14
000331	STATE COMP. ENHANCED TRANSPORT	846,866,210.06	697,807,473.57	627,218,361.57	785,111,238.32
001800	REFUNDS	1,314,499.86	100,360.06	98,765.46	967,272.20
003700	PRIOR YEAR WARRANT CANCELLATIO	17,088.10	54,184.62	29,720.89	32,591.20
Total Revenues for Fund 319001		3,191,994,813.76	2,891,189,702.95	2,850,733,500.69	2,975,367,333.64
730000 - 20 - 2 - 492002 MOTOR V	EHICLE WARRANTY TRUST FUND DOR				
000100	FEES	2,499,535.98	2,997,437.65	2,383,891.40	2,471,265.30
001500	TRANSFERS	62.00	118.00	328.00	700.00
001800	REFUNDS	22,455.75	14,157.14	32,620.00	8,375.95
Total Revenues for Fund 492002		2,522,053.73	3,011,712.79	2,416,839.40	2,480,341.25
730000 - 20 - 2 - 494001 MOTOR V	EHICLE RENTAL SURCHARGE CLEARING TF D	OR			
000110	RENTAL CAR SURCHARGE	149,380,273.79	115,068,559.92	162,138,591.37	178,678,152.28
001800	REFUNDS	13.944.805.37	3.473.821.21	16,247,070.85	16,818,571.07
Total Revenues for Fund 494001		163,325,079.16	118,542,381.13	178,385,662.22	195,496,723.35
730000 - 20 - 2 - 508001 OIL AND 0	GAS TAX TRUST FUND DOR				
000300	TAXES	4,025,614.68	1,213,063.34	1,770,300.44	2,902,294.21
001800	REFUNDS	38,963.36	0.00	0.00	0.00
Total Revenues for Fund 508001		4,064,578.04	1,213,063.34	1,770,300.44	2,902,294.21
730000 - 20 - 2 - 544001 POLLUTA	NT TAX CLEARING TRUST FUND DOR				
000300	TAXES	287,158,865.65	257,055,097.00	266,077,253.67	289,354,756.57
001800	REFUNDS	15,106.48	2.807.92	167,940.37	3,441.09
Total Revenues for Fund 544001		287,173,972.13	257,057,904.92	266,245,194.04	289,358,197.66
730000 - 20 - 2 - 636001 SEVERAN	CE TAX SOLID MINERAL TRUST FUND DOR				
000100	FEES	421,705.87	1,911,974.50	1,962,442.17	2,144,717.58
000300	TAXES	22,333,841.32	28,283,275.58	27,108,341.73	32,238,086.67
001800	REFUNDS	727.46	87.41	0.00	214,314.03
Total Revenues for Fund 636001		22,756,274.65	30,195,337.49	29,070,783.90	34,597,118.28

		2022	2021	2020	2019			
730000 DEPARTMENT OF REVEN	730000 DEPARTMENT OF REVENUE							
730000 - 20 - 2 - 645002 SOLID WA	730000 - 20 - 2 - 645002 SOLID WASTE MANAGEMENT CLEARING TRUST FUND DOR							
000100	FEES	32,384,097.38	32,039,547.45	30,990,754.64	32,091,635.15			
000300	TAXES	5,587,860.62	3,979,765.77	5,745,559.00	6,678,553.10			
001800	REFUNDS	424,601.61	6,857.35	129,489.46	20,036.83			
005000	SUSPENSE	19,024,702.28	18,825,708.20	5,926,708.04	17,883,365.33			
Total Revenues for Fund 645002		57,421,261.89	54,851,878.77	42,792,511.14	56,673,590.41			
730000 20 2 733001 DEBT OF	REVENUE PREMIUM TAX CLEARING TF							
000316	INSURANCE PREMIUM TAX	1,160,732,836.42	1,103,304,286.89	893,724,243.78	879,030,383.37			
001800	REFUNDS	3,691,715.97	3,342,309.16	1,791,306.77	3,188,429.46			
Total Revenues for Fund 733001	REFUNDS	1,164,424,552.39	1,106,646,596.05	895,515,550.55	882,218,812.83			
	/ DEPOSITS TRUST FUNDADMIN DIV-HSMV/D	-			00.40=.40			
002700	SECURITY/ESCROW DEPOSITS	69,852.41	41,174.43	133,944.96	62,427.18			
Total Revenues for Fund 625002		69,852.41	41,174.43	133,944.96	62,427.18			
730000 - 74 - 2 - 081002 CHILD SU	PPORT CLEARING TRUST FUND DOR							
001500	TRANSFERS	1,241,987.00	770,169.00	2,241,987.00	2,241,987.00			
001800	REFUNDS	0.00	900.00	1,140.00	2,586.71			
005900	CLIENT DEPOSITS	204,617,139.61	311,653,996.20	313,928,507.56	131,584,747.18			
Total Revenues for Fund 081002		205,859,126.61	312,425,065.20	316,171,634.56	133,829,320.89			
730000 - 74 - 2 - 144001 REVENUE	SHARING TRUST FUND FOR COUNTIES							
001500	TRANSFERS	50,000,000.00	40,000,000.00	50,000,000.00	50,000,000.00			
001600	DISTRIBUTION-TRANSFERS REQUIRE	714,254,669.76	551,304,721.49	487,488,999.35	514,535,469.46			
001612	CIGARETTE TAX	6,117,273.52	6,406,872.39	6,382,014.96	6,874,345.27			
Total Revenues for Fund 144001		770,371,943.28	597,711,593.88	543,871,014.31	571,409,814.73			
730000 - 74 - 2 - 448001 I OCAL OF	PTION FUEL TAX TF-COLL & ENFORCEMENT	DOR						
001500	TRANSFERS	1,809,256.97	2,895,487.71	1,826,843.30	3,109,385.62			
004000	OTHER NON OPERATING RECEIPTS	953,003,922.24	882,095,857.81	891,138,713.45	930,407,691.21			
Total Revenues for Fund 448001		954,813,179.21	884,991,345.52	892,965,556.75	933,517,076.83			
		. ,	• •					
<b>730000 - 74 - 2 - 455001 LOCAL GO</b> 001512	OV HALF-CENT SALES TAX CLEAR TF DOR TR FROM SALES TAX/LOCAL 1/2 CE	2,796,194,710.70	2,264,777,755.22	2,032,711,836.54	2,178,709,660.88			
001607	COMMUNICATIONS SERVICES TAX TR	47,076,524.71	50,836,414.61	56,251,376.64	60,206,945.95			
Total Revenues for Fund 455001	CONTINUINICATIONS SERVICES TAX IR	· ·	, ,	, ,				
TOTAL Revenues for Fund 455001		2,843,271,235.41	2,315,614,169.83	2,088,963,213.18	2,238,916,606.83			

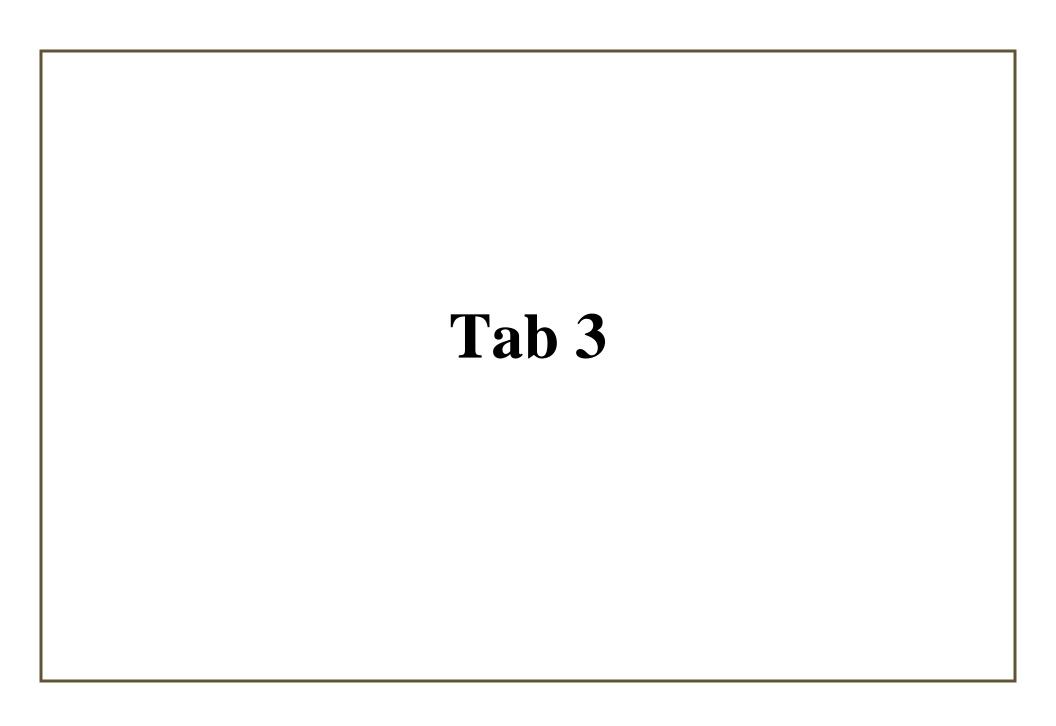
		2022	2021	2020	2019
730000 DEPARTMENT OF REVEN	UE				
730000 - 74 - 2 - 459002 DISCRETI	ONARY SALES SURTAX CLEARING TF DOR				
001607	COMMUNICATIONS SERVICES TAX TR	69,054,786.95	71,254,312.69	72,420,236.05	61,850,570.72
001800	REFUNDS	10,475,005.00	0.00	0.00	0.00
004000	OTHER NON OPERATING RECEIPTS	5,192,144,988.38	4,382,641,193.09	3,879,241,794.97	3,459,743,287.98
Total Revenues for Fund 459002		5,271,674,780.33	4,453,895,505.78	3,951,662,031.02	3,521,593,858.70
730000 - 74 - 2 - 460001 LOCAL OF	PTION TOURIST DEVELOPMENT TF DOR				
001500	TRANSFERS	34,642.29	71,022.27	68,378.62	37,500.00
001800	REFUNDS	2,124,000.00	0.00	0.00	0.00
004000	OTHER NON OPERATING RECEIPTS	35,959,300.00	36,830,500.00	28,715,750.00	34,684,000.00
Total Revenues for Fund 460001		38,117,942.29	36,901,522.27	28,784,128.62	34,721,500.00
730000 - 74 - 2 - 465001 COMMUN	ICATIONS SERVICES TAX CL TRUST FUND				
000307	COMMUNICATIONS SERVICES TAX	1,012,699,074.43	1,012,700,421.17	1,036,257,776.21	1,040,378,995.54
001800	REFUNDS	40,364.49	45,943.25	48.20	20,270.01
003700	PRIOR YEAR WARRANT CANCELLATIO	1,232.95	0.00	0.00	0.00
Total Revenues for Fund 465001		1,012,740,671.87	1,012,746,364.42	1,036,257,824.41	1,040,399,265.55
730000 - 74 - 2 - 501001 REVENUE	SHARING FOR MUNICIPALITIES TF DOR				
001500	TRANSFERS	45,000,000.00	35,000,000.00	45,000,000.00	45,000,000.00
001600	DISTRIBUTION-TRANSFERS REQUIRE	569,181,867.90	454,323,560.38	413,955,699.41	438,251,653.47
003700	PRIOR YEAR WARRANT CANCELLATIO	41,687.68	16,744.97	10,386.76	240,123.28
Total Revenues for Fund 501001		614,223,555.58	489,340,305.35	458,966,086.17	483,491,776.75
730000 - 74 - 2 - 662001 LOCAL CO	OMM SVCS TAX CL TF				
001607	COMMUNICATIONS SERVICES TAX TR	571,000,000.00	559,550,000.00	568,700,000.00	579,000,000.00
Total Revenues for Fund 662001		571,000,000.00	559,550,000.00	568,700,000.00	579,000,000.00
730000 - 74 - 2 - 777001 NINTH-CE	NT FUEL TAX TRUST FUND DOR				
004000	OTHER NON OPERATING RECEIPTS	97,421,161.14	90,121,312.80	89,997,413.71	94,063,904.38
Total Revenues for Fund 777001		97,421,161.14	90,121,312.80	89,997,413.71	94,063,904.38

		2022	2021	2020	2019		
760000 DEPARTMENT OF HIGHW	60000 DEPARTMENT OF HIGHWAY SAFETY AND MOTOR VEHICLES						
760000 - 20 - 2 - 452001 LICENSE	TAX COLLECTION TF HSMV						
000200	LICENSES	19,103,197.00	18,001,000.00	17,310,000.00	17,591,172.63		
Total Revenues for Fund 452001		19,103,197.00	18,001,000.00	17,310,000.00	17,591,172.63		
760000 - 20 - 2 - 488001 MOTOR V	ZEHICLE LICENSE CLEARING TF-ADMIN SER	HSMV					
000100	FEES	308,325.00	630,350.00	0.00	0.00		
000200	LICENSES	1,865,320,205.60	1,813,643,391.75	1,625,323,576.74	1,521,455,659.17		
001200	FINES, FORFEITURES, JUDGEMENTS	0.00	0.00	0.00	50,000.00		
001202	PENALTIES	14,065,481.78	14,378,576.45	12,202,298.52	14,206,987.35		
001500	TRANSFERS	28,020.00	33,720.00	31,420.30	35,365.80		
001800	REFUNDS	493,851.03	501,334.21	356,787.32	0.00		
001903	SALES OF GOODS/SERVICES TO STA	29,684.25	44,788.70	29,920.40	26,294.90		
003700	PRIOR YEAR WARRANT CANCELLATIO	0.00	0.00	60.00	0.00		
Total Revenues for Fund 488001		1,880,245,567.66	1,829,232,161.11	1,637,944,063.28	1,535,774,307.22		
760000 - 74 - 2 - 625002 SECURIT	Y DEPOSITS TRUST FUNDADMIN DIV-HSMV/	DOR					
002700	SECURITY/ESCROW DEPOSITS	2,802,896.00	3,637,127.00	4,092,215.24	5,217,715.99		
Total Revenues for Fund 625002		2,802,896.00	3,637,127.00	4,092,215.24	5,217,715.99		
TOTAL		222,233,017,580.80	196,660,602,877.58	182,780,821,581.60	175,689,263,544.73		



**Trust Funds Scheduled To Terminate**During the period of September 1, 2022 through August 31, 2023

No Trust Funds scheduled for termination between September 1, 2022 and August 31, 2023



### **OLO - 360000 DEPARTMENT OF THE LOTTERY**

L1 SF FID Fund Title

36 2 510 OPERATING TRUST FUND

#### **OLO - 370000 DEPARTMENT OF ENVIRONMENTAL PROTECTION**

L1	2L	FID	runa i itie
37	2	021	ADMINISTRATIVE TRUST FUND
37	2	035	AIR POLLUTION CONTROL TRUST FUND
37	2	044	DRINKING WATER REVOLVING LOAN TRUST FUND
37	2	099	COASTAL PROTECTION TRUST FUND
37	2	212	INLAND PROTECTION TRUST FUND
37	2	221	SAVE OUR EVERGLADES TRUST FUND
37	2	261	FEDERAL GRANTS TRUST FUND
37	2	339	GRANTS AND DONATIONS TRUST FUND
37	2	348	FLORIDA FOREVER TRUST FUND
37	2	408	INTERNAL IMPROVEMENT TRUST FUND
37	2	423	LAND ACQUISITION TRUST FUND
37	2	499	MINERALS TRUST FUND
37	2	506	NON-MANDATORY LAND RECLAMATION TRUST FUND
37	2	526	PERMIT FEE TRUST FUND
37	2	603	WATER PROTECTION AND SUSTAINABILITY PROGRAM TRUST FUND
37	2	644	SOLID WASTE MANAGEMENT TRUST FUND
37	2	661	WASTEWATER TREATMENT AND STORMWATER MANAGEMENT REVOLVING LOAN TRUST FUND
37	2	675	STATE PARK TRUST FUND
37	2	780	WATER QUALITY ASSURANCE TRUST FUND
37	2	792	WORKING CAPITAL TRUST FUND

#### **OLO - 430000 DEPARTMENT OF FINANCIAL SERVICES**

L1	SF	FID	Fund Title
43	2	007	UNCLAIMED PROPERTY TRUST FUND
43	2	021	ADMINISTRATIVE TRUST FUND
43	2	024	AGENTS COUNTY TAX TRUST FUND
43	2	038	ANTI-FRAUD TRUST FUND
43	2	078	STATE RISK MANAGEMENT TRUST FUND
43	2	123	TOBACCO SETTLEMENT CLEARING TRUST FUND
43	2	155	DEFERRED COMPENSATION TRUST FUND
43	2	261	FEDERAL GRANTS TRUST FUND
	2	275	FINANCIAL INSTITUTIONS REGULATORY TRUST FUND
43	2	307	FEDERAL USE OF STATE LANDS TRUST FUND
43	2	385	PRISON INDUSTRIES TRUST FUND
43		393	INSURANCE REGULATORY TRUST FUND
43	2	487	MORTGAGE GUARANTY TRUST FUND
43	2	536	PRENEED FUNERAL CONTRACT CONSUMER PROTECTION TRUST FUND
	2	545	PUBLIC DEPOSIT SECURITY TRUST FUND
	2	573	REGULATORY TRUST FUND
43	_	582	REHABILITATION ADMINISTRATIVE EXPENSE TRUST FUND
43	_	626	SECURITIES GUARANTY TRUST FUND
43	_	719	FEDERAL LAW ENFORCEMENT TRUST FUND
43		720	TREASURY CASH DEPOSIT TRUST FUND
43		725	TREASURY ADMINISTRATIVE AND INVESTMENT TRUST FUND
43		728	TREASURY INVESTMENT TRUST FUND
43		732	TRUST FUNDS
43	2	795	WORKERS' COMPENSATION ADMINISTRATION TRUST FUND

43 2 798 WORKERS' COMPENSATION SPECIAL DISABILITY TRUST FUND

#### **OLO - 439000 DIVISION OF ACCOUNTING AND AUDITING**

L1	SF	FID	Fund Title
43	2	081	CHILD SUPPORT CLEARING TRUST FUND
43	2	101	COLLECTOR OF INTERNAL REVENUE CLEARING TRUST FUND
43	2	139	CONSOLIDATED MISCELLANEOUS DEDUCTION CLEARING TRUST FUND
43	2	188	ELECTRONIC FUNDS TRANSFER CLEARING TRUST FUND
43	2	274	FEDERAL TAX LEVY CLEARING TRUST FUND
43	2	323	FLORIDA RETIREMENT CLEARING TRUST FUND
43	2	370	HOSPITAL INSURANCE TAX CLEARING TRUST FUND
43	2	577	MISCELLANEOUS DEDUCTION RESTORATION TRUST FUND
43	2	643	SOCIAL SECURITY CLEARING TRUST FUND

#### **OLO - 480000 DEPARTMENT OF EDUCATION**

48 2 792 WORKING CAPITAL TRUST FUND

L1 \$	SF	FID	Fund Title
48 2	2	004	LOTTERY CAPITAL OUTLAY AND DEBT SERVICES TRUST FUND
48 2	2	021	ADMINISTRATIVE TRUST FUND
48 2	2	026	ANCILLARY FACILITIES CONSTRUCTION TRUST FUND
48 2	2	071	CAPITAL IMPROVEMENTS FEE TRUST FUND
48 2		098	CHILD CARE AND DEVELOPMENT BLOCK GRANT TRUST FUND
48 2		137	CONSTRUCTION TRUST FUND
48 2	2	164	EDUCATION AND GENERAL STUDENT AND OTHER FEES TRUST FUND
48 2	2	176	EDUCATIONAL CERTIFICATION AND SERVICE TRUST FUND
48 2	2	178	EDUCATIONAL ENHANCEMENT TRUST FUND
48 2		183	EDUCATIONAL MEDIA AND TECHNOLOGY TRUST FUND
48 2		222	DIVISION OF UNIVERSITIES FACILITY CONSTRUCTION ADMINISTRATIVE TRUST FUND
48 2		240	STATE STUDENT FINANCIAL ASSISTANCE TRUST FUND
48 2			FEDERAL GRANTS TRUST FUND
48 2		270	FEDERAL REHABILITATION TRUST FUND
48 2		339	GRANTS AND DONATIONS TRUST FUND
48 2		380	INSTITUTIONAL ASSESSMENT TRUST FUND
48 2		397	STUDENT LOAN OPERATING TRUST FUND
48 2		401	WELFARE TRANSITION TRUST FUND
48 2		505	NURSING STUDENT LOAN FORGIVENESS TRUST FUND
48 2		510	OPERATING TRUST FUND
48 2		516	OPERATIONS AND MAINTENANCE TRUST FUND
48 2			PHOSPHATE RESEARCH TRUST FUND
48 2		543	STATE SCHOOL TRUST FUND
48 2			PUBLIC EDUCATION CAPITAL OUTLAY AND DEBT SERVICE TRUST FUND
48 2		612	SCHOOL DISTRICT AND COMMUNITY COLLEGE DISTRICT CAPITAL OUTLAY AND DEBT SERV
48 2			STUDENT LOAN GUARANTY RESERVE TRUST FUND
48 2	_	. — .	TEACHER CERTIFICATION EXAMINATION TRUST FUND
48 2	2	730	TEXTBOOK BID TRUST FUND

#### OLO - 489000 FLORIDA SCHOOL FOR THE DEAF AND THE BLIND

L1	SF	FID	Fund Title
48	2	021	ADMINISTRATIVE TRUST FUND
48	2	261	FEDERAL GRANTS TRUST FUND
48	2	339	GRANTS AND DONATIONS TRUST FUND
48	2	555	PUBLIC FDUCATION CAPITAL OUTLAY AND DEBT SERVICE TRUST FUND

### **OLO - 550000 DEPARTMENT OF TRANSPORTATION**

L1	SF	FID	Fund Title
55	2	324	TURNPIKE RENEWAL AND REPLACEMENT TRUST FUND
55	2	326	TURNPIKE GENERAL RESERVE TRUST FUND
55	2	340	TURNPIKE BOND CONSTRUCTION TRUST FUND
55	2	540	STATE TRANSPORTATION (PRIMARY) TRUST FUND
55	2	586	RIGHT-OF-WAY ACQUISITION AND BRIDGE CONSTRUCTION TRUST FUND
55	2	731	TRANSPORTATION DISADVANTAGED TRUST FUND
55	2	734	TRANSPORTATION REVENUE BOND TRUST FUND
55	2	739	TRANSPORTATION GOVERNMENTAL BOND TRUST FUND

### **OLO - 620000 DEPARTMENT OF MILITARY AFFAIRS**

L1	SF	FID	Fund Title
62	2	069	CAMP BLANDING MANAGEMENT TRUST FUND
62	2	087	EMERGENCY RESPONSE TRUST FUND
62	2	261	FEDERAL GRANTS TRUST FUND
62	2	719	FEDERAL LAW ENFORCEMENT TRUST FUND

#### **OLO - 730000 DEPARTMENT OF REVENUE**

73 2 975 AUDIT AND WARRANT CLEARING TRUST FUND

L1	SF	FID	Fund Title
73	2	075	CHILD SUPPORT INCENTIVE TRUST FUND
73	2	081	CHILD SUPPORT CLEARING TRUST FUND
73	2	092	CERTIFICATION PROGRAM TRUST FUND
73	2	104	CHILD SUPPORT ENFORCEMENT APPLICATION AND PROGRAM REVENUE TRUST FUND
73		115	CLERK OF THE COURT CHILD SUPPORT ENFORCEMENT COLLECTION SYSTEM TRUST FUND
73	2	132	CONVENTION DEVELOPMENT TAX CLEARING TRUST FUND
73		144	COUNTY REVENUE SHARING TRUST FUND
73		166	DOCUMENTARY STAMP TAX CLEARING TRUST FUND
73		261	FEDERAL GRANTS TRUST FUND
73		290	FIREFIGHTERS SUPPLEMENTAL COMPENSATION TRUST FUND
73		319	GAS TAX COLLECTION TRUST FUND
73		448	LOCAL OPTION GAS TAX TRUST FUND
73	_	449	LOCAL ALTERNATIVE FUEL USER FEE CLEARING TRUST FUND
73		455	LOCAL GOVERNMENT HALF-CENT SALES TAX CLEARING TRUST FUND
73		459	DISCRETIONARY SALES SURTAX CLEARING TRUST FUND
73	_	460	LOCAL OPTION TOURIST DEVELOPMENT TRUST FUND
73		465	COMMUNICATIONS SERVICES TAX CLEARING TRUST FUND
73		492	MOTOR VEHICLE WARRANTY TRUST FUND
73		494	MOTOR VEHICLE RENTAL SURCHARGE CLEARING TRUST FUND
73		501	MUNICIPAL REVENUE SHARING TRUST FUND
73		508	OIL AND GAS TAX TRUST FUND
73		510	OPERATING TRUST FUND
73		544	POLLUTANT TAX CLEARING TRUST FUND
73		588	THE CLERKS OF THE COURT TRUST FUND
73		618	STATE ALTERNATIVE FUEL USER FEE CLEARING TRUST FUND
73		625	SECURITY DEPOSIT TRUST FUND
73		636	SEVERANCE TAX SOLID MINERAL TRUST FUND
73		645	SOLID WASTE MANAGEMENT CLEARING TRUST FUND
73		662	LOCAL COMMUNICATIONS SERVICES TAX CLEARING TRUST FUND
73		733	TWO PERCENT PREMIUM TAX CLEARING TRUST FUND
73	2	777	VOTED GAS TAX TRUST FUND

#### OLO - 760000 DEPARTMENT OF HIGHWAY SAFETY AND MOTOR VEHICLES

L1	SF	FID	Fund Title
76	2	009	HIGHWAY SAFETY OPERATING TRUST FUND
76	2	261	FEDERAL GRANTS TRUST FUND
76	2	319	GAS TAX COLLECTION TRUST FUND
76	2	339	GRANTS AND DONATIONS TRUST FUND
76	2	364	HIGHWAY PATROL INSURANCE TRUST FUND
76	2	434	LAW ENFORCEMENT TRUST FUND
76	2	452	LICENSE TAX COLLECTION TRUST FUND
76	2	463	MOBILE HOME AND RECREATIONAL VEHICLE PROTECTION TRUST FUND
76	2	488	MOTOR VEHICLE LICENSE CLEARING TRUST FUND
76	2	625	SECURITY DEPOSIT TRUST FUND
76	2	719	FEDERAL LAW ENFORCEMENT TRUST FUND



## JIMMY PATRONIS CHIEF FINANCIAL OFFICER STATE OF FLORIDA

Florida Department of Financial Services