

REPORT OF TRUST FUNDS

REQUIRED BY SECTION 215.3206(3), FLORIDA STATUTES

For Fiscal Year Ended June 30, 2023

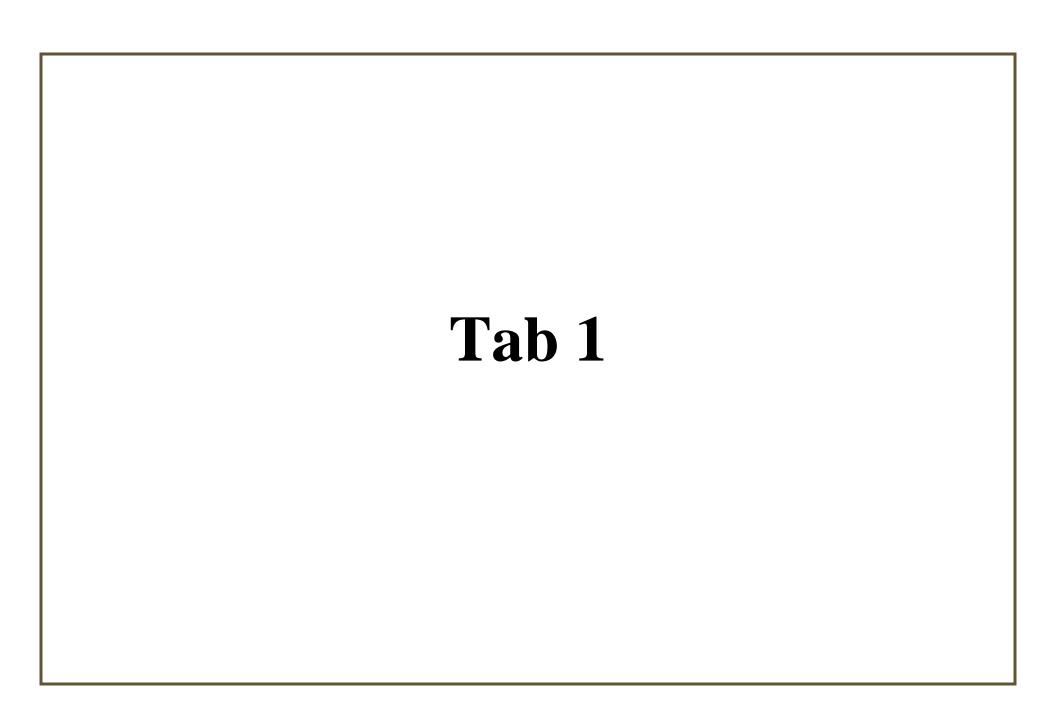
REPORT OF TRUST FUNDS

REQUIRED BY SECTION 215.3206(3), FLORIDA STATUTES

- **Tab 1:** List of trust funds that are exempt from automatic termination pursuant to the provisions of Section 19(f) (3), Article III of the State Constitution. Revenues of these trust funds are presented by revenue categories for each of the last four fiscal years ended June 30.
- **Tab 2:** List of trust funds that are scheduled to terminate during the period September 1, 2023 through August 31, 2024.

SUPPLEMENTAL INFORMATION

Tab 3: Trust funds scheduled for legislative review in accordance with Section 215.3208, Florida Statutes, during the regular session of the Legislature in year 2023



		2023	2022	2021	2020
370000 DEPARTMENT OF ENVIRO	DIMENTAL PROTECTION				
370000 - 20 - 2 - 044001 DRINKING	WATER REVOLVING LOAN TRUST FUND				
000500	INTEREST	0.00	0.00	8.63	534.56
000700	U S GRANTS	39,665,213.00	40,310,299.00	39,691,376.00	46,339,632.20
001202	PENALTIES	501.15	0.00	450.00	436.66
001500	TRANSFERS	12,629,463.00	8,712,437.00	30,522,800.00	10,982,480.00
002000	SALE OF INVESTMENTS	59,039,000.00	64,125,000.00	119,625,000.00	118,132,000.00
002300	REPAYMENT OF LOANS	48,217,088.09	53,955,046.30	85,572,600.95	43,523,749.99
Total Revenues for Fund 044001		159,551,265.24	167,102,782.30	275,412,235.58	218,978,833.41
370000 - 20 - 2 - 348014 FL FORE\	/ER NON-BOND FUNDING SOURCES				
000100	FEES	0.00	0.00	300.00	0.00
000500	INTEREST	2,238.48	803.25	3,525.67	4,882.19
001500	TRANSFERS	0.00	0.00	0.00	29,000,000.00
001800	REFUNDS	4,649,445.35	0.00	31,205.00	42,550.00
002000	SALE OF INVESTMENTS	2,754,342.11	4,853,963.69	95,803,646.82	67,403,704.89
Total Revenues for Fund 348014		7,406,025.94	4,854,766.94	95,838,677.49	96,451,137.08
370000 - 20 - 2 - 348020 FL FORE\	/ER SERIES 2009 ISSUE 3 - BUILD AMERIO	. Δ			
002000	SALE OF INVESTMENTS	0.00	0.00	470,338.59	388,828.04
Total Revenues for Fund 348020	CALL OF INVESTMENTS	0.00	0.00	470,338.59	388,828.04
Total Revenues for Fund 5-75025		0.00	0.00	470,000.00	000,020.04
370000 - 20 - 2 - 423001 LAND AC	QUISITION TRUST FUND				
000400	MISCELLANEOUS RECEIPTS	150.00	0.00	0.00	0.00
000500	INTEREST	0.00	304.56	1,273.16	849.64
001500	TRANSFERS	5,477,479.82	22,844,952.39	10,728,197.35	2,436,268.58
001520	TRANSFERS - SUBJECT TO SERVICE	0.00	0.00	0.00	2,790.60
001600	DISTRIBUTION-TRANSFERS REQUIRE	1,303,215,115.33	1,746,014,142.45	1,310,969,439.95	940,195,640.09
001800	REFUNDS	32,866.24	20,070.03	116,361.99	213,781.92
001801	REIMBURSEMENTS	0.00	0.76	7.66	792.79
001903	SALES OF GOODS/SERVICES TO STA	20,000.00	15,000.00	25,037.26	15,000.00
002801	INSURANCE RECOVERIES - OTHER	123,785.95	0.00	5,922.21	666,856.93
003700	PRIOR YEAR WARRANT CANCELLATIO	0.00	0.00	0.00	0.00
004001	TENANT BROKER COMMISSIONS	177,220.00	13,840.91	0.00	0.00
Total Revenues for Fund 423001		1,309,046,617.34	1,768,908,311.10	1,321,846,239.58	943,531,980.55
430000 - 20 - 2 - 123001 TOBACCO	O SETTLEMENT CLEARING TRUST FUND				
001200	FINES, FORFEITURES, JUDGEMENTS	384,810,815.69	411,833,159.93	410,740,562.86	342,970,785.32
001500	TRANSFERS	201,704,823.30	192,827,092.20	161,581,118.81	155,230,777.56
001800	REFUNDS	3,927,287.71	0.00	0.00	0.00
002000	SALE OF INVESTMENTS	122,821,046.82	214,318,547.32	276,650,521.03	183,342,675.72
Total Revenues for Fund 123001		713,263,973.52	818,978,799.45	848,972,202.70	681,544,238.60
		PAGE 1 OF 16	•	•	· ·

		2023	2022	2021	2020
430000 DEPARTMENT OF FINANC	CIAL SERVICES				
430000 - 20 - 2 - 125001 OPIOID SE	ETTLEMENT CLEARING TRUST FUND				
001200	FINES, FORFEITURES, JUDGEMENTS	\$205,721,242.58	\$0.00	\$0.00	\$0.00
001702	OPIOID SETTLE-NON-QUALIFYING	\$33,897,266.85	\$0.00	\$0.00	\$0.00
Total Revenues for Fund 125001		\$239,618,509.43	\$0.00	\$0.00	\$0.00
430000 - 20 - 2 - 125002 OPIOID SE	ETTLEMENT CLEARING TRUST FUND				
001701	OPIOID SETTLE-QUALIFYING	135,559,680.09	0.00	0.00	0.00
002000	SALE OF INVESTMENTS	75,438,426.72	0.00	0.00	0.00
Total Revenues for Fund 125002		210,998,106.81	0.00	0.00	0.00
430000 - 71 - 2 - 720001 TREASUR	Y CASH DEPOSIT TRUST FUND DFS				
002000	SALE OF INVESTMENTS	951,424,328.92	1,047,380,345.89	332,677,274.63	634,597,998.04
002700	SECURITY/ESCROW DEPOSITS	1,576,496,862.01	2,074,287,454.64	689,996,539.44	782,940,603.83
Total Revenues for Fund 720001		2,527,921,190.93	3,121,667,800.53	1,022,673,814.07	1,417,538,601.87
430000 - 71 - 2 - 728001 TREASUR	ER-INVESTMENT TRUST FUND DFS				
000500	INTEREST	173,211,737.81	129,592,635.20	143,323,598.36	314,445,623.98
004000	OTHER NON OPERATING RECEIPTS	23,047,780,662.69	24,539,187,815.24	19,521,966,763.73	17,737,367,963.25
Total Revenues for Fund 728001		23,220,992,400.50	24,668,780,450.44	19,665,290,362.09	18,051,813,587.23
430000 - 73 - 2 - 155001 DEFERRE	D COMPENSATION TE				
000100	FEES	1,904,972.60	1,883,695.25	1.866.120.50	1,873,551.60
000600	EMPLOYEE AND EMPLOYER CONTRIBU	120,007,147.25	119,045,967.86	114,903,130.13	114,046,876.96
001800	REFUNDS	0.00	0.00	0.00	492.13
002000	SALE OF INVESTMENTS	141,973.56	25,000.00	9,982,016.87	2,177,466.04
Total Revenues for Fund 155001		122,054,093.41	120,954,663.11	126,751,267.50	118,098,386.73
430000 - 74 - 2 - 024001 AGENTS C	COUNTY LICENSE TAX TF				
000300	TAXES	7,961,391.00	7,278,819.00	6,947,028.00	6,022,236.00
Total Revenues for Fund 024001		7,961,391.00	7,278,819.00	6,947,028.00	6,022,236.00
430000 - 74 - 2 - 385001 PRISON IN	IDUSTRIES TRUST FUND				
000400	MISCELLANEOUS RECEIPTS	547,057.52	502,687.30	381,023.09	466,011.00
002000	SALE OF INVESTMENTS	326,753.17	174,428.49	285,856.69	405,550.98
Total Revenues for Fund 385001		873,810.69	677,115.79	666,879.78	871,561.98

439000 DIVISION OF ACCOUNTING	S AND AUDITING	2023	2022	2021	2020			
40000 Biviolok of Accounting	AND ADDITING							
439000 - 74 - 2 - 081001 CHILD SUPPORT CLEARING TRUST FUND B&F								
004000	OTHER NON OPERATING RECEIPTS	10,804,702.20	11,326,096.05	12,295,315.11	13,628,660.85			
Total Revenues for Fund 081001		10,804,702.20	11,326,096.05	12,295,315.11	13,628,660.85			
439000 - 74 - 2 - 101001 COLL INT	ERNAL REV. CLEAR TF BANKG-ACCT/AUD DI	V						
000600	EMPLOYEE AND EMPLOYER CONTRIBU	449,550,054.36	400,338,419.51	410,668,841.28	429,949,184.14			
Total Revenues for Fund 101001		449,550,054.36	400,338,419.51	410,668,841.28	429,949,184.14			
439000 - 74 - 2 - 139001 CONSOLIE	OATED MISC. DEDUC.CLEAR B&F ACCTG/AU	DIV						
004000	OTHER NON OPERATING RECEIPTS	87,806,752.07	85,907,412.42	89,849,907.86	96,867,710.68			
Total Revenues for Fund 139001		87,806,752.07	85,907,412.42	89,849,907.86	96,867,710.68			
439000 - 74 - 2 - 139002 MISC. DED	OUCT OPS ALTERNATIVE RETIREMENT PLAN							
004000	OTHER NON OPERATING RECEIPTS	17,687,806.81	21,007,497.48	20,932,899.31	13,589,276.93			
Total Revenues for Fund 139002		17,687,806.81	21,007,497.48	20,932,899.31	13,589,276.93			
	NIC FUNDS TRANSFER CLEARING TF/SETTLE		444 070 040 050 00	404 700 700 700 70	04 007 470 050 50			
004000 Total Revenues for Fund 188001	OTHER NON OPERATING RECEIPTS	121,241,356,976.01 121,241,356,976.01	111,678,613,353.39 111,678,613,353.39	101,780,700,703.70 101,780,700,703.70	94,337,478,059.58 94,337,478,059.58			
Total Nevellues for Fully 100001		121,241,330,370.01	111,070,010,000.00	101,700,700,703.70	34,337,470,033.30			
439000 - 74 - 2 - 188002 FORGED V	VARRANTS/RECONCILIATION							
004000	OTHER NON OPERATING RECEIPTS	835,721.79	266,307.34	64,222.83	243,895.55			
Total Revenues for Fund 188002		835,721.79	266,307.34	64,222.83	243,895.55			
439000 - 74 - 2 - 188003 ELECTRO	NIC FUNDS TRANSFER CLEARING TF/RETURI	NS						
004000	OTHER NON OPERATING RECEIPTS	1,736,827.74	892,762.09	921,476.60	517,112.35			
Total Revenues for Fund 188003		1,736,827.74	892,762.09	921,476.60	517,112.35			
439000 - 74 - 2 - 274001 FED. TAX I	LEVY CLEARING TF B&F ACCTG/AUD DIV							
003700	PRIOR YEAR WARRANT CANCELLATIO	0.00	5,229.72	0.00	0.00			
004000	OTHER NON OPERATING RECEIPTS	1,688,576.55	1,417,295.62	1,411,212.35	2,801,471.19			
Total Revenues for Fund 274001		1,688,576.55	1,422,525.34	1,411,212.35	2,801,471.19			
439000 - 74 - 2 - 323001 FLORIDA F	RETIREMENT CLEARING TRUST FUND DFS							
000600	EMPLOYEE AND EMPLOYER CONTRIBU	1,126,462,386.31	939,395,057.81	890,923,227.41	852,205,119.94			
Total Revenues for Fund 323001		1,126,462,386.31	939,395,057.81	890,923,227.41	852,205,119.94			
439000 - 74 - 2 - 370001 HOSPITAL	INSURANCE TAX CLEARING TRUST FUND B	& F						
000600	EMPLOYEE AND EMPLOYER CONTRIBU	158,999,705.82	143,869,925.89	144,710,811.03	143,464,922.64			
Total Revenues for Fund 370001		158,999,705.82	143,869,925.89	144,710,811.03	143,464,922.64			

		2023	2022	2021	2020
439000 DIVISION OF AC	COUNTING AND AUDITING				
439000 - 74 - 2 - 643001	SOCIAL SECURITY CLEARING TRUST FUND B&F-DIV A/	Α			
000600	EMPLOYEE AND EMPLOYER CONTRIBU	645,047,822.57	575,698,670.52	578,085,852.34	585,214,612.66
001803	SOCIAL SECURITY CLEARING TF RE	0.00	612,727.09	321,037.01	0.00
Total Revenues for Fundamental	d 643001	645,047,822.57	576,311,397.61	578,406,889.35	585,214,612.66

		2023	2022	2021	2020
480000 DEPARTMENT OF EDUCA	TION				
480000 - 20 - 2 - 004001 LOTTERY	CAPITAL OUTLAY & DEBT SERVICE TF				
001500	TRANSFERS	132,354,575.51	161,849,889.14	174,536,261.06	217,217,292.31
002000	SALE OF INVESTMENTS	0.00	0.00	0.00	276,083.01
Total Revenues for Fund 004001		132,354,575.51	161,849,889.14	174,536,261.06	217,493,375.32
480000 - 20 - 2 - 071001 DIV.OF UN	IIV CAPITAL IMPROVEMENT FEE TF BOR				
000100	FEES	58,766,201.41	56,236,431.07	59,413,564.70	60,473,126.67
002000	SALE OF INVESTMENTS	52,865,351.82	42,146,090.42	47,011,549.48	65,813,291.05
Total Revenues for Fund 071001		111,631,553.23	98,382,521.49	106,425,114.18	126,286,417.72
480000 - 20 - 2 - 178001 EDUCATIO	ONAL ENHANCEMENT TRUST FUND DOE & B	OR			
001200	FINES, FORFEITURES, JUDGEMENTS	0.00	0.00	21,121.38	69,513.53
001204	RESTITUTION	582.68	429.95	697.03	0.00
001500	TRANSFERS	2,383,929,552.78	2,393,964,542.05	2,257,433,658.41	1,863,146,632.33
001510	TRANSFER OF FEDERAL FUNDS	0.00	0.00	109,320.37	449,166.43
001632	TRANSFER FROM SLOT MACHINE REV	241,619,935.06	241,035,489.12	168,162,099.46	157,070,862.15
001800	REFUNDS	10,786,835.00	2,365,894.72	2,854,091.58	4,110,561.47
002000	SALE OF INVESTMENTS	2,650,854,111.52	2,262,946,960.69	2,166,000,958.11	2,084,024,632.11
003700	PRIOR YEAR WARRANT CANCELLATIO	829,327.81	1,974,187.87	1,485,269.01	424,290.50
003800	12 MONTH OLD WARRANTS (12 MO V	0.00	206,827.25	64,541.75	171,064.63
Total Revenues for Fund 178001		5,288,020,344.85	4,902,494,331.65	4,596,131,757.10	4,109,466,723.15
480000 - 20 - 2 - 543001 STATE SC	HOOL TRUST FUND DOE				
000100	FEES	600.00	1,500.00	1,200.00	1,200.00
000115	ROYALTIES	674,039.78	598,391.30	521,292.96	585,455.00
001200	FINES, FORFEITURES, JUDGEMENTS	1,072,080.37	523,671.50	921,014.16	924,970.70
002000	SALE OF INVESTMENTS	296,006,210.60	35,880,538.11	274,131,801.30	174,500,000.00
002100	LAND SALES OR LEASES	0.00	0.00	14,765,000.00	0.00
002300	REPAYMENT OF LOANS	0.00	2,571,706.00	0.00	0.00
003600	UNCLAIMED PROPERTY RECEIPTS	425,066,762.63	263,682,785.72	328,586,673.98	144,005,189.80
003700	PRIOR YEAR WARRANT CANCELLATIO	5,247.50	0.00	0.00	0.00
Total Revenues for Fund 543001		722,824,940.88	303,258,592.63	618,926,982.40	320,016,815.50

		2023	2022	2021	2020
480000 DEPARTMENT OF EDUCA	TION				
480000 - 20 - 2 - 555001 PUB EDU	C CAPITAL OUTLAY & DEBT SERVICE TF DOE				
000300	TAXES	830,449,836.16	707,637,538.02	640,970,474.05	638,212,734.37
000505	INTEREST SUBSIDY (BAB)	0.00	0.00	0.00	2,428,552.08
001600	DISTRIBUTION-TRANSFERS REQUIRE	197,709,311.03	164,772,213.90	138,921,758.48	143,930,655.52
001607	COMMUNICATIONS SERVICES TAX TR	346,934,724.11	334,046,395.66	329,740,152.59	333,577,673.80
001800	REFUNDS	0.00	0.00	5,385,159.68	0.00
002000	SALE OF INVESTMENTS	1,806,846,337.30	1,954,374,797.68	1,971,578,416.15	2,029,113,864.02
Total Revenues for Fund 555001		3,181,940,208.60	3,160,830,945.26	3,086,595,960.95	3,147,263,479.79
480000 - 20 - 2 - 612001 SCH/DIST	& COM COLL DIST CAP OUTLAY &DEPT SER 1	ΓF			
001500	TRANSFERS	125,052,573.00	124,838,457.38	126,908,604.00	126,685,822.00
002000	SALE OF INVESTMENTS	235,200,186.26	18,283,219.00	122,627,444.65	130,509,954.08
Total Revenues for Fund 612001		360,252,759.26	143,121,676.38	249,536,048.65	257,195,776.08

		2023	2022	2021	2020
489000 FLORIDA SCHOO	DL FOR THE DEAF AND THE BLIND				
489000 - 20 - 2 - 555002 F	PUB ED CAP OUTLAY & DEBT SV FSDB				
001500	TRANSFERS	5,000,000.00	2,748,336.00	6,627,387.36	2,107,057.32
001800	REFUNDS	0.00	0.00	0.00	0.00
003700	PRIOR YEAR WARRANT CANCELLATIO	0.00	0.00	0.00	3,547.00
Total Revenues for Fund	555002	5,000,000.00	2,748,336.00	6,627,387.36	2,110,604.32

		2023	2022	2021	2020				
550000 DEPARTMENT OF TRANSI	PORTATION								
550000 - 10 - 2 - 540001 STATE TRANSPORTATION TF DOT									
000100	FEES	47,689,571.22	36,771,755.49	30,937,924.52	27,327,954.10				
000107	OUTDOOR ADVERTISING FEES	1,376,297.96	1,375,012.30	1,396,253.50	1,424,079.70				
000115	ROYALTIES	15,839.37	19,196.72	9,141.81	15,440.11				
000200	LICENSES	15,201,208.00	14,175,136.86	13,425,508.44	12,861,480.75				
000500	INTEREST	3,374,887.99	1,611,579.08	1,252,616.86	7,123,040.67				
000700	U S GRANTS	2,318,741,192.86	1,868,142,643.44	2,035,668,523.85	2,080,145,974.88				
001101	DONATIONS/CONTRIBUTIONS GIVEN	38,739,409.62	250,706,475.52	18,136,981.39	14,612,971.85				
001200	FINES, FORFEITURES, JUDGEMENTS	462,249.73	222,432.66	211,391.21	188,401.56				
001204	RESTITUTION	3,645,646.77	1,354,620.14	1,287,420.96	886,928.00				
001500	TRANSFERS	5,935,674,997.04	6,527,477,905.89	4,645,766,683.32	4,733,291,310.42				
001510	TRANSFER OF FEDERAL FUNDS	77,569,898.55	112,507,584.59	120,400,201.59	95,437,066.42				
001520	TRANSFERS - SUBJECT TO SERVICE	9,201,981.54	10,148,647.70	10,230,357.40	8,400,724.07				
001800	REFUNDS	3,006,578.06	2,144,817.74	3,165,073.38	6,450,664.83				
001801	REIMBURSEMENTS	1,284,055,423.21	666,220,260.51	596,538,526.63	591,159,131.50				
001903	SALES OF GOODS/SERVICES TO STA	168.00	2,464.40	983.20	3,229.00				
001904	SALE OF GOODS OUTSIDE STATE GO	15,111,514.18	17,090,768.67	12,352,412.55	15,373,249.73				
001905	SALE OF SERVICES OUTSIDE STATE	3,913,487.04	10,021,041.85	5,482,827.68	15,889,149.31				
002000	SALE OF INVESTMENTS	4,770,000,000.00	6,076,000,000.00	4,480,000,000.00	4,728,000,000.00				
002100	LAND SALES OR LEASES	17,041,981.77	17,104,727.20	23,736,565.29	30,632,857.26				
002200	SALE OF BONDS/REVENUE CERTIFIC	0.00	0.00	152,000,000.00	150,000,000.00				
002300	REPAYMENT OF LOANS	3,517,651.00	3,590,741.04	4,937,694.08	5,027,052.60				
002500	COLLECTIONS OF FEDERAL AND/OR	1,277,904.03	1,365,242.59	1,323,834.83	1,170,754.46				
002700	SECURITY/ESCROW DEPOSITS	2,785,367.51	3,579,747.26	1,729,549.17	2,618,462.15				
002801	INSURANCE RECOVERIES - OTHER	483,346.58	27,389.26	171,881.52	410,251.14				
002900	SALE OF SURPLUS PROPERTY	75,000.00	0.00	0.00	1,000.00				
003600	UNCLAIMED PROPERTY RECEIPTS	10,724.99	4,470.18	71,271.32	25,166.62				
003700	PRIOR YEAR WARRANT CANCELLATIO	66,665.63	421,190.74	1,060,026.33	199,161.00				
003800	12 MONTH OLD WARRANTS (12 MO V	0.00	434,002.17	10,376.95	202,993.03				
004001	TENANT BROKER COMMISSIONS	0.00	0.00	0.00	334,079.39				
Total Revenues for Fund 540001		14,553,038,992.65	15,622,519,854.00	12,161,304,027.78	12,529,212,574.55				
550000 - 20 - 2 - 586001 RIGHT-OF	-WAY ACQUISITION/BRIDGE CONSTRUCTION	N TF							
001500	TRANSFERS	325,235,691.00	435,973,681.00	328,946,186.00	318,000,000.00				
001800	REFUNDS	0.00	29.30	134,270.81	1,684.33				
002000	SALE OF INVESTMENTS	316,353,000.00	273,760,000.00	367,309,000.00	257,333,626.71				
003700	PRIOR YEAR WARRANT CANCELLATIO	0.00	56,225.00	147,610.00	828.13				
Total Revenues for Fund 586001		641,588,691.00	709,789,935.30	696,537,066.81	575,336,139.17				

		2023	2022	2021	2020
550000 DEPARTMENT OF TRANSP	ORTATION				
FF0000 20 2 F0C040 DOW ACOL	HEITION & PRIDGE CONSTRUCTION 2040R				
	JISITION & BRIDGE CONSTRUCTION 2019B	0.00	0.00	0.00	100 001 645 50
	SALE OF INVESTMENTS	0.00	0.00	0.00	198,091,645.58
Total Revenues for Fund 586018	SALE OF BONDS/REVENUE CERTIFIC	0.00 0.00	0.00 0.00	0.00 0.00	198,000,000.00
Total Revenues for Fund 500016		0.00	0.00	0.00	396,091,645.58
550000 - 20 - 2 - 586019 ROW ACQL	JISITION & BRIDGE CONSTRUCTION 2020A				
002000	SALE OF INVESTMENTS	0.00	0.08	54,886,022.73	0.00
002200	SALE OF BONDS/REVENUE CERTIFIC	0.00	0.00	200,000,000.00	0.00
Total Revenues for Fund 586019		0.00	0.08	254,886,022.73	0.00
550000 50 2 224004 TUDNDIVE	RENEWAL & REPLACEMENT TRUST FUND DO	-			
	TRANSFERS	90,331,020.00	105,770,040.00	101,593,008.00	131,895,000.00
001800	REFUNDS	0.00	0.00	15,661.32	0.00
002000	SALE OF INVESTMENTS	93,923,000.00	100,481,000.00	142,231,000.00	118,568,000.00
Total Revenues for Fund 324001	SALE OF INVESTMENTS	1,094,748,180.00	206,251,040.00	243,839,669.32	250,463,000.00
Total Nevenues for Fund 324001		1,004,740,100.00	200,231,040.00	240,000,000.02	250,405,000.00
550000 - 50 - 2 - 326001 TURNPIKE	GENERAL RESERVE TRUST FUND DOT				
000100	FEES	516,087.64	521,243.06	1,184,151.54	101,903.10
000120	TOLLS AND ADMISSIONS	97,916.76	171,596.69	760.32	4,900.14
000500	INTEREST	50,020.35	27,641.22	15,293.28	11.91
001101	DONATIONS/CONTRIBUTIONS GIVEN	1,580,144.94	238,354.87	149,413.74	2,717.92
001200	FINES, FORFEITURES, JUDGEMENTS	4,103,059.98	680,332.49	420,102.26	550,677.27
001500	TRANSFERS	142,994,094.65	408,795,274.05	269,400,660.65	166,376,047.58
001800	REFUNDS	670,202.89	17,900.00	154,505.11	712,114.11
001801	REIMBURSEMENTS	632,426.50	556,233.57	1,918,691.24	3,179,915.44
001904	SALE OF GOODS OUTSIDE STATE GO	7,065.94	22,823.00	0.00	500.21
	SALE OF INVESTMENTS	970,705,000.00	785,395,000.00	1,109,620,000.00	987,006,000.00
002100	LAND SALES OR LEASES	233,675.75	363,673.05	1,322,382.23	5,619,716.87
002102	CONCESSIONS	7,612,008.64	7,294,946.38	7,980,921.77	6,944,172.39
002700	SECURITY/ESCROW DEPOSITS	0.00	0.00	0.00	9,936.90
	INSURANCE RECOVERIES - OTHER	911.06	0.00	0.00	600.00
003000	RECEIPTS FROM SBA-EXCLUDING	772,777,845.35	751,476,550.56	623,379,337.72	629,262,759.39
003600	UNCLAIMED PROPERTY RECEIPTS	0.00	0.00	9,453.87	0.00
Total Revenues for Fund 326001		1,901,980,460.45	1,955,561,568.94	2,015,555,673.73	1,799,771,973.23
550000 - 50 - 2 - 340022 TURNPIKE	BOND CONSTRUCTION TF 2018A				
	SALE OF INVESTMENTS	0.00	0.00	0.00	48,890,656.66
Total Revenues for Fund 340022	········	0.00	0.00	0.00	48,890,656.66

		2023	2022	2021	2020
550000 DEPARTMENT OF TRANSI	PORTATION				
550000 - 50 - 2 - 340023 TURNPIKE	BOND CONSTRUCTION TF 2019B				
002000	SALE OF INVESTMENTS	0.00	0.00	69,182,313.41	117,485,390.92
002200	SALE OF BONDS/REVENUE CERTIFIC	0.00	0.00	0.00	184,449,072.43
Total Revenues for Fund 340023		0.00	0.00	69,182,313.41	301,934,463.35
550000 - 50 - 2 - 340024 TURNPIKE	BOND CONSTRUCTION TF 2020B				
002000	SALE OF INVESTMENTS	0.00	0.00	200,218,347.24	0.00
002200	SALE OF BONDS/REVENUE CERTIFIC	0.00	0.00	200,000,000.00	0.00
Total Revenues for Fund 340024		0.00	0.00	400,218,347.24	0.00
550000 - 50 - 2 - 340025 TURNPIKE	BOND CONSTRUCTION TF 2021B				
002000	SALE OF INVESTMENTS	0.00	250,166,146.86	0.00	0.00
002200	SALE OF BONDS/REVENUE CERTIFIC	0.00	250,000,000.00	0.00	0.00
Total Revenues for Fund 340025		0.00	500,166,146.86	0.00	0.00
550000 - 50 - 2 - 340026 TURNPIKE	BOND CONSTRUCTION TF 2021C				
002000	SALE OF INVESTMENTS	97,103,024.30	151,549,913.89	0.00	0.00
002200	SALE OF BONDS/REVENUE CERTIFIC	0.00	300,000,000.00	0.00	0.00
Total Revenues for Fund 340026		97,103,024.30	451,549,913.89	0.00	0.00
550000 - 50 - 2 - 340027 TURNPIKE	BOND CONSTRUCTION TF 2022B				
002000	SALE OF INVESTMENTS	30,040,952.31	7,079,213.30	0.00	0.00
002200	SALE OF BONDS/REVENUE CERTIFIC	0.00	155,000,000.00	0.00	0.00
Total Revenues for Fund 340027		30,040,952.31	162,079,213.30	0.00	0.00
550000 - 50 - 2 - 340028 TURNPIKE	BOND CONSTRUCTION TF 2022C				
002000	SALE OF INVESTMENTS	15,850,118.04	0.00	0.00	0.00
002200	SALE OF BONDS/REVENUE CERTIFIC	200,000,000.00	0.00	0.00	0.00
Total Revenues for Fund 340028		215,850,118.04	0.00	0.00	0.00

		2023	2022	2021	2020
720000 DEPARTMENT OF MANAG	EMENT SERVICES				
720000 - 20 - 2 - 532002 POLICE AI	ND FIREFIGHTERS PREMIUM TAX TF DMS				
001620	DISTRIBUTIONS - SUBJECT TO SER	291,900,000.00	221,500,000.00	206,032,814.42	201,354,698.89
001800	REFUNDS	432,493.40	454,758.41	0.00	0.00
002000	SALE OF INVESTMENTS	20,813,580.37	195,326,000.00	203,396,000.00	202,125,000.00
Total Revenues for Fund 532002		313,146,073.77	417,280,758.41	409,428,814.42	403,479,698.89
720000 - 60 - 2 - 313001 FLORIDA I	FACILITIES POOL CLEARING TRUST FUND DN	IS			
002101	RENT	0.00	4,691.13	0.00	0.00
002103	RENT FROM STATE AGENCIES	99,467,481.30	99,334,559.63	99,936,377.85	97,629,100.73
Total Revenues for Fund 313001		99,467,481.30	99,339,250.76	99,936,377.85	97,629,100.73
720000 - 73 - 2 - 309001 FLORIDA I	RETIREMENT SYSTEM TRUST FUND DMS				
000600	EMPLOYEE AND EMPLOYER CONTRIBU	2,439,193.01	2,200,323.21	1,629,584.86	1,528,205.68
001500	TRANSFERS	96,855,661.74	85,960,211.89	73,497,314.72	73,669,176.37
001800	REFUNDS	816,322.15	753,302.97	513,906.50	217,058.82
002000	SALE OF INVESTMENTS	12,295,104,812.65	11,921,964,221.65	11,419,813,000.00	10,836,080,000.00
003700	PRIOR YEAR WARRANT CANCELLATIO	643,042.23	353,516.35	369,845.15	332,407.96
003800	12 MONTH OLD WARRANTS (12 MO V	2,689,641.24	2,327,054.92	2,105,996.16	2,033,031.05
Total Revenues for Fund 309001		12,398,548,673.02	12,013,558,630.99	11,497,929,647.39	10,913,859,879.88
720000 - 73 - 2 - 345001 FL RETIRE	EMENT SYS PRESERVATION OF BENEFITS T	:			
000600	EMPLOYEE AND EMPLOYER CONTRIBU	3,366,810.28	4,078,290.10	3,349,765.61	2,934,532.65
Total Revenues for Fund 345001		3,366,810.28	4,078,290.10	3,349,765.61	2,934,532.65
720000 - 73 - 2 - 515002 SENIOR M	ANAGEMENT SERVICE OPTIONAL ANNTY PR	G DMS			
000600	EMPLOYEE AND EMPLOYER CONTRIBU	252,233.92	270,373.97	255,216.67	285,676.36
001500	TRANSFERS	10,000.00	0.00	0.00	0.00
002000	SALE OF INVESTMENTS	0.00	0.00	35,000.00	0.00
Total Revenues for Fund 515002		262,233.92	270,373.97	290,216.67	285,676.36
720000 - 73 - 2 - 517001 OPTIONAL	RETIREMENT PROGRAM TRUST FUND DMS				
000600	EMPLOYEE AND EMPLOYER CONTRIBU	322,275,078.44	307,546,141.58	290,606,641.14	287,458,929.54
001800	REFUNDS	0.00	0.00	58.70	5,000.00
002000	SALE OF INVESTMENTS	144,646,060.00	45,798,000.00	278,161,000.00	264,975,000.00
Total Revenues for Fund 517001		466,921,138.44	353,344,141.58	568,767,699.84	552,438,929.54

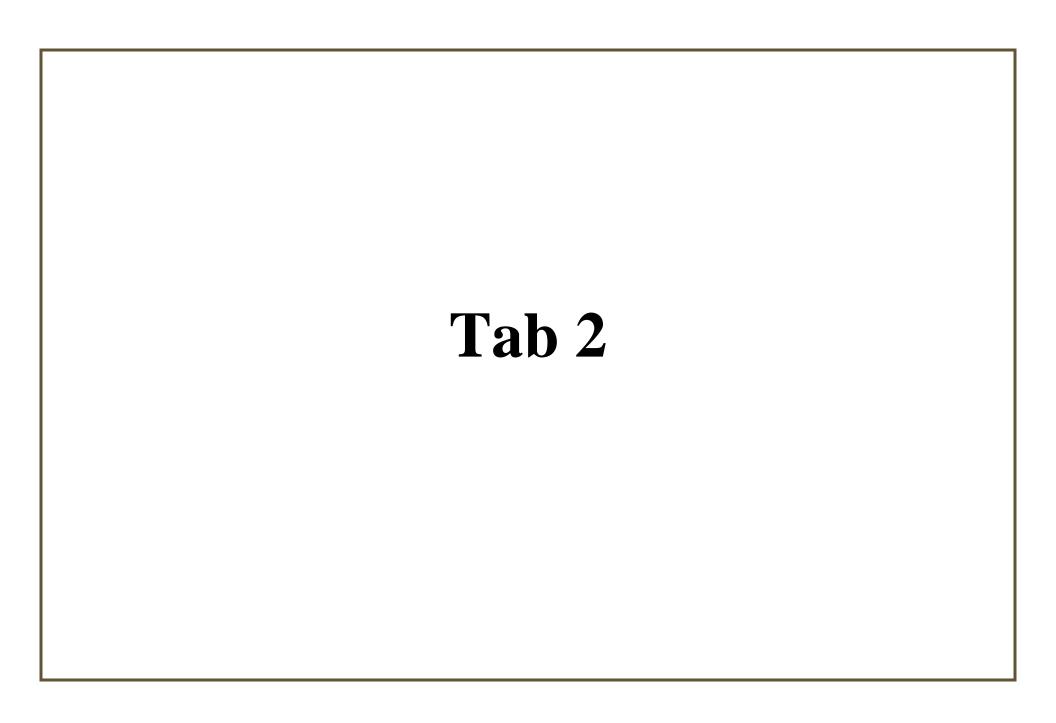
		2023	2022	2021	2020
720000 DEPARTMENT OF MANAG	EMENT SERVICES				
720000 - 73 - 2 - 583001 RETIREE I	HEALTH INSURANCE SUBSIDY TRUST FUND DI	IS			
000600	EMPLOYEE AND EMPLOYER CONTRIBU	197,630.98	223,000.26	129,446.61	91,322.24
001800	REFUNDS	0.00	29,855.35	23,583.99	51.75
002000	SALE OF INVESTMENTS	535,688,000.00	525,877,000.00	514,371,000.00	504,400,000.00
003700	PRIOR YEAR WARRANT CANCELLATIO	0.00	3,001.70	10,653.25	7,615.96
Total Revenues for Fund 583001		535,885,630.98	526,132,857.31	514,534,683.85	504,498,989.95
720000 - 73 - 2 - 667002 STATE EN	IPLOYEES LIFE INSURANCE TRUST FUND DMS				
000600	EMPLOYEE AND EMPLOYER CONTRIBU	36,672,813.91	38,047,886.10	36,637,984.12	34,919,278.11
002000	SALE OF INVESTMENTS	34,915,000.00	33,446,520.00	35,100,000.00	35,420,000.00
003700	PRIOR YEAR WARRANT CANCELLATIO	552.76	353.77	761.32	567.85
Total Revenues for Fund 667002		71,588,366.67	71,494,759.87	71,738,745.44	70,339,845.96
720000 - 73 - 2 - 668003 STATE EN	IPLOYEES HEALTH INSURANCE TRUST FUND D	DMS			
000600	EMPLOYEE AND EMPLOYER CONTRIBU	2,442,546,776.93	2,557,781,527.89	2,569,466,341.92	2,511,383,308.80
001200	FINES, FORFEITURES, JUDGEMENTS	1,853,729.45	1,262,400.85	0.00	0.00
001202	PENALTIES	8,463,541.08	10,491,877.12	4,659,444.66	19,731,063.69
001500	TRANSFERS	225,000,000.00	23,630,000.00	20,620,000.00	21,670,000.00
001800	REFUNDS	14,564,700.49	17,152,614.50	27,881,712.25	18,354,155.39
001801	REIMBURSEMENTS	168,340,735.34	213,919,987.81	174,343,263.26	207,053,244.14
002000	SALE OF INVESTMENTS	2,076,518,000.00	2,136,039,200.00	1,894,430,000.00	1,409,530,000.00
003700	PRIOR YEAR WARRANT CANCELLATIO	35,997.94	37,240.99	73,908.71	18,950.69
Total Revenues for Fund 668003		4,937,323,481.23	4,960,314,849.16	4,691,474,670.80	4,187,740,722.71
720000 - 73 - 2 - 671002 STATE EN	IPLOYEES DISABILITY INSURANCE TF DMS				
000600	EMPLOYEE AND EMPLOYER CONTRIBU	699,979.70	565,486.79	564,852.96	562,353.06
002000	SALE OF INVESTMENTS	233,000.00	10,000.00	0.00	0.00
Total Revenues for Fund 671002		932,979.70	575,486.79	564,852.96	562,353.06
720000 - 73 - 2 - 705001 FRS CONT	RIBUTIONS CLEARING TF				
000600	EMPLOYEE AND EMPLOYER CONTRIBU	7,110,576,535.44	6,234,864,174.10	5,633,573,980.26	5,127,372,005.49
002000	SALE OF INVESTMENTS	0.00	0.00	0.00	11,500,000.00
Total Revenues for Fund 705001		7,110,576,535.44	6,234,864,174.10	5,633,573,980.26	5,138,872,005.49

		2023	2022	2021	2020
730000 DEPARTMENT OF REVEN	UE				
730000 - 20 - 2 - 166001 DOCUMEI	NTARY STAMP TAX CLEARING TRUST FUND				
000314	DOCUMENTARY STAMP TAX	3,864,772,481.25	5,359,020,712.79	4,082,822,037.93	2,874,887,657.95
001800	REFUNDS	17,716.77	345,785.62	1,039,687.57	85,958.31
004000	OTHER NON OPERATING RECEIPTS	60,653,946.40	97,841,586.30	42,177,287.03	37,723,699.11
Total Revenues for Fund 166001		3,925,444,144.42	5,457,208,084.71	4,126,039,012.53	2,912,697,315.37
730000 - 20 - 2 - 319001 FUEL TAX	COLLECTION TRUST FUND				
000300	TAXES	0.00	2,322,623,954.94	2,180,257,438.99	2,206,169,534.48
000318	AVIATION FUEL TAX	0.00	21,173,060.80	12,970,245.71	17,217,118.29
000331	STATE COMP. ENHANCED TRANSPORT	0.00	846,866,210.06	697,807,473.57	627,218,361.57
001500	TRANSFERS	0.00	1,314,499.86	100,360.06	98,765.46
001800	REFUNDS	0.00	17,088.10	54,184.62	29,720.89
003700	PRIOR YEAR WARRANT CANCELLATIO	0.00	0.00	0.00	0.00
Total Revenues for Fund 319001		0.00	3,191,994,813.76	2,891,189,702.95	2,850,733,500.69
730000 - 20 - 2 - 492002 MOTOR V	EHICLE WARRANTY TRUST FUND DOR				
000100	FEES	2,256,868.06	2,499,535.98	2,997,437.65	2,383,891.40
001500	TRANSFERS	110.00	62.00	118.00	328.00
001800	REFUNDS	4,842.00	22,455.75	14,157.14	32,620.00
Total Revenues for Fund 492002		2,261,820.06	2,522,053.73	3,011,712.79	2,416,839.40
730000 - 20 - 2 - 494001 MOTOR V	EHICLE RENTAL SURCHARGE CLEARING T	F DOR			
000110	RENTAL CAR SURCHARGE	149,338,518.25	149,380,273.79	115,068,559.92	162,138,591.37
001800	REFUNDS	14,638,814.27	13,944,805.37	3,473,821.21	16,247,070.85
Total Revenues for Fund 494001	NEI GINDG	163,977,332.52	163,325,079.16	118,542,381.13	178,385,662.22
730000 - 20 - 2 - 508001 OIL AND (GAS TAX TRUST FUND DOR				
000300	TAXES	2,584,191.96	4,025,614.68	1,213,063.34	1,770,300.44
001800	REFUNDS	0.00	38,963.36	0.00	0.00
Total Revenues for Fund 508001	KEI GNDG	2,584,191.96	4,064,578.04	1,213,063.34	1,770,300.44
730000 - 20 - 2 - 544001 POLLUTA	NT TAX CLEARING TRUST FUND DOR				
000300	TAXES	290,146,651.95	287,158,865.65	257,055,097.00	266,077,253.67
001800	REFUNDS	704,679.68	15,106.48	2,807.92	167,940.37
Total Revenues for Fund 544001	KEI GINDG	290,851,331.63	287,173,972.13	257,057,904.92	266,245,194.04
730000 - 20 - 2 - 636001 SEVFRAN	ICE TAX SOLID MINERAL TRUST FUND DOR	!			
000100	FEES	2,094,485.37	421,705.87	1,911,974.50	1,962,442.17
000300	TAXES	25,442,934.71	22,333,841.32	28,283,275.58	27,108,341.73
001800	REFUNDS	0.00	727.46	87.41	0.00
Total Revenues for Fund 636001		27,537,420.08	22,756,274.65	30,195,337.49	29,070,783.90
Total Revenues for Luna 030001		PAGE 13 OF 16	22,100,217.00	50, 155,557.45	23,010,103.30
	'	7.0L 10 01 10			

		2023	2022	2021	2020		
730000 DEPARTMENT OF REVENUE							
730000 - 20 - 2 - 645002 SOLID WA	STE MANAGEMENT CLEARING TRUST FUND	DOR					
000100	FEES	35,496,961.39	32,384,097.38	32,039,547.45	30,990,754.64		
000300	TAXES	6,071,699.21	5,587,860.62	3,979,765.77	5,745,559.00		
001800	REFUNDS	294,506.76	424,601.61	6,857.35	129,489.46		
005000	SUSPENSE	22,309,045.48	19,024,702.28	18,825,708.20	5,926,708.04		
Total Revenues for Fund 645002	33. 2.132	64,172,212.84	57,421,261.89	54,851,878.77	42,792,511.14		
730000 20 2 733001 DEDT OF	REVENUE PREMIUM TAX CLEARING TF						
000316	INSURANCE PREMIUM TAX	1,384,341,261.43	1,160,732,836.42	1,103,304,286.89	893,724,243.78		
001800	REFUNDS	301,876.69	3,691,715.97	3,342,309.16	1,791,306.77		
	REFUNDS	•	· ·				
Total Revenues for Fund 733001		1,384,643,138.12	1,164,424,552.39	1,106,646,596.05	895,515,550.55		
730000 - 71 - 2 - 625002 SECURITY	DEPOSITS TRUST FUNDADMIN DIV-HSMV/DC)R					
001800	REFUNDS	660.00	0.00	0.00	0.00		
002700	SECURITY/ESCROW DEPOSITS	43,414.93	69,852.41	41,174.43	133,944.96		
Total Revenues for Fund 625002		44,074.93	69,852.41	41,174.43	133,944.96		
730000 - 74 - 2 - 081002 CHILD SUI	PPORT CLEARING TRUST FUND DOR						
001500	TRANSFERS	1,241,987.00	1,241,987.00	770,169.00	2,241,987.00		
001800	REFUNDS	4,484.18	0.00	900.00	1,140.00		
005900	CLIENT DEPOSITS	149,755,904.93	204,617,139.61	311,653,996.20	313,928,507.56		
Total Revenues for Fund 081002	CLIENT BET GOTTO	151,002,376.11	205,859,126.61	312,425,065.20	316,171,634.56		
700000 74 0 444004 DEVENUE	OLIA PINIO TRUIT FUND FOR COUNTIES						
	SHARING TRUST FUND FOR COUNTIES	EE 000 000 00	50,000,000,00	40,000,000,00	F0 000 000 00		
001500	TRANSFERS	55,000,000.00	50,000,000.00	40,000,000.00	50,000,000.00		
001600	DISTRIBUTION-TRANSFERS REQUIRE	747,703,888.56	714,254,669.76	551,304,721.49	487,488,999.35		
001612	CIGARETTE TAX	5,760,593.21	6,117,273.52	6,406,872.39	6,382,014.96		
Total Revenues for Fund 144001		808,464,481.77	770,371,943.28	597,711,593.88	543,871,014.31		
730000 - 74 - 2 - 448001 LOCAL OF	PTION FUEL TAX TF-COLL & ENFORCEMENT D	OOR					
001500	TRANSFERS	5,616,611.64	1,809,256.97	2,895,487.71	1,826,843.30		
004000	OTHER NON OPERATING RECEIPTS	992,147,281.24	953,003,922.24	882,095,857.81	891,138,713.45		
Total Revenues for Fund 448001		997,763,892.88	954,813,179.21	884,991,345.52	892,965,556.75		
730000 - 74 - 2 - 455001 LOCAL GO	OV HALF-CENT SALES TAX CLEAR TF DOR						
001512	TR FROM SALES TAX/LOCAL 1/2 CE	2,973,292,196.07	2,796,194,710.70	2,264,777,755.22	2,032,711,836.54		
001607	COMMUNICATIONS SERVICES TAX TR	42.598.148.23	47,076,524.71	50,836,414.61	56,251,376.64		
Total Revenues for Fund 455001	COMMUNICATIONS SERVICES TAX IX	3,015,890,344.30	2,843,271,235.41	2,315,614,169.83	2,088,963,213.18		
Total Nevellues for Fully 455001		3,013,030,344.30	2,0 4 3,2 <i>1</i> 1,233.41	2,313,014,103.03	2,000,303,213.10		

		2023	2022	2021	2020
730000 DEPARTMENT OF REVEN	UE .				
730000 - 74 - 2 - 459002 DISCRETION	ONARY SALES SURTAX CLEARING TF DOR				
001607	COMMUNICATIONS SERVICES TAX TR	72,614,435.74	69,054,786.95	71,254,312.69	72,420,236.05
001636	CHARTER CO TRANSPORTATION SURT	569,782,843.94	0.00	0.00	0.00
001800	REFUNDS	144,910,841.60	10,475,005.00	0.00	0.00
004000	OTHER NON OPERATING RECEIPTS	5,507,612,666.99	5,192,144,988.38	4,382,641,193.09	3,879,241,794.97
Total Revenues for Fund 459002		6,294,920,788.27	5,271,674,780.33	4,453,895,505.78	3,951,662,031.02
730000 - 74 - 2 - 460001 LOCAL OF	PTION TOURIST DEVELOPMENT TF DOR				
001500	TRANSFERS	20,172.03	34,642.29	71,022.27	68,378.62
001800	REFUNDS	329,000.00	2,124,000.00	0.00	0.00
004000	OTHER NON OPERATING RECEIPTS	14,684,200.00	35,959,300.00	36,830,500.00	28,715,750.00
Total Revenues for Fund 460001		15,033,372.03	38,117,942.29	36,901,522.27	28,784,128.62
730000 - 74 - 2 - 465001 COMMUNI	CATIONS SERVICES TAX CL TRUST FUND				
000307	COMMUNICATIONS SERVICES TAX	1,065,632,495.92	1,012,699,074.43	1,012,700,421.17	1,036,257,776.21
001800	REFUNDS	1,276.06	40,364.49	45,943.25	48.20
003700	PRIOR YEAR WARRANT CANCELLATIO	87,904.29	1,232.95	0.00	0.00
Total Revenues for Fund 465001		1,065,721,676.27	1,012,740,671.87	1,012,746,364.42	1,036,257,824.41
730000 - 74 - 2 - 501001 REVENUE	SHARING FOR MUNICIPALITIES TF DOR				
001500	TRANSFERS	45,000,000.00	45,000,000.00	35,000,000.00	45,000,000.00
001600	DISTRIBUTION-TRANSFERS REQUIRE	594,867,510.76	569,181,867.90	454,323,560.38	413,955,699.41
003700	PRIOR YEAR WARRANT CANCELLATIO	103,241.17	41,687.68	16,744.97	10,386.76
Total Revenues for Fund 501001		639,970,751.93	614,223,555.58	489,340,305.35	458,966,086.17
730000 - 74 - 2 - 662001 LOCAL CC	DMM SVCS TAX CL TF				
001607	COMMUNICATIONS SERVICES TAX TR	603,750,000.00	571,000,000.00	559,550,000.00	568,700,000.00
Total Revenues for Fund 662001		603,750,000.00	571,000,000.00	559,550,000.00	568,700,000.00
730000 - 74 - 2 - 777001 NINTH-CE	NT FUEL TAX TRUST FUND DOR				
004000	OTHER NON OPERATING RECEIPTS	103,442,857.42	97,421,161.14	90,121,312.80	89,997,413.71
Total Revenues for Fund 777001		103,442,857.42	97,421,161.14	90,121,312.80	89,997,413.71

		2023	2022	2021	2020
760000 DEPARTMENT OF HIGHW	AY SAFETY AND MOTOR VEHICLES				
760000 - 20 - 2 - 452001 LICENSE	TAX COLLECTION TF HSMV				
000200	LICENSES	18,500,000.00	19,103,197.00	18,001,000.00	17,310,000.00
Total Revenues for Fund 452001		18,500,000.00	19,103,197.00	18,001,000.00	17,310,000.00
760000 - 20 - 2 - 488001 MOTOR V	EHICLE LICENSE CLEARING TF-ADMIN SER	HSMV			
000100	FEES	259,482.91	308,325.00	630,350.00	0.00
000200	LICENSES	1,869,190,546.94	1,865,320,205.60	1,813,643,391.75	1,625,323,576.74
001202	PENALTIES	12,668,797.35	14,065,481.78	14,378,576.45	12,202,298.52
001500	TRANSFERS	29,842.60	28,020.00	33,720.00	31,420.30
001800	REFUNDS	516,256.42	493,851.03	501,334.21	356,787.32
001903	SALES OF GOODS/SERVICES TO STA	37,288.80	29,684.25	44,788.70	29,920.40
003700	PRIOR YEAR WARRANT CANCELLATIO	0.00	0.00	0.00	60.00
Total Revenues for Fund 488001		1,882,702,215.02	1,880,245,567.66	1,829,232,161.11	1,637,944,063.28
760000 - 74 - 2 - 625002 SECURITY	Y DEPOSITS TRUST FUNDADMIN DIV-HSMV/D	OOR			
002700	SECURITY/ESCROW DEPOSITS	4,127,273.97	2,802,896.00	3,637,127.00	4,092,215.24
Total Revenues for Fund 625002		4,127,273.97	2,802,896.00	3,637,127.00	4,092,215.24
TOTAL		227,998,864,619.40	222,233,017,580.80	196,660,602,877.58	182,780,821,581.60



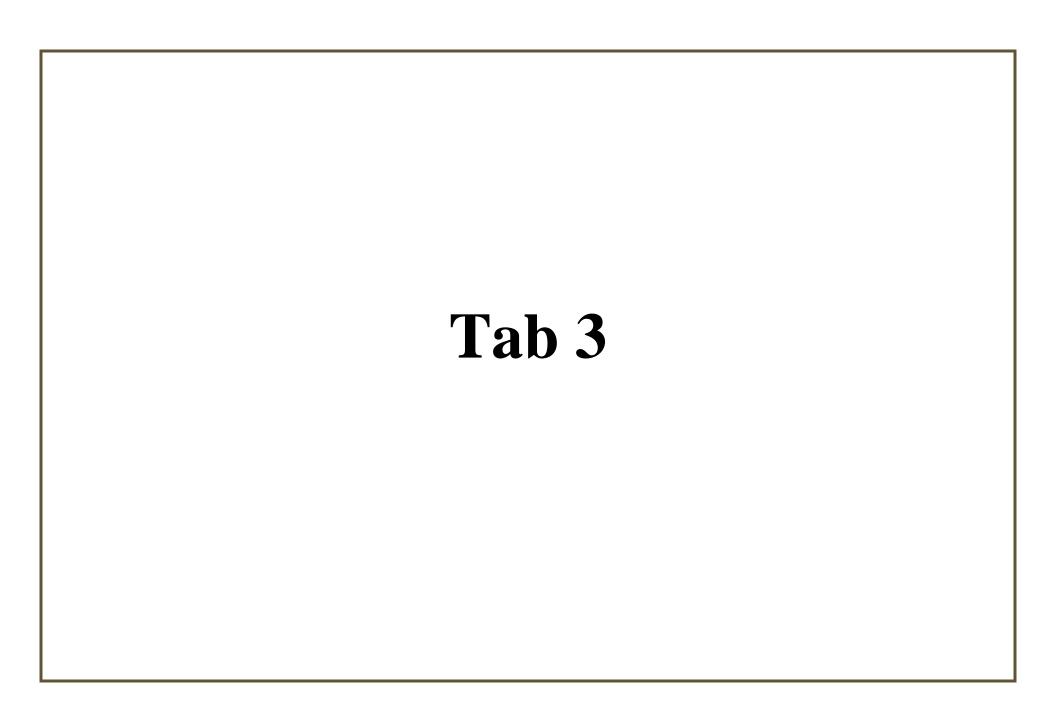
Trust Funds Scheduled To Terminate

During the period of September 1, 2023 through August 31, 2024

OLO - 700000 DEPARTMENT OF CORRECTIONS

L1 SF FID Fund Title

70 2 523 STATE-OPERATED INSTITUTIONS INMATE WELFARE TRUST FUND



OLO - 110000 LEGISLATURE

L1	SF	FID	Fund Title
11	2	203	EXECUTIVE BRANCH LOBBY REGISTRATION TRUST FUND
11	2	339	GRANTS AND DONATIONS TRUST FUND
11	2	442	LEGISLATIVE LOBBYIST REGISTRATION TRUST FUND

OLO - 500000 DEPARTMENT OF VETERANS' AFFAIRS

L1	SF	FID	Fund Title
50	2	261	FEDERAL GRANTS TRUST FUND
50	2	339	GRANTS AND DONATIONS TRUST FUND
50	2	516	OPERATIONS AND MAINTENANCE TRUST FUND

OLO - 600000 DEPARTMENT OF CHILDREN AND FAMILIES

L1	SF	FID	Fund Title
60	2	021	ADMINISTRATIVE TRUST FUND
60	2	027	ALCOHOL, DRUG ABUSE AND MENTAL HEALTH TRUST FUND
60	2	083	CHILD WELFARE TRAINING TRUST FUND
60	2	122	TOBACCO SETTLEMENT TRUST FUND
60	2	157	DOMESTIC VIOLENCE TRUST FUND
60	2	261	FEDERAL GRANTS TRUST FUND
60	2	339	GRANTS AND DONATIONS TRUST FUND
60	2	401	WELFARE TRANSITION TRUST FUND
60	2	516	OPERATIONS AND MAINTENANCE TRUST FUND
60	2	639	SOCIAL SERVICES BLOCK GRANT TRUST FUND

OLO - 640000 DEPARTMENT OF HEALTH

L1	SF	FID	Fund Title
64	2	021	ADMINISTRATIVE TRUST FUND
64	2	089	RAPE CRISIS PROGRAM TRUST FUND
64	2	122	TOBACCO SETTLEMENT TRUST FUND
64	2	141	COUNTY HEALTH DEPARTMENT TRUST FUND
64	2	168	DONATIONS TRUST FUND
64	2	192	EMERGENCY MEDICAL SERVICES TRUST FUND
64	2	197	EPILEPSY SERVICES TRUST FUND
64	2	245	BIOMEDICAL RESEARCH TRUST FUND
64	2	261	FEDERAL GRANTS TRUST FUND
64	2	339	GRANTS AND DONATIONS TRUST FUND
64	2	352	MEDICAL QUALITY ASSURANCE TRUST FUND
64	2	390	BRAIN AND SPINAL CORD INJURY REHABILITATION TRUST FUND
64	2	475	MATERNAL AND CHILD HEALTH BLOCK GRANT TRUST FUND
64	2	531	PLANNING AND EVALUATION TRUST FUND
64	2	539	PREVENTIVE HEALTH SERVICES BLOCK GRANT TRUST FUND
64	2	569	RADIATION PROTECTION TRUST FUND
64	2	639	SOCIAL SERVICES BLOCK GRANT TRUST FUND
64	2	738	U.S. TRUST FUND

OLO - 650000 DEPARTMENT OF ELDER AFFAIRS

L1	SF	FID	Fund Title
65	2	021	ADMINISTRATIVE TRUST FUND
65	2	261	FEDERAL GRANTS TRUST FUND
65	2	339	GRANTS AND DONATIONS TRUST FUND
65	2	516	OPERATIONS AND MAINTENANCE TRUST FUND

OLO - 670000 AGENCY FOR PERSONS WITH DISABILITIES

L1	SF	FID	Fund little
67	2	021	ADMINISTRATIVE TRUST FUND
67	2	261	FEDERAL GRANTS TRUST FUND
67	2	516	OPERATIONS AND MAINTENANCE TRUST FUND
67	2	639	SOCIAL SERVICES BLOCK GRANT TRUST FUND

OLO - 680000 AGENCY FOR HEALTH CARE ADMINISTRATION

L1 SF FID Fund Title

68	2	003	HEALTH CARE TRUST FUND
68	2	021	ADMINISTRATIVE TRUST FUND
68	2	122	TOBACCO SETTLEMENT TRUST FUND
68	2	126	QUALITY OF LONG-TERM CARE FACILITY IMPROVEMENT TRUST FUND
68	2	339	GRANTS AND DONATIONS TRUST FUND
68	2	474	MEDICAL CARE TRUST FUND
68	2	565	PUBLIC MEDICAL ASSISTANCE TRUST FUND
68	2	579	REFUGEE ASSISTANCE TRUST FUND

OLO - 700000 DEPARTMENT OF CORRECTIONS

L1 SF FID Fund Title

70 2 523 STATE-OPERATED INSTITUTIONS INMATE WELFARE TRUST FUND



JIMMY PATRONIS CHIEF FINANCIAL OFFICER STATE OF FLORIDA

Florida Department of Financial Services