

REPORT OF TRUST FUNDS

REQUIRED BY SECTION 215.3206(3), FLORIDA STATUTES

For Fiscal Year Ended June 30, 2020

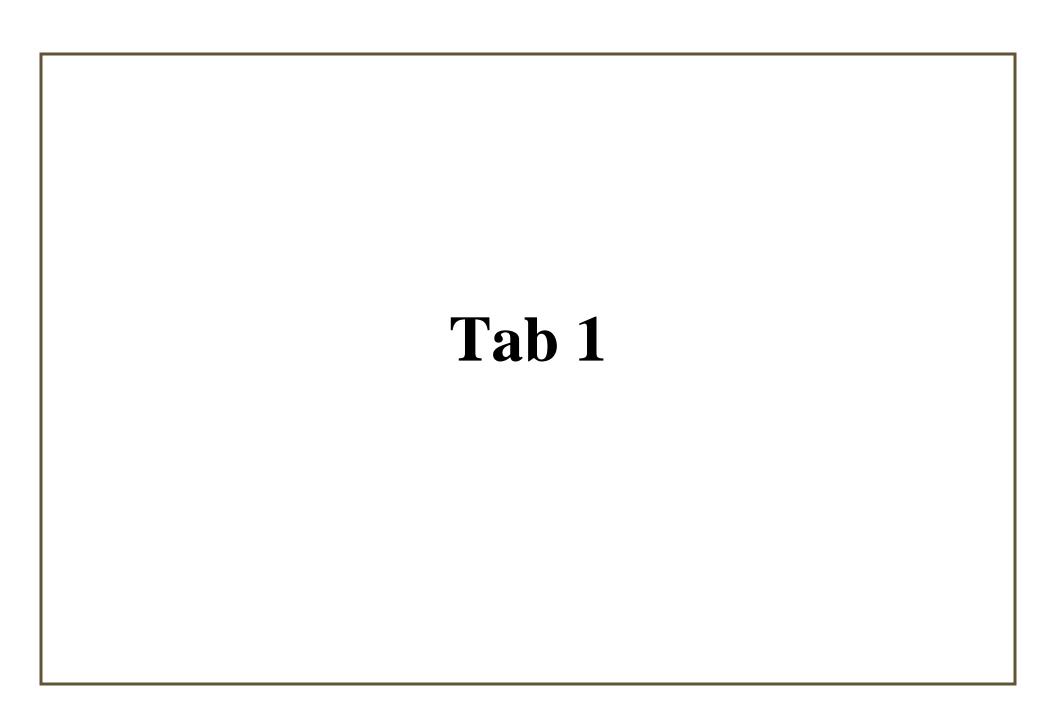
REPORT OF TRUST FUNDS

REQUIRED BY SECTION 215.3206(3), FLORIDA STATUTES

- **Tab 1:** List of trust funds that are exempt from automatic termination pursuant to the provisions of Section 19(f) (3), Article III of the State Constitution. Revenues of these trust funds are presented by revenue categories for each of the last four fiscal years ended June 30.
- **Tab 2:** List of trust funds that are scheduled to terminate during the period September 1, 2020 through August 31, 2021.

SUPPLEMENTAL INFORMATION

Tab 3: Trust funds scheduled for legislative review in accordance with Section 215.3208, Florida Statutes, during the regular session of the Legislature in year 2021



| | 2020 | 2019 | 2018 | 2017 |
|------------------------------------------------------|-----------------------|----------------|----------------|----------------|
| 370000 DEPARTMENT OF ENVIRONMENTAL PROTECTION | ON | | | |
| 370000 - 20 - 2 - 044001 DRINKING WATER REVOLVING | LOAN TRUST FUND | | | |
| 000500 INTEREST | 534.56 | .00 | .00 | .00 |
| 000700 U S GRANTS | 46,339,632.20 | 31,550,390.00 | 26,735,310.00 | 29,686,836.84 |
| 001202 PENALTIES | 436.66 | .00 | .00 | .00 |
| 001500 TRANSFERS | 10,982,480.00 | 6,400,000.00 | 6,028,600.00 | 6,038,200.00 |
| 001800 REFUNDS | .00 | .00 | .00 | .00 |
| 002000 SALE OF INVESTMENTS | 118,132,000.00 | 120,208,000.00 | 45,961,000.00 | 41,760,000.00 |
| 002300 REPAYMENT OF LOANS | 43,523,749.99 | 37,984,321.19 | 36,371,219.43 | 90,131,316.08 |
| Total Revenues for Fund 044001 | 218,978,833.41 | 196,142,711.19 | 115,096,129.43 | 167,616,352.92 |
| | | | | |
| 370000 - 20 - 2 - 348014 FL FOREVER NON-BOND FUNDI | NG SOURCES | | | |
| 000500 INTEREST | 4,882.19 | 3,047.83 | 2,712.85 | 1,613.27 |
| 001500 TRANSFERS | 29,000,000.00 | 85,000,000.00 | .00 | 56,770,979.00 |
| 001800 REFUNDS | 42,550.00 | .00 | 3,669,584.15 | 2,805.00 |
| 001801 REIMBURSEMENTS | .00 | .00 | 269,928.29 | 382,021.69 |
| 002000 SALE OF INVESTMENTS | 67,403,704.89 | 34,640,378.79 | 57,083,310.49 | 26,028,693.38 |
| 002100 LAND SALES OR LEASES | .00 | .00 | 15,000.00 | 5,509,250.00 |
| Total Revenues for Fund 348014 | 96,451,137.08 | 119,643,426.62 | 61,040,535.78 | 88,695,362.34 |
| 370000 - 20 - 2 - 348020 FL FOREVER SERIES 2009 ISSU | E 3 - RIIII D AMEDICA | | | |
| 001800 REFUNDS | .00 | 2,500.00 | .00 | .00 |
| 002000 SALE OF INVESTMENTS | 388,828.04 | 74,488.23 | 4,410,985.93 | 10,887,304.85 |
| Total Revenues for Fund 348020 | , | • | , , | <i>, ,</i> |
| TOTAL REVENUES FOR FUNG 348020 | 388,828.04 | 76,988.23 | 4,410,985.93 | 10,887,304.85 |

| | | 2020 | 2019 | 2018 | 2017 |
|-----------|---------------------------------------------|----------------|----------------|----------------|----------------|
| 370000 - | 20 - 2 - 423001 LAND ACQUISITION TRUST FUND | | | | |
| 000400 | MISCELLANEOUS RECEIPTS | .00 | 50.00 | .00 | .00 |
| 000500 | INTEREST | 849.64 | 125.66 | .00 | .00 |
| 001500 | TRANSFERS | 2,436,268.58 | 6,005,309.54 | 6,042,410.79 | 3,478,956.56 |
| 001520 | TRANSFERS - SUBJECT TO SERVICE | 2,790.60 | 7,720.35 | .00 | .00 |
| 001600 | DISTRIBUTION-TRANSFERS REQUIRE | 940,195,640.09 | 865,464,506.60 | 825,128,127.78 | 790,234,492.91 |
| 001800 | REFUNDS | 213,781.92 | 12,258.20 | 13,278.28 | 11,325.93 |
| 001801 | REIMBURSEMENTS | 792.79 | 40.38 | 34.91 | 633.80 |
| 001903 | SALES OF GOODS/SERVICES TO STA | 15,000.00 | 10,000.00 | 20,000.00 | 20,000.00 |
| 002801 | INSURANCE RECOVERIES - OTHER | 666,856.93 | 29,281.96 | .00 | .00 |
| 002900 | SALE OF SURPLUS PROPERTY | .00 | 6.56 | 12.87 | 457.72 |
| 003700 | PRIOR YEAR WARRANT CANCELLATIO | .00 | .00 | 3,309.53 | .00 |
| Total Rev | venues for Fund 423001 | 943,531,980.55 | 871,529,299.25 | 831,207,174.16 | 793,745,866.92 |

| | | 2020 | 2019 | 2018 | 2017 |
|-----------|---------------------------------------------|-------------------|-------------------|-------------------|-------------------|
| 430000 D | EPARTMENT OF FINANCIAL SERVICES | | | | |
| 430000 - | 20 - 2 - 123001 TOBACCO SETTLEMENT CLEARIN | NG TRUST FUND | | | |
| 001200 | FINES, FORFEITURES, JUDGEMENTS | 342,970,785.32 | 375,765,812.19 | 344,921,817.06 | 367,462,651.62 |
| 001500 | TRANSFERS | 155,230,777.56 | 188,136,332.00 | 182,351,974.19 | 162,341,807.68 |
| 002000 | SALE OF INVESTMENTS | 183,342,675.72 | 344,074,199.53 | 358,208,002.00 | 367,714,699.00 |
| Total Rev | venues for Fund 123001 | 681,544,238.60 | 907,976,343.72 | 885,481,793.25 | 897,519,158.30 |
| 430000 - | 71 - 2 - 720001 TREASURY CASH DEPOSIT TRUS | T FUND DFS | | | |
| 001800 | REFUNDS | .00 | .00 | .00 | .00 |
| 002000 | SALE OF INVESTMENTS | 634,597,998.04 | 277,739,117.72 | 321,540,229.15 | 723,269,068.11 |
| 002700 | SECURITY/ESCROW DEPOSITS | 782,940,603.83 | 293,508,895.93 | 378,904,732.79 | 543,389,769.88 |
| 003700 | PRIOR YEAR WARRANT CANCELLATIO | .00 | .00 | .00 | .80 |
| Total Rev | venues for Fund 720001 | 1,417,538,601.87 | 571,248,013.65 | 700,444,961.94 | 1,266,658,838.79 |
| 430000 - | 71 - 2 - 728001 TREASURER-INVESTMENT TRUST | FUND DES | | | |
| 000500 | INTEREST | 314,445,623.98 | 181,616,994.57 | 134,840,381.31 | 124,908,509.34 |
| 001500 | TRANSFERS | .00 | .00 | .00 | 1,815.00 |
| 004000 | OTHER NON OPERATING RECEIPTS | 17,737,367,963.25 | 18,664,730,380.72 | 17,216,693,069.84 | 17,139,450,244.45 |
| | venues for Fund 728001 | 18,051,813,587.23 | 18,846,347,375.29 | 17,351,533,451.15 | 17,264,360,568.79 |
| 430000 - | 73 - 2 - 155001 DEFERRED COMPENSATION TF | | | | |
| 000100 | FEES | 1,873,551.60 | 1,847,818.40 | 1,808,898.40 | 1,723,119.51 |
| 000100 | EMPLOYEE AND EMPLOYER CONTRIBU | 114,046,876.96 | 111,765,209.75 | 107,625,546.59 | 102,432,185.17 |
| 001800 | REFUNDS | 492.13 | 2,758.73 | 5,920.53 | 4,542.90 |
| 002000 | SALE OF INVESTMENTS | 2,177,466.04 | 40,592,244.05 | 21,978,465.37 | 29,583,931.14 |
| 003700 | PRIOR YEAR WARRANT CANCELLATIO | .00 | .00 | .00 | 1.190.38 |
| | venues for Fund 155001 | 118,098,386.73 | 154,208,030.93 | 131,418,830.89 | 133,744,969.10 |
| | | _ | | | |
| | 74 - 2 - 024001 AGENTS COUNTY LICENSE TAX T | | | | |
| 000300 | TAXES | 6,022,236.00 | 5,667,636.00 | 5,469,195.00 | 5,323,989.00 |
| Total Rev | venues for Fund 024001 | 6,022,236.00 | 5,667,636.00 | 5,469,195.00 | 5,323,989.00 |
| 430000 - | 74 - 2 - 385001 PRISON INDUSTRIES TRUST FUN | D | | | |
| 000400 | MISCELLANEOUS RECEIPTS | 466,011.00 | 596,227.07 | 545,925.41 | 782,100.44 |
| 002000 | SALE OF INVESTMENTS | 405,550.98 | 491,032.71 | 833,964.04 | 1,250,000.24 |
| Total Rev | venues for Fund 385001 | 871,561.98 | 1,087,259.78 | 1,379,889.45 | 2,032,100.68 |
| | | PAGE 3 OF 18 | | | |

| | 2020 | 2019 | 2018 | 2017 |
|-------------------------------------------------------|-----------------------|-------------------|-------------------|-------------------|
| 439000 DIVISION OF ACCOUNTING AND AUDITING | | | | |
| 439000 - 74 - 2 - 081001 CHILD SUPPORT CLEARING TRU | IST FUND B&F | | | |
| 003700 PRIOR YEAR WARRANT CANCELLATIO | .00 | .00 | 69.72 | .00 |
| 004000 OTHER NON OPERATING RECEIPTS | 13,628,660.85 | 13,938,475.68 | 14,727,177.88 | 15,587,572.26 |
| Total Revenues for Fund 081001 | 13,628,660.85 | 13,938,475.68 | 14,727,247.60 | 15,587,572.26 |
| 439000 - 74 - 2 - 101001 COLL. INTERNAL REV. CLEAR TI | BANKG-ACCT/AUD DIV | | | |
| 000600 EMPLOYEE AND EMPLOYER CONTRIBU | 429,949,184.14 | 427,787,605.01 | 477,292,041.99 | 491,760,613.42 |
| Total Revenues for Fund 101001 | 429,949,184.14 | 427,787,605.01 | 477,292,041.99 | 491,760,613.42 |
| 439000 - 74 - 2 - 139001 CONSOLIDATED MISC. DEDUC.C | LEAR B&F ACCTG/AUD DI | v | | |
| 004000 OTHER NON OPERATING RECEIPTS | 96,867,710.68 | 95,790,948.72 | 96,183,284.96 | 99,288,708.37 |
| Total Revenues for Fund 139001 | 96,867,710.68 | 95,790,948.72 | 96,183,284.96 | 99,288,708.37 |
| 439000 - 74 - 2 - 139002 MISC. DEDUCT OPS ALTERNATIV | /E RETIREMENT PLAN | | | |
| 004000 OTHER NON OPERATING RECEIPTS | 13,589,276.93 | 13,138,112.62 | 13,397,689.34 | 12,666,433.04 |
| Total Revenues for Fund 139002 | 13,589,276.93 | 13,138,112.62 | 13,397,689.34 | 12,666,433.04 |
| 439000 - 74 - 2 - 188001 ELECTRONIC FUNDS TRANSFER | CLEARING TF/SETTLEME | NT | | |
| 004000 OTHER NON OPERATING RECEIPTS | 94,337,478,059.58 | 88,117,699,879.62 | 84,737,617,892.30 | 80,661,997,084.75 |
| Total Revenues for Fund 188001 | 94,337,478,059.58 | 88,117,699,879.62 | 84,737,617,892.30 | 80,661,997,084.75 |
| 439000 - 74 - 2 - 188002 FORGED WARRANTS/RECONCIL | IATION | | | |
| 004000 OTHER NON OPERATING RECEIPTS | 243,895.55 | 99,560.70 | 389,442.36 | 86,610.27 |
| Total Revenues for Fund 188002 | 243,895.55 | 99,560.70 | 389,442.36 | 86,610.27 |
| 439000 - 74 - 2 - 188003 ELECTRONIC FUNDS TRANSFER | CLEARING TF/RETURNS | | | |
| 004000 OTHER NON OPERATING RECEIPTS | 517,112.35 | 379,468.19 | 466,655.89 | 1,291,590.66 |
| Total Revenues for Fund 188003 | 517,112.35 | 379,468.19 | 466,655.89 | 1,291,590.66 |
| 439000 - 74 - 2 - 274001 FED. TAX LEVY CLEARING TF B8 | F ACCTG/AUD DIV | | | |
| 003700 PRIOR YEAR WARRANT CANCELLATIO | .00 | 365.51 | 737.92 | 1,541.14 |
| 004000 OTHER NON OPERATING RECEIPTS | 2,801,471.19 | 3,247,498.35 | 3,048,649.63 | 2,968,870.38 |
| Total Revenues for Fund 274001 | 2,801,471.19 | 3,247,863.86 | 3,049,387.55 | 2,970,411.52 |

| | 2020 | 2019 | 2018 | 2017 |
|-------------------------------------------------------|----------------------|----------------|----------------|----------------|
| 439000 - 74 - 2 - 323001 FLORIDA RETIREMENT CLEARING | TRUST FUND DFS | | | |
| 000600 EMPLOYEE AND EMPLOYER CONTRIBU | 852,205,119.94 | 809,906,064.55 | 767,541,505.51 | 705,498,200.52 |
| Total Revenues for Fund 323001 | 852,205,119.94 | 809,906,064.55 | 767,541,505.51 | 705,498,200.52 |
| 439000 - 74 - 2 - 370001 HOSPITAL INSURANCE TAX CLEAR | ING TRUST FUND B & F | | | |
| 000600 EMPLOYEE AND EMPLOYER CONTRIBU | 143,464,922.64 | 140,565,115.84 | 139,605,359.65 | 134,447,393.00 |
| 001800 REFUNDS | .00 | .00 | 74.59 | 580.96 |
| Total Revenues for Fund 370001 | 143,464,922.64 | 140,565,115.84 | 139,605,434.24 | 134,447,973.96 |
| 439000 - 74 - 2 - 643001 SOCIAL SECURITY CLEARING TRU | ST FUND B&F-DIV A/A | | | |
| 000600 EMPLOYEE AND EMPLOYER CONTRIBU | 585,214,612.66 | 573,316,482.10 | 570,202,583.63 | 548,144,914.30 |
| Total Revenues for Fund 643001 | 585,214,612.66 | 573,316,482.10 | 570,202,583.63 | 548,144,914.30 |

| 400000 D | SERARITAGE ERUCATION | 2020 | 2019 | 2018 | 2017 |
|-----------|-----------------------------------------------|--------------------|------------------|------------------|------------------|
| 480000 D | EPARTMENT OF EDUCATION | | | | |
| 480000 - | 20 - 2 - 004001 LOTTERY CAPITAL OUTLAY & DEE | BT SERVICE TF | | | |
| 001500 | TRANSFERS | 217,217,292.31 | 232,514,425.42 | 305,522,458.03 | 305,226,773.38 |
| 002000 | SALE OF INVESTMENTS | 276,083.01 | 863,162.37 | 5,730,126.16 | 6,957,437.06 |
| Total Rev | venues for Fund 004001 | 217,493,375.32 | 233,377,587.79 | 311,252,584.19 | 312,184,210.44 |
| 480000 - | 20 - 2 - 071001 DIV.OF UNIV CAPITAL IMPROVEMI | ENT FEE TF BOR | | | |
| 000100 | FEES | 60,473,126.67 | 58,546,818.96 | 58,323,678.62 | 54,847,473.08 |
| 001800 | REFUNDS | .00 | .00 | .00 | .00 |
| 002000 | SALE OF INVESTMENTS | 65,813,291.05 | 64,242,548.50 | 52,951,623.23 | 44,027,622.87 |
| Total Rev | venues for Fund 071001 | 126,286,417.72 | 122,789,367.46 | 111,275,301.85 | 98,875,095.95 |
| 480000 - | 20 - 2 - 178001 EDUCATIONAL ENHANCEMENT TR | UST FUND DOE & BOR | | | |
| 001200 | FINES, FORFEITURES, JUDGEMENTS | 69,513.53 | 111,234.85 | 98,503.02 | 95,431.71 |
| 001204 | RESTITUTION | .00 | 115.07 | 2,346.98 | 6,049.35 |
| 001500 | TRANSFERS | 1,863,146,632.33 | 1,921,053,889.99 | 1,762,651,813.93 | 1,744,180,437.73 |
| 001510 | TRANSFER OF FEDERAL FUNDS | 449,166.43 | .00 | .00 | .00 |
| 001632 | TRANSFER FROM SLOT MACHINE REV | 157,070,862.15 | 202,600,000.00 | 194,000,000.00 | 192,316,309.46 |
| 001800 | REFUNDS | 4,110,561.47 | 1,684,297.67 | 796,911.92 | 818,319.64 |
| 002000 | SALE OF INVESTMENTS | 2,084,024,632.11 | 2,172,721,522.31 | 1,980,441,454.50 | 1,721,337,440.97 |
| 003700 | PRIOR YEAR WARRANT CANCELLATIO | 424,290.50 | 139,801.25 | 147,058.25 | 170,780.07 |
| 003800 | 12 MONTH OLD WARRANTS (12 MO V | 171,064.63 | 467,885.00 | 485,999.83 | .00 |
| Total Rev | venues for Fund 178001 | 4,109,466,723.15 | 4,298,778,746.14 | 3,938,624,088.43 | 3,658,924,768.93 |
| 480000 - | 20 - 2 - 543001 STATE SCHOOL TRUST FUND DOE | <u> </u> | | | |
| 000100 | FEES | 1,200.00 | .00 | .00 | 900.00 |
| 000115 | ROYALTIES | 585,455.00 | 546,782.99 | 490,174.67 | 505,042.57 |
| 001200 | FINES, FORFEITURES, JUDGEMENTS | 924,970.70 | 998,855.44 | 1,101,877.90 | 1,196,322.41 |
| 002000 | SALE OF INVESTMENTS | 174,500,000.00 | 119,000,065.00 | 134,731,086.00 | 236,641,309.74 |
| 003600 | UNCLAIMED PROPERTY RECEIPTS | 144,005,189.80 | 218,812,908.04 | 178,490,661.82 | 159,943,894.80 |
| Total Rev | venues for Fund 543001 | 320,016,815.50 | 339,358,611.47 | 314,813,800.39 | 398,287,469.52 |

| | | 2020 | 2019 | 2018 | 2017 |
|-----------|----------------------------------------------|---------------------|------------------|------------------|------------------|
| 480000 - | 20 - 2 - 555001 PUB EDUC CAPITAL OUTLAY & D | EBT SERVICE TF DOE | | | |
| 000300 | TAXES | 638,212,734.37 | 642,121,312.24 | 640,665,681.70 | 610,239,844.11 |
| 000500 | INTEREST | .00 | .00 | .00 | 13.48 |
| 000505 | INTEREST SUBSIDY (BAB) | 2,428,552.08 | 11,605,599.80 | 11,690,472.24 | 11,708,981.78 |
| 001500 | TRANSFERS | .00 | .00 | .00 | 313,182.21 |
| 001600 | DISTRIBUTION-TRANSFERS REQUIRE | 143,930,655.52 | 154,135,240.82 | 148,912,906.45 | 147,058,618.74 |
| 001607 | COMMUNICATIONS SERVICES TAX TR | 333,577,673.80 | 352,763,338.86 | 364,146,313.37 | 354,415,954.78 |
| 001800 | REFUNDS | .00 | .00 | 2,261,662.60 | .00 |
| 002000 | SALE OF INVESTMENTS | 2,029,113,864.02 | 2,227,518,381.07 | 2,329,780,386.73 | 2,163,968,437.79 |
| 002200 | SALE OF BONDS/REVENUE CERTIFIC | .00 | 125,046,471.00 | .00 | 150,000,000.00 |
| Total Rev | venues for Fund 555001 | 3,147,263,479.79 | 3,513,190,343.79 | 3,497,457,423.09 | 3,437,705,032.89 |
| 480000 - | 20 - 2 - 612001 SCH/DIST & COM COLL DIST CAF | OUTLAY &DEPT SER TF | | | |
| 001500 | TRANSFERS | 126,685,822.00 | 125,369,670.00 | 126,342,607.00 | 114,217,505.00 |
| 002000 | SALE OF INVESTMENTS | 130,509,954.08 | 126,228,945.21 | 127,655,631.62 | 125,137,153.55 |
| Total Rev | venues for Fund 612001 | 257,195,776.08 | 251,598,615.21 | 253,998,238.62 | 239,354,658.55 |

| | 2020 | 2019 | 2018 | 2017 |
|-----------------------------------------------------------|--------------|--------------|--------------|--------------|
| 489000 FLORIDA SCHOOL FOR THE DEAF AND THE BLIND | | | | |
| 489000 - 20 - 2 - 555002 PUB ED CAP OUTLAY & DEBT SV FSDI | В | | | |
| 001500 TRANSFERS | 2,107,057.32 | 5,352,940.31 | 8,518,777.44 | 3,034,573.33 |
| 001800 REFUNDS | .00 | .00 | .00 | .00 |
| 003700 PRIOR YEAR WARRANT CANCELLATIO | 3,547.00 | .00 | .00 | .00 |
| Total Revenues for Fund 555002 | 2,110,604.32 | 5,352,940.31 | 8,518,777.44 | 3,034,573.33 |

| 550000 D | EPARTMENT OF TRANSPORTATION | 2020 | 2019 | 2018 | 2017 |
|-----------|---------------------------------------------|-------------------|-------------------|-------------------|-------------------|
| 550000 - | 10 - 2 - 540001 STATE TRANSPORTATION TF DOT | | | | |
| 000100 | FEES | 27,327,954.10 | 16,757,806.44 | 33,453,870.27 | 34,688,657.82 |
| 000107 | OUTDOOR ADVERTISING FEES | 1,424,079.70 | 1,440,516.57 | 1,522,967.15 | 1,490,613.50 |
| 000115 | ROYALTIES | 15,440.11 | 21,008.34 | 55,190.49 | 15,278.17 |
| 000200 | LICENSES | 12,861,480.75 | 13,006,139.99 | 12,199,984.74 | 11,803,398.86 |
| 000500 | INTEREST | 7,123,040.67 | 965,425.76 | 770,386.91 | 2,890,210.40 |
| 000700 | U S GRANTS | 2,080,145,974.88 | 2,330,559,438.35 | 2,506,251,300.00 | 2,216,451,105.44 |
| 000750 | FEDERAL ARRA GRANTS | .00 | .00 | 154,893.30 | .00 |
| 001101 | DONATIONS/CONTRIBUTIONS GIVEN | 14,612,971.85 | 24,094,088.04 | 19,555,429.05 | 77,353,786.75 |
| 001200 | FINES, FORFEITURES, JUDGEMENTS | 188,401.56 | 368,530.10 | 361,904.56 | 143,329.80 |
| 001204 | RESTITUTION | 886,928.00 | 679,863.73 | 855,986.83 | 2,307,305.21 |
| 001500 | TRANSFERS | 4,733,291,310.42 | 4,123,245,575.33 | 3,954,394,430.05 | 3,849,120,280.66 |
| 001510 | TRANSFER OF FEDERAL FUNDS | 95,437,066.42 | 67,632,461.15 | 4,222,212.11 | 260,820.86 |
| 001520 | TRANSFERS - SUBJECT TO SERVICE | 8,400,724.07 | 9,720,458.90 | 8,828,454.18 | 8,491,822.53 |
| 001800 | REFUNDS | 6,450,664.83 | 6,219,528.48 | 10,055,528.71 | 2,212,247.07 |
| 001801 | REIMBURSEMENTS | 591,159,131.50 | 956,837,024.11 | 932,624,091.71 | 1,007,562,657.21 |
| 001903 | SALES OF GOODS/SERVICES TO STA | 3,229.00 | 119,595.40 | 14,492,487.67 | 8,247,860.17 |
| 001904 | SALE OF GOODS OUTSIDE STATE GO | 15,373,249.73 | 12,107,991.55 | 14,691,416.06 | 14,591,768.59 |
| 001905 | SALE OF SERVICES OUTSIDE STATE | 15,889,149.31 | 4,452,161.39 | 119,098.89 | 92,330.47 |
| 002000 | SALE OF INVESTMENTS | 4,728,000,000.00 | 4,562,000,000.00 | 4,327,000,000.00 | 4,507,000,000.00 |
| 002100 | LAND SALES OR LEASES | 30,632,857.26 | 27,716,301.35 | 28,427,609.33 | 31,048,087.06 |
| 002200 | SALE OF BONDS/REVENUE CERTIFIC | 150,000,000.00 | .00 | .00 | .00 |
| 002300 | REPAYMENT OF LOANS | 5,027,052.60 | 1,805,064.50 | 1,499,999.00 | 1,499,998.00 |
| 002500 | COLLECTIONS OF FEDERAL AND/OR | 1,170,754.46 | 1,206,479.20 | 1,090,767.89 | 949,240.39 |
| 002700 | SECURITY/ESCROW DEPOSITS | 2,618,462.15 | 1,548,940.44 | 1,966,369.62 | 2,631,671.11 |
| 002800 | INSURANCE RECOVERIES-FIRE LOSS | .00 | .00 | .00 | .00 |
| 002801 | INSURANCE RECOVERIES - OTHER | 410,251.14 | 501,374.79 | 447,557.80 | .00 |
| 002900 | SALE OF SURPLUS PROPERTY | 1,000.00 | 1,961.88 | 11,575.49 | 935,210.60 |
| 003600 | UNCLAIMED PROPERTY RECEIPTS | 25,166.62 | .00 | 2,511.49 | 3,570.24 |
| 003700 | PRIOR YEAR WARRANT CANCELLATIO | 199,161.00 | 595,984.10 | 175,252.73 | 351,893.51 |
| 003800 | 12 MONTH OLD WARRANTS (12 MO V | 202,993.03 | 822.07 | 30,144.72 | 799.23 |
| 004000 | OTHER NON OPERATING RECEIPTS | .00 | .00 | 6,567,958.89 | 2,650,046.06 |
| 004001 | TENANT BROKER COMMISSIONS | 334,079.39 | 334,079.40 | .00 | .00 |
| Total Rev | venues for Fund 540001 | 12,529,212,574.55 | 12,163,938,621.36 | 11,881,829,379.64 | 11,784,793,989.71 |

| | | 2020 | 2019 | 2018 | 2017 |
|------------|-----------------------------------------------|---------------------|----------------|----------------|----------------|
| 550000 - | 20 - 2 - 586001 RIGHT-OF-WAY ACQUISITION/BRID | OGE CONSTRUCTION TF | | | |
| 001500 | TRANSFERS | 318,000,000.00 | 313,400,000.00 | 333,177,694.68 | 381,000,000.00 |
| 001800 | REFUNDS | 1,684.33 | .00 | .00 | .00 |
| 002000 | SALE OF INVESTMENTS | 257,333,626.71 | 326,280,000.00 | 335,912,000.00 | 389,512,000.00 |
| 003700 | PRIOR YEAR WARRANT CANCELLATIO | 828.13 | .00 | .00 | 172,850.00 |
| Total Rev | venues for Fund 586001 | 575,336,139.17 | 639,680,000.00 | 669,089,694.68 | 770,684,850.00 |
| 550000 - : | 20 - 2 - 586014 ROW/ACQUISITION & BRIDGE CON | NSTRUCTION 2016B | | | |
| 000500 | INTEREST | .00 | .00 | .00 | 177.30 |
| 002200 | SALE OF BONDS/REVENUE CERTIFIC | .00 | .00 | .00 | 100,000,000.00 |
| Total Rev | venues for Fund 586014 | .00 | .00 | .00 | 100,000,177.30 |
| 550000 - | 20 - 2 - 586015 ROW ACQUISITION & BRIDGE CON | NSTRUCTION 2017A | | | |
| 000500 | INTEREST | .00 | .00 | 1,981.06 | .00 |
| 002200 | SALE OF BONDS/REVENUE CERTIFIC | .00 | .00 | 302,000,000.00 | .00 |
| Total Rev | venues for Fund 586015 | .00 | .00 | 302,001,981.06 | .00 |
| 550000 - : | 20 - 2 - 586016 ROW ACQUISITION & BRIDGE CON | NSTRUCTION 2018A | | | |
| 002000 | SALE OF INVESTMENTS | .00 | 60,005,372.01 | 47,998,000.00 | .00 |
| 002200 | SALE OF BONDS/REVENUE CERTIFIC | .00 | .00 | 107,900,424.00 | .00 |
| Total Rev | venues for Fund 586016 | .00 | 60,005,372.01 | 155,898,424.00 | .00 |
| 550000 - | 20 - 2 - 586017 ROW ACQUISITION & BRIDGE CON | NSTRUCTION 2018B | | | |
| 002000 | SALE OF INVESTMENTS | .00 | 264,140,873.32 | .00 | .00 |
| 002200 | SALE OF BONDS/REVENUE CERTIFIC | .00 | 264,099,576.00 | .00 | .00 |
| Total Rev | venues for Fund 586017 | .00 | 528,240,449.32 | .00 | .00 |
| 550000 - : | 20 - 2 - 586018 ROW ACQUISITION & BRIDGE CON | NSTRUCTION 2019B | | | |
| 002000 | SALE OF INVESTMENTS | 198,091,645.58 | .00 | .00 | .00 |
| 002200 | SALE OF BONDS/REVENUE CERTIFIC | 198,000,000.00 | .00 | .00 | .00 |
| Total Rev | venues for Fund 586018 | 396,091,645.58 | .00 | .00 | .00 |
| 550000 - | 50 - 2 - 324001 TURNPIKE RENEWAL & REPLACE | MENT TRUST FUND DOT | | | |
| 001500 | TRANSFERS | 131,895,000.00 | 95,580,000.00 | 105,000,000.00 | 38,550,000.00 |
| 002000 | SALE OF INVESTMENTS | 118,568,000.00 | 109,107,000.00 | 48,416,000.00 | 44,160,000.00 |
| Total Rev | venues for Fund 324001 | 250,463,000.00 | 204,687,000.00 | 153,416,000.00 | 82,710,000.00 |

| | | 2020 | 2019 | 2018 | 2017 |
|-----------|-------------------------------------------|------------------|------------------|------------------|------------------|
| 550000 - | 50 - 2 - 326001 TURNPIKE GENERAL RESERVE | TRUST FUND DOT | | | |
| 000100 | FEES | 101,903.10 | 106,048.21 | 67,984.43 | 68,723.97 |
| 000120 | TOLLS AND ADMISSIONS | 4,900.14 | 3,656.69 | 3,825.20 | 18,141.06 |
| 000400 | MISCELLANEOUS RECEIPTS | .00 | .00 | .00 | 2,250.00 |
| 000500 | INTEREST | 11.91 | 391.95 | 3,088.89 | 1,083,549.74 |
| 001101 | DONATIONS/CONTRIBUTIONS GIVEN | 2,717.92 | 37,416.56 | 225,708.78 | 12,930,492.55 |
| 001200 | FINES, FORFEITURES, JUDGEMENTS | 550,677.27 | 100,334.92 | 69,125.42 | 4,507.61 |
| 001500 | TRANSFERS | 166,376,047.58 | 273,986,715.93 | .00 | 16,001,616.14 |
| 001800 | REFUNDS | 712,114.11 | 846,479.66 | 722,969.32 | 867,571.33 |
| 001801 | REIMBURSEMENTS | 3,179,915.44 | 1,044,421.31 | 1,371,591.95 | 76,431,177.35 |
| 001904 | SALE OF GOODS OUTSIDE STATE GO | 500.21 | 2,202.87 | 7,683.06 | 2,941.71 |
| 002000 | SALE OF INVESTMENTS | 987,006,000.00 | 824,624,000.00 | 792,557,000.00 | 815,915,000.00 |
| 002100 | LAND SALES OR LEASES | 5,619,716.87 | 8,264,163.70 | 9,702,596.23 | 489,869.08 |
| 002102 | CONCESSIONS | 6,944,172.39 | 7,947,127.26 | 8,304,517.30 | 7,537,114.64 |
| 002700 | SECURITY/ESCROW DEPOSITS | 9,936.90 | 1,350.00 | 23,100.00 | .00 |
| 002801 | INSURANCE RECOVERIES - OTHER | 600.00 | .00 | .00 | 14,205.00 |
| 002900 | SALE OF SURPLUS PROPERTY | .00 | .00 | .00 | 26,000.00 |
| 003000 | RECEIPTS FROM SBA-EXCLUDING | 629,262,759.39 | 689,918,033.61 | 671,151,937.67 | 742,438,489.97 |
| 003600 | UNCLAIMED PROPERTY RECEIPTS | .00 | .00 | .00 | 521.05 |
| Total Rev | venues for Fund 326001 | 1,799,771,973.23 | 1,806,882,342.67 | 1,484,211,128.25 | 1,673,832,171.20 |
| 550000 - | 50 - 2 - 340021 TURNPIKE BOND CONSTRUCTIO | N TF 2015A | | | |
| 002000 | SALE OF INVESTMENTS | .00 | .00 | .00 | 16,001,616.14 |
| Total Rev | venues for Fund 340021 | .00 | .00 | .00 | 16,001,616.14 |
| 550000 - | 50 - 2 - 340022 TURNPIKE BOND CONSTRUCTIO | N TF 2018A | | | |
| 002000 | SALE OF INVESTMENTS | 48,890,656.66 | 182,713,010.71 | .00 | .00 |
| 002200 | SALE OF BONDS/REVENUE CERTIFIC | .00 | 321,273,705.22 | .00 | .00 |
| Total Rev | venues for Fund 340022 | 48,890,656.66 | 503,986,715.93 | .00 | .00 |
| 550000 - | 50 - 2 - 340023 TURNPIKE BOND CONSTRUCTIO | N TF 2019B | | | |
| 002000 | SALE OF INVESTMENTS | 117,485,390.92 | .00 | .00 | .00 |
| 002200 | SALE OF BONDS/REVENUE CERTIFIC | 184,449,072.43 | .00 | .00 | .00 |
| Total Rev | venues for Fund 340023 | 301,934,463.35 | .00 | .00 | .00 |

| | | 2020 | 2019 | 2018 | 2017 |
|-----------|----------------------------------------------|------------------------|-------------------|---------------------|------------------|
| 720000 D | DEPARTMENT OF MANAGEMENT SERVICES | | | | |
| 720000 - | 20 - 2 - 532002 POLICE AND FIREFIGHTERS PRE | MILIM TAY TE DMS | | | |
| 001620 | DISTRIBUTIONS - SUBJECT TO SER | 201,354,698.89 | 188,671,208.65 | 174,281,579.38 | 175,314,016.35 |
| 001800 | REFUNDS | .00 | .00 | .00 | 13.44 |
| 002000 | SALE OF INVESTMENTS | 202,125,000.00 | 177,766,000.00 | 168,668,000.00 | 171,280,000.00 |
| | venues for Fund 532002 | 403,479,698.89 | 366,437,208.65 | 342,949,579.38 | 346,594,029.79 |
| | | | | | |
| | 60 - 2 - 313001 FLORIDA FACILITIES POOL CLEA | | | | |
| 002101 | RENT | .00 | .00 | 7,516.47 | 118,339.35 |
| 002103 | RENT FROM STATE AGENCIES | 97,629,100.73 | 99,425,118.50 | 99,643,827.62 | 99,020,899.41 |
| Total Rev | venues for Fund 313001 | 97,629,100.73 | 99,425,118.50 | 99,651,344.09 | 99,139,238.76 |
| 720000 - | 73 - 2 - 309001 FLORIDA RETIREMENT SYSTEM | TRUST FUND DMS | | | |
| 000600 | EMPLOYEE AND EMPLOYER CONTRIBU | 1,528,205.68 | 4,860,649.86 | 1,286,406.32 | 2,434,075.31 |
| 001500 | TRANSFERS | 73,669,176.37 | 69,931,932.66 | 62,502,937.28 | 50,682,218.31 |
| 001800 | REFUNDS | 217,058.82 | 301,349.32 | 283,691.56 | 286,959.96 |
| 002000 | SALE OF INVESTMENTS | 10,836,080,000.00 | 10,350,030,000.00 | 9,801,432,000.00 | 9,546,215,000.00 |
| 003700 | PRIOR YEAR WARRANT CANCELLATIO | 332,407.96 | 404,303.48 | 381,210.55 | 1,044,084.51 |
| 003800 | 12 MONTH OLD WARRANTS (12 MO V | 2,033,031.05 | 1,758,047.55 | 1,585,914.31 | 1,645,549.58 |
| Total Rev | venues for Fund 309001 | 10,913,859,879.88 | 10,427,286,282.87 | 9,867,472,160.02 | 9,602,307,887.67 |
| 720000 - | 73 - 2 - 345001 FL RETIREMENT SYS PRESERVA | ATION OF BENEFITS T.F. | | | |
| 000600 | EMPLOYEE AND EMPLOYER CONTRIBU | 2,934,532.65 | 2,549,688.39 | 2,336,664.05 | 2,074,321.44 |
| | venues for Fund 345001 | 2,934,532.65 | 2,549,688.39 | 2,336,664.05 | 2,074,321.44 |
| | | _,,, | _,0 10,000100 | _,000,0000 | _,0: :,0_:::: |
| 720000 - | 73 - 2 - 515002 SENIOR MANAGEMENT SERVICE | OPTIONAL ANNTY PRG D | MS | | |
| 000600 | EMPLOYEE AND EMPLOYER CONTRIBU | 285,676.36 | 310,833.08 | 479,127.73 | 495,919.42 |
| 001800 | REFUNDS | .00 | .00 | .00 | .00 |
| 002000 | SALE OF INVESTMENTS | .00 | 25,000.00 | 56,000.00 | 24,000.00 |
| Total Rev | venues for Fund 515002 | 285,676.36 | 335,833.08 | 535,127.73 | 519,919.42 |
| 720000 - | 73 - 2 - 517001 OPTIONAL RETIREMENT PROGR | AM TRUST FUND DMS | | | |
| 000600 | EMPLOYEE AND EMPLOYER CONTRIBU | 287,458,929.54 | 276,177,792.97 | 257,646,778.80 | 234,443,309.76 |
| 001800 | REFUNDS | 5,000.00 | .00 | .00 | .00 |
| 002000 | SALE OF INVESTMENTS | 264,975,000.00 | 251,310,000.00 | 244,932,000.00 | 174,237,200.00 |
| Total Rev | venues for Fund 517001 | 552,438,929.54 | 527,487,792.97 | 502,578,778.80 | 408,680,509.76 |
| | | PAGE 12 OF 18 | , , | , -, | ,, |
| | | | | | |

| | | 2020 | 2019 | 2018 | 2017 |
|-----------|----------------------------------------------|-----------------------|------------------|------------------|------------------|
| 720000 - | 73 - 2 - 583001 RETIREE HEALTH INSURANCE SU | JBSIDY TRUST FUND DMS | | | |
| 000600 | EMPLOYEE AND EMPLOYER CONTRIBU | 91,322.24 | 107,456.15 | 302,978.23 | 261,268.57 |
| 001800 | REFUNDS | 51.75 | 4,235.65 | .00 | .00 |
| 002000 | SALE OF INVESTMENTS | 504,400,000.00 | 490,680,000.00 | 477,659,800.00 | 466,100,000.00 |
| 003700 | PRIOR YEAR WARRANT CANCELLATIO | 7,615.96 | .00 | .00 | .00 |
| Total Rev | venues for Fund 583001 | 504,498,989.95 | 490,791,691.80 | 477,962,778.23 | 466,361,268.57 |
| 720000 - | 73 - 2 - 667002 STATE EMPLOYEES LIFE INSURA | NCE TRUST FUND DMS | | | |
| 000600 | EMPLOYEE AND EMPLOYER CONTRIBU | 34,919,278.11 | 33,474,941.45 | 32,176,775.70 | 32,463,543.06 |
| 001202 | PENALTIES | .00 | .00 | 114,000.00 | 402.68 |
| 002000 | SALE OF INVESTMENTS | 35,420,000.00 | 28,680,000.00 | 33,840,000.00 | 26,650,000.00 |
| 003700 | PRIOR YEAR WARRANT CANCELLATIO | 567.85 | 198.11 | 328.59 | 430.10 |
| Total Rev | venues for Fund 667002 | 70,339,845.96 | 62,155,139.56 | 66,131,104.29 | 59,114,375.84 |
| 720000 - | 73 - 2 - 668003 STATE EMPLOYEES HEALTH INS | URANCE TRUST FUND DM | S | | |
| 000500 | INTEREST | .00 | .00 | 486.00 | 842.98 |
| 000600 | EMPLOYEE AND EMPLOYER CONTRIBU | 2,511,383,308.80 | 2,371,611,151.28 | 2,296,566,216.16 | 2,205,762,596.42 |
| 001202 | PENALTIES | 19,731,063.69 | 16,193,104.82 | 81,307.33 | 242,434.76 |
| 001500 | TRANSFERS | 21,670,000.00 | 23,170,000.00 | 24,600,000.00 | 18,620,000.00 |
| 001800 | REFUNDS | 18,354,155.39 | 44,302,858.73 | 28,028,159.36 | 35,063,228.47 |
| 001801 | REIMBURSEMENTS | 207,053,244.14 | 113,553,670.82 | 122,523,902.95 | 100,132,154.39 |
| 002000 | SALE OF INVESTMENTS | 1,409,530,000.00 | 1,443,800,000.00 | 1,584,842,000.00 | 1,320,872,000.00 |
| 003700 | PRIOR YEAR WARRANT CANCELLATIO | 18,950.69 | 14,491.32 | 12,610.28 | 28,016.22 |
| 004700 | REPAYMENT OF REVOLVING FUNDS | .00 | .00 | 2,000.00 | .00 |
| Total Rev | venues for Fund 668003 | 4,187,740,722.71 | 4,012,645,276.97 | 4,056,656,682.08 | 3,680,721,273.24 |
| 720000 - | 73 - 2 - 671002 STATE EMPLOYEES DISABILITY I | NSURANCE TE DMS | | | |
| 000600 | EMPLOYEE AND EMPLOYER CONTRIBU | 562,353.06 | 551,024.85 | 541,218.68 | 535,068.84 |
| 001800 | REFUNDS | .00 | .00 | .00 | 2,591.40 |
| | venues for Fund 671002 | 562,353.06 | 551,024.85 | 541,218.68 | 537,660.24 |
| 720000 | 73 - 2 - 705001 FRS CONTRIBUTIONS CLEARING | TE | | | |
| 000600 | EMPLOYEE AND EMPLOYER CONTRIBU | 5,127,372,005.49 | 4,839,396,108.55 | 4,502,220,566.96 | 4,162,278,451.48 |
| 000800 | REFUNDS | .00 | 4,639,396,106.33 | 4,502,220,566.96 | 4,102,276,451.46 |
| 001800 | SALE OF INVESTMENTS | 11,500,000.00 | .00 | .00 | .00 |
| | venues for Fund 705001 | | | | |
| rotal Ke | venues for Fund 700001 | 5,138,872,005.49 | 4,839,396,108.55 | 4,502,220,566.96 | 4,162,278,451.48 |

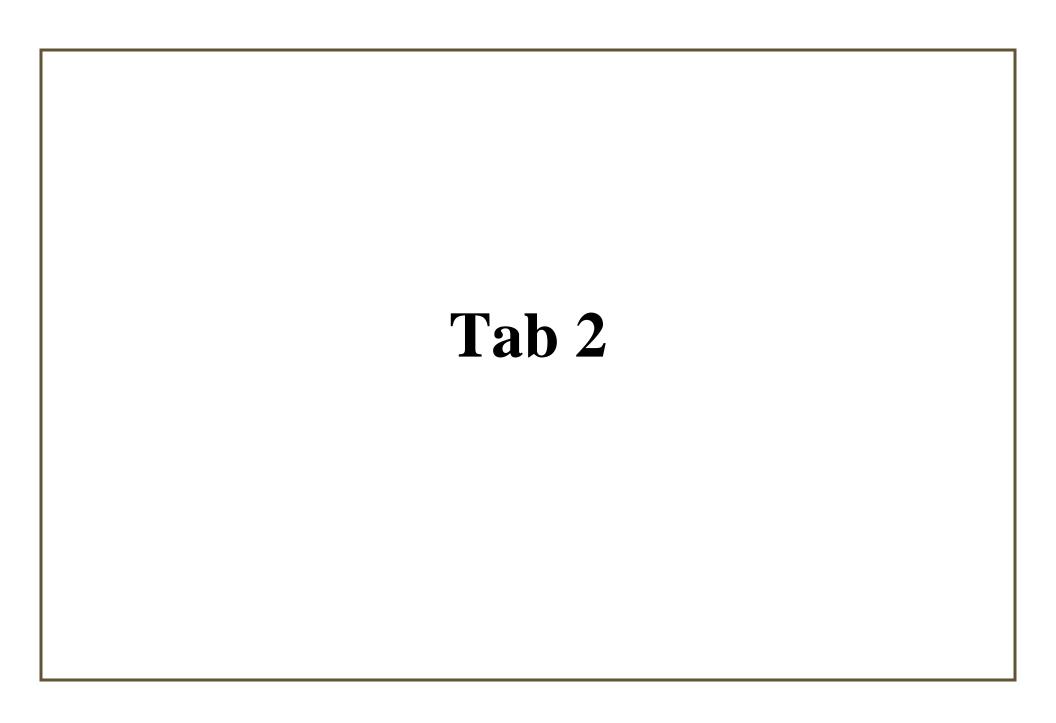
| 730000 D | EPARTMENT OF REVENUE | 2020 | 2019 | 2018 | 2017 |
|--------------------------------|----------------------------------------------|-----------------------|------------------|------------------|------------------|
| | | | | | |
| 730000 - | 20 - 2 - 166001 DOCUMENTARY STAMP TAX CLE | ARING TRUST FUND | | | |
| 000314 | DOCUMENTARY STAMP TAX | 2,874,887,657.95 | 2,651,065,627.20 | 2,510,019,381.02 | 2,417,759,937.38 |
| 001800 | REFUNDS | 85,958.31 | 79,184.81 | 199,029.68 | 353,695.33 |
| 003700 | PRIOR YEAR WARRANT CANCELLATIO | .00 | .00 | 2,500.43 | .00 |
| 004000 | OTHER NON OPERATING RECEIPTS | 37,723,699.11 | 38,711,032.21 | 35,102,982.10 | 39,348,158.33 |
| Total Rev | venues for Fund 166001 | 2,912,697,315.37 | 2,689,855,844.22 | 2,545,323,893.23 | 2,457,461,791.04 |
| 730000 - | 20 - 2 - 319001 FUEL TAX COLLECTION TRUST F | UND | | | |
| 000300 | TAXES | 2,206,169,534.48 | 2,169,317,676.78 | 2,081,203,588.53 | 2,022,080,834.30 |
| 000318 | AVIATION FUEL TAX | 17,217,118.29 | 19,938,555.14 | 20,775,238.91 | 23,708,299.24 |
| 000331 | STATE COMP. ENHANCED TRANSPORT | 627,218,361.57 | 785,111,238.32 | 750,318,134.89 | 730,915,366.82 |
| 001800 | REFUNDS | 98,765.46 | 967,272.20 | 91,658.52 | 6,298.01 |
| 003700 | PRIOR YEAR WARRANT CANCELLATIO | 29,720.89 | 32,591.20 | .00 | 2,844.70 |
| Total Rev | venues for Fund 319001 | 2,850,733,500.69 | 2,975,367,333.64 | 2,852,388,620.85 | 2,776,713,643.07 |
| 730000 - | 20 - 2 - 492002 MOTOR VEHICLE WARRANTY TR | UST FUND DOR | | | |
| 000100 | FEES | 2,383,891.40 | 2,471,265.30 | 2,550,399.41 | 2,450,738.12 |
| 001500 | TRANSFERS | 328.00 | 700.00 | 702.00 | 638.00 |
| 001800 | REFUNDS | 32,620.00 | 8,375.95 | 8,508.00 | 5,600.00 |
| Total Revenues for Fund 492002 | | 2,416,839.40 | 2,480,341.25 | 2,559,609.41 | 2,456,976.12 |
| 730000 - | 20 - 2 - 494001 MOTOR VEHICLE RENTAL SURCH | HARGE CLEARING TF DOR | | | |
| 000110 | RENTAL CAR SURCHARGE | 162,138,591.37 | 178,678,152.28 | 173,975,683.68 | 174,749,966.39 |
| 001800 | REFUNDS | 16,247,070.85 | 16,818,571.07 | 15,812,437.66 | 16,283,165.95 |
| Total Rev | venues for Fund 494001 | 178,385,662.22 | 195,496,723.35 | 189,788,121.34 | 191,033,132.34 |
| 730000 - | 20 - 2 - 508001 OIL AND GAS TAX TRUST FUND D | OOR | | | |
| 000300 | TAXES | 1,770,300.44 | 2,902,294.21 | 2,281,134.84 | 1,838,334.54 |
| 001800 | REFUNDS | .00 | .00 | 40.00 | 151.36 |
| Total Rev | venues for Fund 508001 | 1,770,300.44 | 2,902,294.21 | 2,281,174.84 | 1,838,485.90 |
| 730000 - | 20 - 2 - 544001 POLLUTANT TAX CLEARING TRU | ST FUND DOR | | | |
| 000300 | TAXES | 266,077,253.67 | 289,354,756.57 | 274,217,624.60 | 262,418,007.40 |
| 001800 | REFUNDS | 167,940.37 | 3,441.09 | 1,369,623.53 | 2,834.15 |
| Total Rev | venues for Fund 544001 | 266,245,194.04 | 289,358,197.66 | 275,587,248.13 | 262,420,841.55 |
| | | PAGE 14 OF 18 | , , | • • • | , , |

| | | 2020 | 2019 | 2018 | 2017 |
|-----------------------------------|--------------------------|--------------------|----------------|----------------|----------------|
| 730000 - 20 - 2 - 636001 SEVERAN | NCE TAX SOLID MINERAL TR | RUST FUND DOR | | | |
| 000100 FEES | | 1,962,442.17 | 2,144,717.58 | 6,204,607.27 | 9,963,935.69 |
| 000300 TAXES | | 27,108,341.73 | 32,238,086.67 | 34,215,675.29 | 32,013,737.27 |
| 001800 REFUNDS | | .00 | 214,314.03 | 180.11 | .00 |
| Total Revenues for Fund 636001 | | 29,070,783.90 | 34,597,118.28 | 40,420,462.67 | 41,977,672.96 |
| | | | | | |
| 730000 - 20 - 2 - 645002 SOLID W | ASTE MANAGEMENT CLEAR | ING TRUST FUND DOR | R | | |
| 000100 FEES | | 30,990,754.64 | 32,091,635.15 | 31,171,690.82 | 30,315,901.02 |
| 000300 TAXES | | 5,745,559.00 | 6,678,553.10 | 6,578,118.92 | 6,681,917.42 |
| 001800 REFUNDS | | 129,489.46 | 20,036.83 | 14,723.06 | 483,922.85 |
| 005000 SUSPENSE | | 5,926,708.04 | 17,883,365.33 | 22,433,892.91 | 19,149,760.32 |
| Total Revenues for Fund 645002 | | 42,792,511.14 | 56,673,590.41 | 60,198,425.71 | 56,631,501.61 |
| | | | | | |
| 730000 - 20 - 2 - 733001 DEPT OF | | _ | | | |
| 000316 INSURANCE PREMIUM | Л IAX | 893,724,243.78 | 879,030,383.37 | 820,424,644.92 | 719,147,973.40 |
| 001800 REFUNDS | | 1,791,306.77 | 3,188,429.46 | 815,017.69 | 1,357,689.29 |
| Total Revenues for Fund 733001 | | 895,515,550.55 | 882,218,812.83 | 821,239,662.61 | 720,505,662.69 |
| 730000 - 71 - 2 - 625002 SECURIT | Y DEPOSITS TRUST FUNDAI | OMIN DIV-HSMV/DOR | | | |
| 001800 REFUNDS | | .00 | .00 | .00 | 40.36 |
| 002700 SECURITY/ESCROW I | DEPOSITS | 133,944.96 | 62,427.18 | 76,287.35 | 123,360.77 |
| Total Revenues for Fund 625002 | | 133,944.96 | 62,427.18 | 76,287.35 | 123,401.13 |
| | | | | | |
| 730000 - 74 - 2 - 081002 CHILD SU | JPPORT CLEARING TRUST F | | | | |
| 001500 TRANSFERS | | 2,241,987.00 | 2,241,987.00 | 2,241,987.00 | 2,241,987.00 |
| 001800 REFUNDS | | 1,140.00 | 2,586.71 | 7,997.40 | 1,235.83 |
| 005900 CLIENT DEPOSITS | | 313,928,507.56 | 131,584,747.18 | 140,992,362.57 | 140,985,154.37 |
| Total Revenues for Fund 081002 | | 316,171,634.56 | 133,829,320.89 | 143,242,346.97 | 143,228,377.20 |
| 730000 - 74 - 2 - 144001 REVENUI | E SHARING TRUST FUND FO | R COUNTIES | | | |
| 001500 TRANSFERS | | 50,000,000.00 | 50,000,000.00 | 50,000,000.00 | 50,000,000.00 |
| 001600 DISTRIBUTION-TRANS | SFERS REQUIRE | 487,488,999.35 | 514,535,469.46 | 487,100,483.58 | 464,848,862.72 |
| 001612 CIGARETTE TAX | | 6,382,014.96 | 6,874,345.27 | 7,027,447.71 | 7,270,635.01 |
| Total Revenues for Fund 144001 | | 543,871,014.31 | 571,409,814.73 | 544,127,931.29 | 522,119,497.73 |

| | | 2020 | 2019 | 2018 | 2017 |
|-----------|---------------------------------------------|----------------------|------------------|------------------------------|------------------------------|
| 730000 - | 74 - 2 - 448001 LOCAL OPTION FUEL TAX TF-CO | LL & ENFORCEMENT DOR | | | |
| 001500 | TRANSFERS | 1,826,843.30 | 3,109,385.62 | 2,637,045.36 | 2,635,147.53 |
| 001800 | REFUNDS | .00 | .00 | .00 | 7,000,000.00 |
| 004000 | OTHER NON OPERATING RECEIPTS | 891,138,713.45 | 930,407,691.21 | 913,773,859.71 | 897,948,052.63 |
| Total Rev | venues for Fund 448001 | 892,965,556.75 | 933,517,076.83 | 916,410,905.07 | 907,583,200.16 |
| 730000 - | 74 - 2 - 455001 LOCAL GOV HALF-CENT SALES | TAX CLEAR TE DOR | | | |
| 001512 | TR FROM SALES TAX/LOCAL 1/2 CE | 2,032,711,836.54 | 2,178,709,660.88 | 2,087,575,013.02 | 1,988,200,334.46 |
| 001607 | COMMUNICATIONS SERVICES TAX TR | 56,251,376.64 | 60,206,945.95 | 64,678,625.80 | 64,339,356.10 |
| | venues for Fund 455001 | 2,088,963,213.18 | 2,238,916,606.83 | 2,152,253,638.82 | 2,052,539,690.56 |
| | | | | | |
| | 74 - 2 - 459002 DISCRETIONARY SALES SURTAX | | | | |
| 001607 | COMMUNICATIONS SERVICES TAX TR | 72,420,236.05 | 61,850,570.72 | 58,174,104.86 | 49,505,221.53 |
| 004000 | OTHER NON OPERATING RECEIPTS | 3,879,241,794.97 | 3,459,743,287.98 | 2,888,989,873.26 | 2,470,641,399.14 |
| Total Rev | venues for Fund 459002 | 3,951,662,031.02 | 3,521,593,858.70 | 2,947,163,978.12 | 2,520,146,620.67 |
| 730000 - | 74 - 2 - 460001 LOCAL OPTION TOURIST DEVEL | OPMENT TF DOR | | | |
| 001500 | TRANSFERS | 68,378.62 | 37,500.00 | 37,097.02 | 13,452.96 |
| 004000 | OTHER NON OPERATING RECEIPTS | 28,715,750.00 | 34,684,000.00 | 33,496,000.00 | 14,018,500.00 |
| Total Rev | venues for Fund 460001 | 28,784,128.62 | 34,721,500.00 | 33,533,097.02 | 14,031,952.96 |
| 730000 - | 74 - 2 - 465001 COMMUNICATIONS SERVICES TA | AX CL TRUST FUND | | | |
| 000307 | COMMUNICATIONS SERVICES TAX | 1,036,257,776.21 | 1,040,378,995.54 | 1,100,020,262.39 | 1,085,798,152.03 |
| 001800 | REFUNDS | 48.20 | 20,270.01 | 29,520.64 | 450,025.89 |
| Total Rev | venues for Fund 465001 | 1,036,257,824.41 | 1,040,399,265.55 | 1,100,049,783.03 | 1,086,248,177.92 |
| 720000 | 74 - 2 - 501001 REVENUE SHARING FOR MUNICI | DALITIES TE DOD | | | |
| 001500 | TRANSFERS | 45,000,000.00 | 45,000,000.00 | 45,000,000.00 | 45,000,000.00 |
| 001500 | DISTRIBUTION-TRANSFERS REQUIRE | 413,955,699.41 | 438,251,653.47 | 420,949,510.16 | 402,221,012.01 |
| 001000 | PRIOR YEAR WARRANT CANCELLATIO | 10,386.76 | 240,123.28 | .00 | .00 |
| | venues for Fund 501001 | 458,966,086.17 | * | .00 465,949,510.16 | .00 447,221,012.01 |
| Total Rev | venues for Fund 501001 | 430,900,000.17 | 483,491,776.75 | 405,949,510.16 | 447,221,012.01 |
| 730000 - | 74 - 2 - 662001 LOCAL COMM SVCS TAX CL TF | | | | |
| 001607 | COMMUNICATIONS SERVICES TAX TR | 568,700,000.00 | 579,000,000.00 | 602,200,000.00 | 601,000,000.00 |
| Total Rev | venues for Fund 662001 | 568,700,000.00 | 579,000,000.00 | 602,200,000.00 | 601,000,000.00 |

| | | | 2020 | 2019 | 2018 | 2017 |
|--------------------------------|------------|-----------------------------------------------|---------------|---------------|---------------|---------------|
| | 730000 - 7 | 74 - 2 - 777001 NINTH-CENT FUEL TAX TRUST FUI | ND DOR | | | |
| | 001800 | REFUNDS | .00 | .00 | .00 | 600,000.00 |
| | 004000 | OTHER NON OPERATING RECEIPTS | 89,997,413.71 | 94,063,904.38 | 92,864,102.95 | 91,261,579.59 |
| Total Revenues for Fund 777001 | | | 89,997,413.71 | 94,063,904.38 | 92,864,102.95 | 91,861,579.59 |

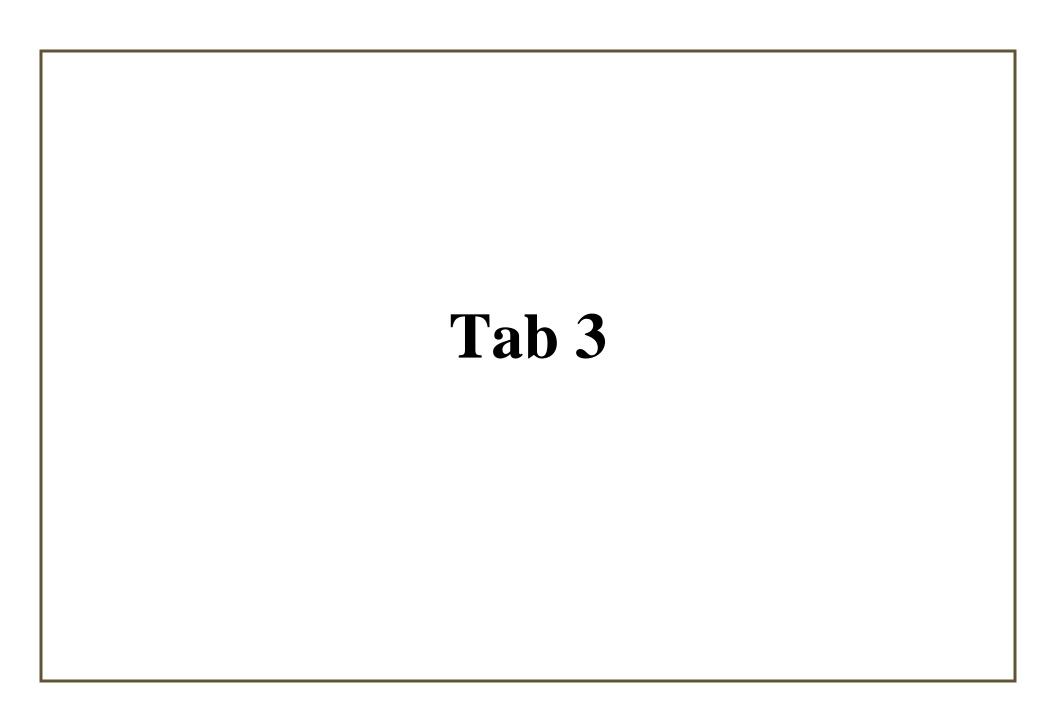
| | | 2020 | 2019 | 2018 | 2017 | | | | |
|------------|--------------------------------------------------------|-----------------------|--------------------|--------------------|--------------------|--|--|--|--|
| 760000 DE | 760000 DEPARTMENT OF HIGHWAY SAFETY AND MOTOR VEHICLES | | | | | | | | |
| 700000 | 00 0 450004 LICENSE TAY COLLECTION TE III | CMV | | | | | | | |
| | 20 - 2 - 452001 LICENSE TAX COLLECTION TF H | | | 4= === === | | | | | |
| 000200 | LICENSES | 17,310,000.00 | 17,591,172.63 | 17,500,000.00 | 17,238,552.69 | | | | |
| Total Rev | enues for Fund 452001 | 17,310,000.00 | 17,591,172.63 | 17,500,000.00 | 17,238,552.69 | | | | |
| 760000 - 2 | 20 - 2 - 488001 MOTOR VEHICLE LICENSE CLEA | RING TF-ADMIN SER HSM | IV | | | | | | |
| 000200 | LICENSES | 1,625,323,576.74 | 1,521,455,659.17 | 1,492,326,291.58 | 1,453,379,523.39 | | | | |
| 001200 | FINES, FORFEITURES, JUDGEMENTS | .00 | 50,000.00 | .00 | .00 | | | | |
| 001202 | PENALTIES | 12,202,298.52 | 14,206,987.35 | 13,238,983.86 | 13,199,509.29 | | | | |
| 001500 | TRANSFERS | 31,420.30 | 35,365.80 | 26,289.07 | 4,671.48 | | | | |
| 001800 | REFUNDS | 356,787.32 | .00 | .00 | 149,840.03 | | | | |
| 001903 | SALES OF GOODS/SERVICES TO STA | 29,920.40 | 26,294.90 | 42,548.95 | 37,510.13 | | | | |
| 003700 | PRIOR YEAR WARRANT CANCELLATIO | 60.00 | .00 | 1,550.00 | .00 | | | | |
| Total Rev | enues for Fund 488001 | 1,637,944,063.28 | 1,535,774,307.22 | 1,505,635,663.46 | 1,466,771,054.32 | | | | |
| 760000 7 | 74 - 2 - 625002 SECURITY DEPOSITS TRUST FUI | NDADMIN DIV HEMV/DOB | | | | | | | |
| | | | 5 047 745 00 | F 704 000 00 | 0.054.500.00 | | | | |
| 002700 | SECURITY/ESCROW DEPOSITS | 4,092,215.24 | 5,217,715.99 | 5,731,039.82 | 2,651,586.00 | | | | |
| Total Rev | enues for Fund 625002 | 4,092,215.24 | 5,217,715.99 | 5,731,039.82 | 2,651,586.00 | | | | |
| | | | | | | | | | |
| TOTAL | | 182,780,821,581.60 | 175,689,263,544.73 | 167,225,904,441.15 | 161,092,846,585.15 | | | | |



Trust Funds Scheduled To TerminateDuring the period of September 1, 2020 through August 31, 2021

OLO - 400000 DEPARTMENT OF ECONOMIC OPPORTUNITY

L1 SF FID Fund Title 40 2 043 TRIUMPH GULF COAST TRUST FUND



Tab 3 consist of trust funds scheduled for legislative review in accordance with Section 215.3208, Florida Statutes, during the regular session of the Legislature in year 2021. Below is the list of each agency that will have their trust funds reviewed. The following pages break each agency down and identifies the title of each trust fund up for review.

| OLO | Agency |
|--------|-------------------------------------------|
| 210000 | Justice Administration Commision |
| 220000 | State Court Systems |
| 410000 | Legal Affairs |
| 700000 | Department of Corrections |
| 710000 | Department of Law Enforcement |
| 720000 | Department of Management Services |
| 770000 | Fish and Wildlife Conservation Commission |
| 780000 | Florida Commison On Offender Review |
| 800000 | Department of Juvenile Justice |

http://floridafiscalportal.state.fl.us/Publications.aspx

OLO - 210000 JUSTICE ADMINISTRATION

| L1 | SF | FID | Fund Title |
|----|----|-----|-------------------------------------------------|
| 21 | 2 | 058 | STATE ATTORNEYS REVENUE TRUST FUND |
| 21 | 2 | 073 | CAPITAL COLLATERAL REGIONAL COUNSEL TRUST FUND |
| 21 | 2 | 084 | CHILD SUPPORT TRUST FUND |
| 21 | 2 | 095 | CIVIL RICO TRUST FUND |
| 21 | 2 | 316 | FORFEITURE AND INVESTIGATIVE SUPPORT TRUST FUND |
| 21 | 2 | 339 | GRANTS AND DONATIONS TRUST FUND |
| 21 | 2 | 974 | INDIGENT CRIMINAL DEFENSE TRUST FUND |
| 21 | 2 | 976 | INDIGENT CIVIL DEFENSE TRUST FUND |

OLO - 220000 STATE COURTS SYSTEM

| L1 | SF | FID | Fund Title |
|----|----|-----|--------------------------------------|
| 22 | 2 | 021 | ADMINISTRATIVE TRUST FUND |
| 22 | 2 | 057 | STATE COURTS REVENUE TRUST FUND |
| 22 | 2 | 146 | COURT EDUCATION TRUST FUND |
| 22 | 2 | 213 | MEDIATION AND ARBITRATION TRUST FUND |
| 22 | 2 | 261 | FEDERAL GRANTS TRUST FUND |
| 22 | 2 | 339 | GRANTS AND DONATIONS TRUST FUND |

OLO - 410000 DEPARTMENT OF LEGAL AFFAIRS

| L1 | SF | FID | Fund Title |
|----|----|-----|------------------------------------------------------------------|
| 41 | 2 | 021 | ADMINISTRATIVE TRUST FUND |
| 41 | 2 | 149 | CRIMES COMPENSATION TRUST FUND |
| 41 | 2 | 202 | CRIME STOPPERS TRUST FUND |
| 41 | 2 | 261 | FEDERAL GRANTS TRUST FUND |
| 41 | 2 | 302 | FLORIDA CRIME PREVENTION TRAINING INSTITUTE REVOLVING TRUST FUND |
| 41 | 2 | 339 | GRANTS AND DONATIONS TRUST FUND |
| 41 | 2 | 438 | LEGAL SERVICES TRUST FUND |
| 41 | 2 | 439 | LEGAL AFFAIRS REVOLVING TRUST FUND |
| 41 | 2 | 492 | MOTOR VEHICLE WARRANTY TRUST FUND |
| 41 | 2 | 510 | OPERATING TRUST FUND |
| 41 | 2 | 511 | ELECTIONS COMMISSION TRUST FUND |
| 41 | 2 | 601 | REVOLVING ESCROW TRUST FUND |

OLO - 700000 DEPARTMENT OF CORRECTIONS

L1 SF FID Fund Title

| 70 | 2 | 021 | ADMINISTRATIVE TRUST FUND |
|----|---|-----|-----------------------------------------------------------|
| 70 | 2 | 148 | CRIMINAL JUSTICE STANDARDS AND TRAINING TRUST FUND |
| 70 | 2 | 151 | CORRECTIONAL WORK PROGRAM TRUST FUND |
| 70 | 2 | 261 | FEDERAL GRANTS TRUST FUND |
| 70 | 2 | 339 | GRANTS AND DONATIONS TRUST FUND |
| 70 | 2 | 606 | SALE OF GOODS AND SERVICES CLEARING TRUST FUND |
| 70 | 2 | 623 | PRIVATELY OPERATED INSTITUTIONS INMATE WELFARE TRUST FUND |

OLO - 710000 DEPARTMENT OF LAW ENFORCEMENT

| L1 | SF | FID | Fund little |
|----|----|-----|----------------------------------------------------|
| 71 | 2 | 021 | ADMINISTRATIVE TRUST FUND |
| 71 | 2 | 148 | CRIMINAL JUSTICE STANDARDS AND TRAINING TRUST FUND |
| 71 | 2 | 261 | FEDERAL GRANTS TRUST FUND |
| 71 | 2 | 316 | FORFEITURE AND INVESTIGATIVE SUPPORT TRUST FUND |
| 71 | 2 | 339 | GRANTS AND DONATIONS TRUST FUND |
| 71 | 2 | 510 | OPERATING TRUST FUND |
| 71 | 2 | 600 | REVOLVING TRUST FUND |
| 71 | 2 | 719 | FEDERAL LAW ENFORCEMENT TRUST FUND |

OLO - 720000 DEPARTMENT OF MANAGEMENT SERVICES

72 2 792 WORKING CAPITAL TRUST FUND

L1 SF FID Fund Title

| 72 | 2 | 021 | ADMINISTRATIVE TRUST FUND |
|----|---|-----|---------------------------------------------------------------|
| 72 | 2 | 033 | ARCHITECTS INCIDENTAL TRUST FUND |
| 72 | 2 | 105 | COMMUNICATIONS WORKING CAPITAL TRUST FUND |
| 72 | 2 | 225 | FLORIDA FACILITIES POOL WORKING CAPITAL TRUST FUND |
| 72 | 2 | 261 | FEDERAL GRANTS TRUST FUND |
| 72 | 2 | 309 | FLORIDA RETIREMENT SYSTEM TRUST FUND |
| 72 | 2 | 313 | FLORIDA FACILITIES POOL CLEARING TRUST FUND |
| 72 | 2 | 339 | GRANTS AND DONATIONS TRUST FUND |
| 72 | | 344 | EMERGENCY COMMUNICATIONS NUMBER E911 SYSTEM TRUST |
| 72 | | 345 | FL RETIREMENT SYSTEM PRESERVATION OF BENEFITS PLAN TF |
| 72 | | 432 | LAW ENFORCEMENT RADIO SYSTEM TRUST FUND |
| 72 | | 495 | PUBLIC FACILITIES FINANCING TRUST FUND |
| 72 | | 510 | OPERATING TRUST FUND |
| 72 | | 515 | SENIOR MANAGEMENT SERVICE OPTIONAL ANNUITY PROGRAM TRUST FUND |
| 72 | | 517 | OPTIONAL RETIREMENT PROGRAM TRUST FUND |
| 72 | | 532 | POLICE AND FIREFIGHTER'S PREMIUM TAX TRUST FUND |
| 72 | | 558 | PUBLIC EMPLOYEES RELATIONS COMMISSION TRUST FUND |
| 72 | | 570 | PRETAX BENEFITS TRUST FUND |
| 72 | | 583 | RETIREE HEALTH INSURANCE SUBSIDY TRUST FUND |
| 72 | | 667 | STATE EMPLOYEES LIFE INSURANCE TRUST FUND |
| 72 | | 668 | STATE EMPLOYEES HEALTH INSURANCE TRUST FUND |
| 72 | | 671 | STATE EMPLOYEES DISABILITY INSURANCE TRUST FUND |
| 72 | | 678 | STATE PERSONNEL SYSTEM TRUST FUND |
| 72 | | 696 | SUPERVISION TRUST FUND |
| 72 | | 699 | SURPLUS PROPERTY REVOLVING TRUST FUND |
| 72 | 2 | 705 | FLORIDA RETIREMENT SYSTEM CONTRIBUTIONS CLEARING TRUST FUND |

OLO - 770000 FISH AND WILDLIFE CONSERVATION COMMISSION

| L1 | SF | FID | Fund Title |
|----|----|-----|----------------------------------------------------|
| 77 | 2 | 021 | ADMINISTRATIVE TRUST FUND |
| 77 | 2 | 030 | INVASIVE PLANT CONTROL TRUST FUND |
| 77 | 2 | 158 | DEDICATED LICENSE TRUST FUND |
| 77 | 2 | 261 | FEDERAL GRANTS TRUST FUND |
| 77 | 2 | 299 | FLORIDA PANTHER RESEARCH AND MANAGEMENT TRUST FUND |
| 77 | 2 | 339 | GRANTS AND DONATIONS TRUST FUND |
| 77 | 2 | 349 | FLORIDA FOREVER PROGRAM TRUST FUND |
| 77 | 2 | 423 | LAND ACQUISITION TRUST FUND |
| 77 | 2 | 458 | LIFETIME FISH AND WILDLIFE TRUST FUND |
| 77 | 2 | 467 | MARINE RESOURCES CONSERVATION TRUST FUND |
| 77 | 2 | 504 | NON-GAME WILDLIFE TRUST FUND |
| 77 | 2 | 611 | SAVE THE MANATEE TRUST FUND |
| 77 | 2 | 672 | STATE GAME TRUST FUND |

OLO - 780000 FLORIDA COMMISSION ON OFFENDER REVIEW

L1 SF FID Fund Title

78 2 261 FEDERAL GRANTS TRUST FUND

OLO - 800000 DEPARTMENT OF JUVENILE JUSTICE

| L1 | SF | FID | Fund Title |
|----|----|-----|-------------------------------------------------------------|
| 80 | 2 | 021 | ADMINISTRATIVE TRUST FUND |
| 80 | 2 | 261 | FEDERAL GRANTS TRUST FUND |
| 80 | 2 | 339 | GRANTS AND DONATIONS TRUST FUND |
| 80 | 2 | 415 | JUVENILE CRIME PREVENTION AND EARLY INTERVENTION TRUST FUND |
| 80 | 2 | 417 | JUVENILE JUSTICE TRAINING TRUST FUND |
| 80 | 2 | 639 | SOCIAL SERVICES BLOCK GRANT TRUST FUND |
| 80 | 2 | 685 | SHARED COUNTY/STATE JUVENII E DETENTION TRUST FUND |



JIMMY PATRONIS CHIEF FINANCIAL OFFICER STATE OF FLORIDA

Florida Department of Financial Services