

REPORT OF TRUST FUNDS

REQUIRED BY SECTION 215.3206(3), FLORIDA STATUTES

For Fiscal Year Ended June 30, 2021

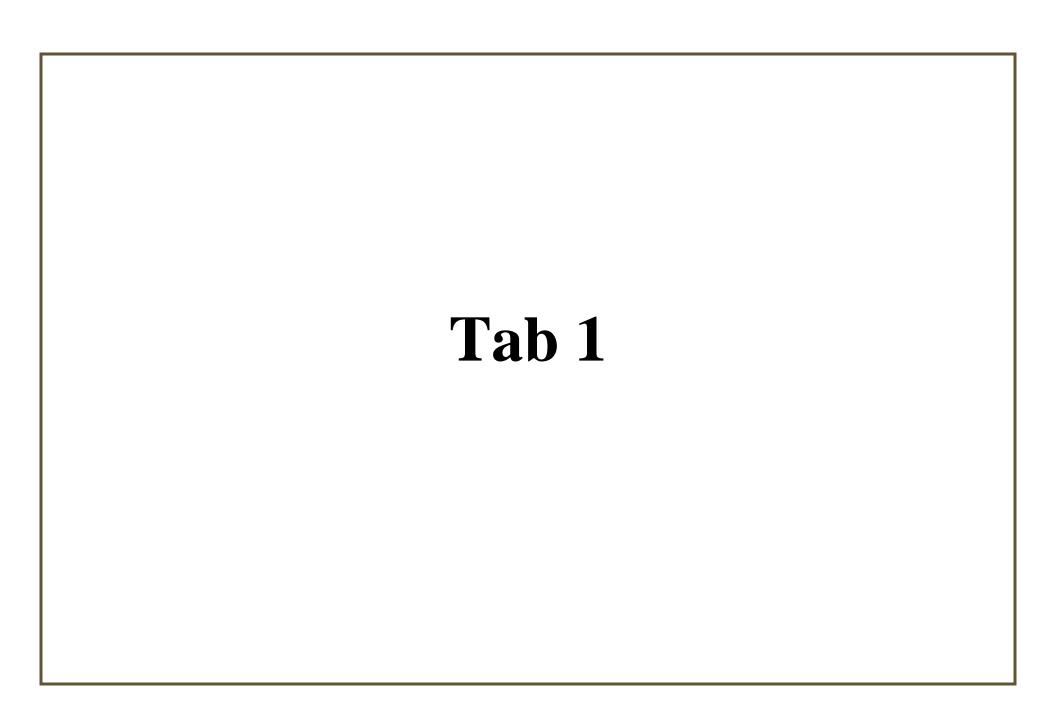
REPORT OF TRUST FUNDS

REQUIRED BY SECTION 215.3206(3), FLORIDA STATUTES

- **Tab 1:** List of trust funds that are exempt from automatic termination pursuant to the provisions of Section 19(f) (3), Article III of the State Constitution. Revenues of these trust funds are presented by revenue categories for each of the last four fiscal years ended June 30.
- **Tab 2:** List of trust funds that are scheduled to terminate during the period September 1, 2020 through August 31, 2021.

SUPPLEMENTAL INFORMATION

Tab 3: Trust funds scheduled for legislative review in accordance with Section 215.3208, Florida Statutes, during the regular session of the Legislature in year 2021



	2021	2020	2019	2018	
370000 DEPARTMENT OF ENVIRONMENTAL PROTECT	TION				
370000 - 20 - 2 - 044001 DRINKING WATER REVOLVING	LOAN TRUST FUND				
000500 INTEREST	8.63	534.56	.00	.00	
000700 US GRANTS	39,691,376.00	46,339,632.20	31,550,390.00	26,735,310.00	
001202 PENALTIES	450.00	436.66	.00	.00	
001500 TRANSFERS	30,522,800.00	10,982,480.00	6,400,000.00	6,028,600.00	
001800 REFUNDS	.00	.00	.00	.00	
002000 SALE OF INVESTMENTS	119,625,000.00	118,132,000.00	120,208,000.00	45,961,000.00	
002300 REPAYMENT OF LOANS	85,572,600.95	43,523,749.99	37,984,321.19	36,371,219.43	
Total Revenues for Fund 044001	275,412,235.58	218,978,833.41	196,142,711.19	115,096,129.43	
370000 - 20 - 2 - 348014 FL FOREVER NON-BOND FUNI	DING SOURCES				
000100 FEES	300.00	.00	.00	.00	
000500 INTEREST	3,525.67	4,882.19	3,047.83	2,712.85	
001500 TRANSFERS	.00	29,000,000.00	85,000,000.00	.00	
001800 REFUNDS	31,205.00	42,550.00	.00	3,669,584.15	
001801 REIMBURSEMENTS	.00	.00	.00	269,928.29	
002000 SALE OF INVESTMENTS	95,803,646.82	67,403,704.89	34,640,378.79	57,083,310.49	
002100 LAND SALES OR LEASES	.00	.00	.00	15,000.00	
Total Revenues for Fund 348014	95,838,677.49	96,451,137.08	119,643,426.62	61,040,535.78	
370000 - 20 - 2 - 348020 FL FOREVER SERIES 2009 ISSUE 3 - BUILD AMERICA					
001800 REFUNDS	.00	.00	2,500.00	.00	
002000 SALE OF INVESTMENTS	470,338.59	388,828.04	74,488.23	4,410,985.93	
Total Revenues for Fund 348020	470,338.59	388,828.04	76,988.23	4,410,985.93	

	2021	2020	2019	2018
370000 DEPARTMENT OF ENVIRONMENTAL PROTEC	CTION			
370000 - 20 - 2 - 423001 LAND ACQUISITION TRUST FUND				
· · · · · · · · · · · · · · · · · · ·		00	E0 00	00
000400 MISCELLANEOUS RECEIPTS	.00	.00	50.00	.00
000500 INTEREST	1,273.16	849.64	125.66	.00
001500 TRANSFERS	10,728,197.35	2,436,268.58	6,005,309.54	6,042,410.79
001520 TRANSFERS - SUBJECT TO SERVICE	.00	2,790.60	7,720.35	.00
001600 DISTRIBUTION-TRANSFERS REQUIRE	1,310,969,439.95	940,195,640.09	865,464,506.60	825,128,127.78
001800 REFUNDS	116,361.99	213,781.92	12,258.20	13,278.28
001801 REIMBURSEMENTS	7.66	792.79	40.38	34.91
001903 SALES OF GOODS/SERVICES TO STA	25,037.26	15,000.00	10,000.00	20,000.00
002801 INSURANCE RECOVERIES - OTHER	5,922.21	666,856.93	29,281.96	.00
002900 SALE OF SURPLUS PROPERTY	.00	.00	6.56	12.87
003700 PRIOR YEAR WARRANT CANCELLATION	.00	.00	.00	3,309.53
Total Revenues for Fund 423001	1,321,846,239.58	943,531,980.55	871,529,299.25	831,207,174.16

430000 DEPARTMENT OF FINANCIAL SERVICES	2021	2020	2019	2018		
430000 - 20 - 2 - 123001 TOBACCO SETTLEMENT CL	FARING TRUST FUND	1				
001200 FINES, FORFEITURES, JUDGEMENTS	410,740,562.86	342,970,785.32	375,765,812.19	344,921,817.06		
001500 TRANSFERS	161,581,118.81	155,230,777.56	188,136,332.00	182,351,974.19		
002000 SALE OF INVESTMENTS	276,650,521.03	183,342,675.72	344,074,199.53	358,208,002.00		
Total Revenues for Fund 123001	848,972,202.70	681,544,238.60	907,976,343.72	885,481,793.25		
430000 - 71 - 2 - 720001 TREASURY CASH DEPOSIT	430000 - 71 - 2 - 720001 TREASURY CASH DEPOSIT TRUST FUND DFS					
002000 SALE OF INVESTMENTS	332,677,274.63	634,597,998.04	277,739,117.72	321,540,229.15		
002700 SECURITY/ESCROW DEPOSITS	689,996,539.44	782,940,603.83	293,508,895.93	378,904,732.79		
Total Revenues for Fund 720001	1,022,673,814.07	1,417,538,601.87	571,248,013.65	700,444,961.94		
430000 - 71 - 2 - 728001 TREASURER-INVESTMENT 1	RUST FUND DFS					
000500 INTEREST	143,323,598.36	314,445,623.98	181,616,994.57	134,840,381.31		
004000 OTHER NON OPERATING RECEIPTS	19,521,966,763.73	17,737,367,963.25	18,664,730,380.72	17,216,693,069.84		
Total Revenues for Fund 728001	19,665,290,362.09	18,051,813,587.23	18,846,347,375.29	17,351,533,451.15		
430000 - 73 - 2 - 155001 DEFERRED COMPENSATION	I TF					
000100 FEES	1,866,120.50	1,873,551.60	1,847,818.40	1,808,898.40		
000600 EMPLOYEE AND EMPLOYER CONTRIBU	114,903,130.13	114,046,876.96	111,765,209.75	107,625,546.59		
001800 REFUNDS	.00	492.13	2,758.73	5,920.53		
002000 SALE OF INVESTMENTS	9,982,016.87	2,177,466.04	40,592,244.05	21,978,465.37		
Total Revenues for Fund 155001	126,751,267.50	118,098,386.73	154,208,030.93	131,418,830.89		
430000 - 74 - 2 - 024001 AGENTS COUNTY LICENSE	TAX TF					
000300 TAXES	6,947,028.00	6,022,236.00	5,667,636.00	5,469,195.00		
Total Revenues for Fund 024001	6,947,028.00	6,022,236.00	5,667,636.00	5,469,195.00		
430000 - 74 - 2 - 385001 PRISON INDUSTRIES TRUST	FUND					
000400 MISCELLANEOUS RECEIPTS	381,023.09	466,011.00	596,227.07	545,925.41		
002000 SALE OF INVESTMENTS	285,856.69	405,550.98	491,032.71	833,964.04		
Total Revenues for Fund 385001	666,879.78	871,561.98	1,087,259.78	1,379,889.45		

	2021	2020	2019	2018
439000 DIVISION OF ACCOUNTING AND AUDITING				
439000 - 74 - 2 - 081001 CHILD SUPPORT CLEARING	G TRUST FUND B&F			
003700 PRIOR YEAR WARRANT CANCELLATIO	.00	.00	.00	69.72
004000 OTHER NON OPERATING RECEIPTS	12,295,315.11	13,628,660.85	13,938,475.68	14,727,177.88
Total Revenues for Fund 081001	12,295,315.11	13,628,660.85	13,938,475.68	14,727,247.60
439000 - 74 - 2 - 101001 COLL. INTERNAL REV. CLE	AR TF BANKG-ACCT/A	UD DIV		
000600 EMPLOYEE AND EMPLOYER CONTRIBU	410,668,841.28	429,949,184.14	427,787,605.01	477,292,041.99
Total Revenues for Fund 101001	410,668,841.28	429,949,184.14	427,787,605.01	477,292,041.99
439000 - 74 - 2 - 139001 CONSOLIDATED MISC. DED	OUC.CLEAR B&F ACCT	G/AUD DIV		
004000 OTHER NON OPERATING RECEIPTS	89,849,907.86	96,867,710.68	95,790,948.72	96,183,284.96
Total Revenues for Fund 139001	89,849,907.86	96,867,710.68	95,790,948.72	96,183,284.96
439000 - 74 - 2 - 139002 MISC. DEDUCT OPS ALTER	NATIVE RETIREMENT	PLAN		
004000 OTHER NON OPERATING RECEIPTS	20,932,899.31	13,589,276.93	13,138,112.62	13,397,689.34
Total Revenues for Fund 139002	20,932,899.31	13,589,276.93	13,138,112.62	13,397,689.34
439000 - 74 - 2 - 188001 ELECTRONIC FUNDS TRAN	SFER CLEARING TF/SI	ETTLEMENT		
004000 OTHER NON OPERATING RECEIPTS	101,780,700,703.70	94,337,478,059.58	88,117,699,879.62	84,737,617,892.30
Total Revenues for Fund 188001	101,780,700,703.70	94,337,478,059.58	88,117,699,879.62	84,737,617,892.30
439000 - 74 - 2 - 188002 FORGED WARRANTS/RECO	ONCILIATION			
004000 OTHER NON OPERATING RECEIPTS	64,222.83	243,895.55	99,560.70	389,442.36
Total Revenues for Fund 188002	64,222.83	243,895.55	99,560.70	389,442.36
439000 - 74 - 2 - 188003 ELECTRONIC FUNDS TRAN	SFER CLEARING TF/R	ETURNS		
004000 OTHER NON OPERATING RECEIPTS	921,476.60	517,112.35	379,468.19	466,655.89
Total Revenues for Fund 188003	921,476.60	517,112.35	379,468.19	466,655.89

	2021	2020	2019	2018			
439000 DIVISION OF ACCOUNTING AND AUDITING							
439000 - 74 - 2 - 274001 FED. TAX LEVY CLEARING TF E	139000 - 74 - 2 - 274001 FED. TAX LEVY CLEARING TF B&F ACCTG/AUD DIV						
003700 PRIOR YEAR WARRANT CANCELLATIO	.00	.00	365.51	737.92			
004000 OTHER NON OPERATING RECEIPTS	1,411,212.35	2,801,471.19	3,247,498.35	3,048,649.63			
Total Revenues for Fund 274001	1,411,212.35	2,801,471.19	3,247,863.86	3,049,387.55			
439000 - 74 - 2 - 323001 FLORIDA RETIREMENT CLEAR	ING TRUST FUND DE	S					
000600 EMPLOYEE AND EMPLOYER CONTRIBU	890,923,227.41	852,205,119.94	809,906,064.55	767,541,505.51			
Total Revenues for Fund 323001	890,923,227.41	852,205,119.94	809,906,064.55	767,541,505.51			
439000 - 74 - 2 - 370001 HOSPITAL INSURANCE TAX CL	EARING TRUST FUNI	O B & F					
000600 EMPLOYEE AND EMPLOYER CONTRIBU	144,710,811.03	143,464,922.64	140,565,115.84	139,605,359.65			
001800 REFUNDS	.00	.00	.00	74.59			
Total Revenues for Fund 370001	144,710,811.03	143,464,922.64	140,565,115.84	139,605,434.24			
439000 - 74 - 2 - 643001 SOCIAL SECURITY CLEARING TRUST FUND B&F-DIV A/A							
000600 EMPLOYEE AND EMPLOYER CONTRIBU	578,085,852.34	585,214,612.66	573,316,482.10	570,202,583.63			
001803 SOCIAL SECURITY CLEARING TF RE	321,037.01	.00	.00	.00			
Total Revenues for Fund 643001	578,406,889.35	585,214,612.66	573,316,482.10	570,202,583.63			

480000 DEPARTMENT OF EDUCATION	2021	2020	2019	2018	
400000 BEI / IKKI MEKT OF EBOO/KIOK					
480000 - 20 - 2 - 004001 LOTTERY CAPITAL OUTLAY	& DEBT SERVICE TF				
001500 TRANSFERS	174,536,261.06	217,217,292.31	232,514,425.42	305,522,458.03	
002000 SALE OF INVESTMENTS	.00	276,083.01	863,162.37	5,730,126.16	
Total Revenues for Fund 004001	174,536,261.06	217,493,375.32	233,377,587.79	311,252,584.19	
480000 - 20 - 2 - 071001 DIV.OF UNIV CAPITAL IMPROVEMENT FEE TF BOR					
000100 FEES	59,413,564.70	60,473,126.67	58,546,818.96	58,323,678.62	
001800 REFUNDS	.00	.00	.00	.00	
002000 SALE OF INVESTMENTS	47,011,549.48	65,813,291.05	64,242,548.50	52,951,623.23	
Total Revenues for Fund 071001	106,425,114.18	126,286,417.72	122,789,367.46	111,275,301.85	
480000 - 20 - 2 - 178001 EDUCATIONAL ENHANCEME	NT TRUST FUND DOE	& BOR			
001200 FINES, FORFEITURES, JUDGEMENTS	21,121.38	69,513.53	111,234.85	98,503.02	
001204 RESTITUTION	697.03	.00	115.07	2,346.98	
001500 TRANSFERS	2,257,433,658.41	1,863,146,632.33	1,921,053,889.99	1,762,651,813.93	
001510 TRANSFER OF FEDERAL FUNDS	109,320.37	449,166.43	.00	.00	
001632 TRANSFER FROM SLOT MACHINE REV	168,162,099.46	157,070,862.15	202,600,000.00	194,000,000.00	
001800 REFUNDS	2,854,091.58	4,110,561.47	1,684,297.67	796,911.92	
002000 SALE OF INVESTMENTS	2,166,000,958.11	2,084,024,632.11	2,172,721,522.31	1,980,441,454.50	
003700 PRIOR YEAR WARRANT CANCELLATIO	1,485,269.01	424,290.50	139,801.25	147,058.25	
003800 12 MONTH OLD WARRANTS (12 MO V	64,541.75	171,064.63	467,885.00	485,999.83	
Total Revenues for Fund 178001	4,596,131,757.10	4,109,466,723.15	4,298,778,746.14	3,938,624,088.43	
480000 - 20 - 2 - 543001 STATE SCHOOL TRUST FUN	D DOF				
000100 FEES	1,200.00	1,200.00	.00	.00	
000115 ROYALTIES	521,292.96	585,455.00	546,782.99	490,174.67	
001200 FINES, FORFEITURES, JUDGEMENTS	921,014.16	924,970.70	998,855.44	1,101,877.90	
002000 SALE OF INVESTMENTS	274,131,801.30	174,500,000.00	119,000,065.00	134,731,086.00	
002100 LAND SALES OR LEASES	14,765,000.00	.00	.00	.00	
003600 UNCLAIMED PROPERTY RECEIPTS	328,586,673.98	144,005,189.80	218,812,908.04	178,490,661.82	
Total Revenues for Fund 543001	618,926,982.40	320,016,815.50	339,358,611.47	314,813,800.39	

Trust Funds Exempt from Automatic Termination

Revenues for the Fiscal Years Ended June 30

	2021	2020	2019	2018		
480000 DEPARTMENT OF EDUCATION						
480000 - 20 - 2 - 555001 PUB EDUC CAPITAL OUTLAY	V & DEBT SERVICE TE	DOF				
000300 TAXES	640,970,474.05	638,212,734.37	642,121,312.24	640,665,681.70		
000505 INTEREST SUBSIDY (BAB)	.00	2,428,552.08	11,605,599.80	11,690,472.24		
001600 DISTRIBUTION-TRANSFERS REQUIRE	138,921,758.48	143,930,655.52	154,135,240.82	148,912,906.45		
001607 COMMUNICATIONS SERVICES TAX TR	329,740,152.59	333,577,673.80	352,763,338.86	364,146,313.37		
001800 REFUNDS	5,385,159.68	.00	.00	2,261,662.60		
002000 SALE OF INVESTMENTS	1,971,578,416.15	2,029,113,864.02	2,227,518,381.07	2,329,780,386.73		
002200 SALE OF BONDS/REVENUE CERTIFIC	.00	.00	125,046,471.00	.00		
Total Revenues for Fund 555001	3,086,595,960.95	3,147,263,479.79	3,513,190,343.79	3,497,457,423.09		
480000 - 20 - 2 - 612001 SCH/DIST & COM COLL DIST CAP OUTLAY &DEPT SER TF						
001500 TRANSFERS	126,908,604.00	126,685,822.00	125,369,670.00	126,342,607.00		
002000 SALE OF INVESTMENTS	122,627,444.65	130,509,954.08	126,228,945.21	127,655,631.62		
Total Revenues for Fund 612001	249,536,048.65	257,195,776.08	251,598,615.21	253,998,238.62		

	2021	2020	2019	2018
489000 FLORIDA SCHOOL FOR THE DEAF AND THE BLI	ND			
489000 - 20 - 2 - 555002 PUB ED CAP OUTLAY & DEBT S	V ESDB			
409000 - 20 - 2 - 555002 PUB ED CAP OUTLAT & DEBT 5	A LODD			
001500 TRANSFERS	6,627,387.36	2,107,057.32	5,352,940.31	8,518,777.44
001800 REFUNDS	.00	.00	.00	.00
003700 PRIOR YEAR WARRANT CANCELLATIO	.00	3,547.00	.00	.00
Total Revenues for Fund 555002	6,627,387.36	2,110,604.32	5,352,940.31	8,518,777.44

Trust Funds Exempt from Automatic Termination

Revenues for the Fiscal Years Ended June 30

550000 D	DEPARTMENT OF TRANSPORTATION	2021	2020	2019	2018
EE0000	10 - 2 - 540001 STATE TRANSPORTATION T	E DOT			
	FEES	30,937,924.52	27,327,954.10	16,757,806.44	33,453,870.27
	OUTDOOR ADVERTISING FEES	1,396,253.50	1,424,079.70	1,440,516.57	1,522,967.15
	ROYALTIES	9,141.81	15,440.11	21,008.34	55,190.49
	LICENSES	13,425,508.44	12,861,480.75	13,006,139.99	12,199,984.74
	INTEREST	1,252,616.86	7,123,040.67	965,425.76	770,386.91
	U S GRANTS	2,035,668,523.85	2,080,145,974.88	2,330,559,438.35	2,506,251,300.00
	FEDERAL ARRA GRANTS	.00	.00	.00	154,893.30
	DONATIONS/CONTRIBUTIONS GIVEN	18,136,981.39	14,612,971.85	24,094,088.04	19,555,429.05
	FINES, FORFEITURES, JUDGEMENTS	211,391.21	188,401.56	368,530.10	361,904.56
	RESTITUTION	1,287,420.96	886,928.00	679,863.73	855,986.83
	TRANSFERS	4,645,766,683.32	4,733,291,310.42	4,123,245,575.33	3,954,394,430.05
	TRANSFER OF FEDERAL FUNDS	120,400,201.59	95,437,066.42	67,632,461.15	4,222,212.11
	TRANSFERS - SUBJECT TO SERVICE	10,230,357.40	8,400,724.07	9,720,458.90	8,828,454.18
	REFUNDS	3,165,073.38	6,450,664.83	6,219,528.48	10,055,528.71
	REIMBURSEMENTS	596,538,526.63	591,159,131.50	956,837,024.11	932,624,091.71
001903	SALES OF GOODS/SERVICES TO STA	983.20	3,229.00	119,595.40	14,492,487.67
001904	SALE OF GOODS OUTSIDE STATE GO	12,352,412.55	15,373,249.73	12,107,991.55	14,691,416.06
001905	SALE OF SERVICES OUTSIDE STATE	5,482,827.68	15,889,149.31	4,452,161.39	119,098.89
002000	SALE OF INVESTMENTS	4,480,000,000.00	4,728,000,000.00	4,562,000,000.00	4,327,000,000.00
002100	LAND SALES OR LEASES	23,736,565.29	30,632,857.26	27,716,301.35	28,427,609.33
002200	SALE OF BONDS/REVENUE CERTIFIC	152,000,000.00	150,000,000.00	.00	.00
002300	REPAYMENT OF LOANS	4,937,694.08	5,027,052.60	1,805,064.50	1,499,999.00
002500	COLLECTIONS OF FEDERAL AND/OR	1,323,834.83	1,170,754.46	1,206,479.20	1,090,767.89
002700	SECURITY/ESCROW DEPOSITS	1,729,549.17	2,618,462.15	1,548,940.44	1,966,369.62
002800	INSURANCE RECOVERIES-FIRE LOSS	.00	.00	.00	.00
002801	INSURANCE RECOVERIES - OTHER	171,881.52	410,251.14	501,374.79	447,557.80
002900	SALE OF SURPLUS PROPERTY	.00	1,000.00	1,961.88	11,575.49
003600	UNCLAIMED PROPERTY RECEIPTS	71,271.32	25,166.62	.00	2,511.49
003700	PRIOR YEAR WARRANT CANCELLATIO	1,060,026.33	199,161.00	595,984.10	175,252.73
003800	12 MONTH OLD WARRANTS (12 MO V	10,376.95	202,993.03	822.07	30,144.72
	OTHER NON OPERATING RECEIPTS	.00	.00	.00	6,567,958.89
	TENANT BROKER COMMISSIONS	.00	334,079.39	334,079.40	.00
Total Rev	venues for Fund 540001	12,161,304,027.78	12,529,212,574.55	12,163,938,621.36	11,881,829,379.64

	2021	2020	2019	2018
550000 DEPARTMENT OF TRANSPORTATION				
550000 - 20 - 2 - 586001 RIGHT-OF-WAY ACQUISITION	/BRIDGE CONSTRUCT	ION TF		
001500 TRANSFERS	328,946,186.00	318,000,000.00	313,400,000.00	333,177,694.68
001800 REFUNDS	134,270.81	1,684.33	.00	.00
002000 SALE OF INVESTMENTS	367,309,000.00	257,333,626.71	326,280,000.00	335,912,000.00
003700 PRIOR YEAR WARRANT CANCELLATIO	147,610.00	828.13	.00	.00
Total Revenues for Fund 586001	696,537,066.81	575,336,139.17	639,680,000.00	669,089,694.68
550000 - 20 - 2 - 586015 ROW ACQUISITION & BRIDGE	CONSTRUCTION 201	7A		
000500 INTEREST	.00	.00	.00	1,981.06
002200 SALE OF BONDS/REVENUE CERTIFIC	.00	.00	.00	302,000,000.00
Total Revenues for Fund 586015	.00	.00	.00	302,001,981.06
550000 - 20 - 2 - 586016 ROW ACQUISITION & BRIDGE	CONSTRUCTION 2018	BA		
002000 SALE OF INVESTMENTS	.00	.00	60,005,372.01	47,998,000.00
002200 SALE OF BONDS/REVENUE CERTIFIC	.00	.00	.00	107,900,424.00
Total Revenues for Fund 586016	.00	.00	60,005,372.01	155,898,424.00
550000 - 20 - 2 - 586017 ROW ACQUISITION & BRIDGE	CONSTRUCTION 2018	3B		
002000 SALE OF INVESTMENTS	.00	.00	264,140,873.32	.00
002200 SALE OF BONDS/REVENUE CERTIFIC	.00	.00	264,099,576.00	.00
Total Revenues for Fund 586017	.00	.00	528,240,449.32	.00
550000 - 20 - 2 - 586018 ROW ACQUISITION & BRIDGE	CONSTRUCTION 2019	9B		
002000 SALE OF INVESTMENTS	.00	198,091,645.58	.00	.00
002200 SALE OF BONDS/REVENUE CERTIFIC	.00	198,000,000.00	.00	.00
Total Revenues for Fund 586018	.00	396,091,645.58	.00	.00
550000 - 20 - 2 - 586019 ROW ACQUISITION & BRIDGE	CONSTRUCTION 2020	0A		
002000 SALE OF INVESTMENTS	54,886,022.73	.00	.00	.00
002200 SALE OF BONDS/REVENUE CERTIFIC	200,000,000.00	.00	.00	.00
Total Revenues for Fund 586019	254,886,022.73	.00	.00	.00

	2021	2020	2019	2018		
550000 DEPARTMENT OF TRANSPORTATION						
550000 - 50 - 2 - 324001 TURNPIKE RENEWAL & REPLACEMENT TRUST FUND DOT						
001500 TRANSFERS	101,593,008.00	131,895,000.00	95,580,000.00	105,000,000.00		
001800 REFUNDS	15,661.32	.00	.00	.00		
002000 SALE OF INVESTMENTS	142,231,000.00	118,568,000.00	109,107,000.00	48,416,000.00		
Total Revenues for Fund 324001	243,839,669.32	250,463,000.00	204,687,000.00	153,416,000.00		
550000 - 50 - 2 - 326001 TURNPIKE GENERAL RESER	VE TRUST FUND DOT					
000100 FEES	1,184,151.54	101,903.10	106,048.21	67,984.43		
000120 TOLLS AND ADMISSIONS	760.32	4,900.14	3,656.69	3,825.20		
000500 INTEREST	15,293.28	11.91	391.95	3,088.89		
001101 DONATIONS/CONTRIBUTIONS GIVEN	149,413.74	2,717.92	37,416.56	225,708.78		
001200 FINES, FORFEITURES, JUDGEMENTS	420,102.26	550,677.27	100,334.92	69,125.42		
001500 TRANSFERS	269,400,660.65	166,376,047.58	273,986,715.93	.00		
001800 REFUNDS	154,505.11	712,114.11	846,479.66	722,969.32		
001801 REIMBURSEMENTS	1,918,691.24	3,179,915.44	1,044,421.31	1,371,591.95		
001904 SALE OF GOODS OUTSIDE STATE GO	.00	500.21	2,202.87	7,683.06		
002000 SALE OF INVESTMENTS	1,109,620,000.00	987,006,000.00	824,624,000.00	792,557,000.00		
002100 LAND SALES OR LEASES	1,322,382.23	5,619,716.87	8,264,163.70	9,702,596.23		
002102 CONCESSIONS	7,980,921.77	6,944,172.39	7,947,127.26	8,304,517.30		
002700 SECURITY/ESCROW DEPOSITS	.00	9,936.90	1,350.00	23,100.00		
002801 INSURANCE RECOVERIES - OTHER	.00	600.00	.00	.00		
003000 RECEIPTS FROM SBA-EXCLUDING	623,379,337.72	629,262,759.39	689,918,033.61	671,151,937.67		
003600 UNCLAIMED PROPERTY RECEIPTS	9,453.87	.00	.00	.00		
Total Revenues for Fund 326001	2,015,555,673.73	1,799,771,973.23	1,806,882,342.67	1,484,211,128.25		
550000 - 50 - 2 - 340022 TURNPIKE BOND CONSTRUC	CTION TF 2018A					
002000 SALE OF INVESTMENTS	.00	48,890,656.66	182,713,010.71	.00		
002200 SALE OF BONDS/REVENUE CERTIFIC	.00	.00	321,273,705.22	.00		
Total Revenues for Fund 340022	.00	48,890,656.66	503,986,715.93	.00		
550000 - 50 - 2 - 340023 TURNPIKE BOND CONSTRUC	CTION TF 2019B					
002000 SALE OF INVESTMENTS	69,182,313.41	117,485,390.92	.00	.00		
002200 SALE OF BONDS/REVENUE CERTIFIC	.00	184,449,072.43	.00	.00		
Total Revenues for Fund 340023	69,182,313.41	301,934,463.35	.00	.00		
550000 - 50 - 2 - 340024 TURNPIKE BOND CONSTRUC	CTION TF 2020B					
002000 SALE OF INVESTMENTS	200,218,347.24	.00	.00	.00		
002200 SALE OF BONDS/REVENUE CERTIFIC	200,000,000.00	.00	.00	.00		
Total Revenues for Fund 340024	400,218,347.24	.00	.00	.00		

Trust Funds Exempt from Automatic Termination

Revenues for the Fiscal Years Ended June 30

720000 DEPARTMENT OF MANAGEMENT SERVICES	2021	2020	2019	2018
700000 00 0 F20000 DOLLOF AND FIREFIGUEEDO		40		
720000 - 20 - 2 - 532002 POLICE AND FIREFIGHTERS 001620 DISTRIBUTIONS - SUBJECT TO SER	206,032,814.42	201,354,698.89	188,671,208.65	174,281,579.38
002000 SALE OF INVESTMENTS	203,396,000.00	202,125,000.00	177,766,000.00	168,668,000.00
Total Revenues for Fund 532002	409,428,814.42	403,479,698.89	366,437,208.65	342,949,579.38
720000 - 60 - 2 - 313001 FLORIDA FACILITIES POOL (CLEARING TRUST FU	ND DMS		
002101 RENT	.00	.00	.00	7,516.47
002103 RENT FROM STATE AGENCIES	99,936,377.85	97,629,100.73	99,425,118.50	99,643,827.62
Total Revenues for Fund 313001	99,936,377.85	97,629,100.73	99,425,118.50	99,651,344.09
720000 - 73 - 2 - 309001 FLORIDA RETIREMENT SYS	TEM TRUST FUND DN	/IS		
000600 EMPLOYEE AND EMPLOYER CONTRIBU	1,629,584.86	1,528,205.68	4,860,649.86	1,286,406.32
001500 TRANSFERS	73,497,314.72	73,669,176.37	69,931,932.66	62,502,937.28
001800 REFUNDS	513,906.50	217,058.82	301,349.32	283,691.56
002000 SALE OF INVESTMENTS	11,419,813,000.00	10,836,080,000.00	10,350,030,000.00	9,801,432,000.00
003700 PRIOR YEAR WARRANT CANCELLATIO	369,845.15	332,407.96	404,303.48	381,210.55
003800 12 MONTH OLD WARRANTS (12 MO V	2,105,996.16	2,033,031.05	1,758,047.55	1,585,914.31
Total Revenues for Fund 309001	11,497,929,647.39	10,913,859,879.88	10,427,286,282.87	9,867,472,160.02
720000 - 73 - 2 - 345001 FL RETIREMENT SYS PRESE	RVATION OF BENEFI	TS T F		
000600 EMPLOYEE AND EMPLOYER CONTRIBU	3,349,765.61	2,934,532.65	2,549,688.39	2,336,664.05
Total Revenues for Fund 345001	3,349,765.61	2,934,532.65	2,549,688.39	2,336,664.05
720000 - 73 - 2 - 515002 SENIOR MANAGEMENT SER	VICE OPTIONAL ANN	TY PRG DMS		
000600 EMPLOYEE AND EMPLOYER CONTRIBU	255,216.67	285,676.36	310,833.08	479,127.73
001800 REFUNDS	.00	.00	.00	.00
002000 SALE OF INVESTMENTS	35,000.00	.00	25,000.00	56,000.00
Total Revenues for Fund 515002	290,216.67	285,676.36	335,833.08	535,127.73
720000 - 73 - 2 - 517001 OPTIONAL RETIREMENT PR	OGRAM TRUST FUND	DMS		
000600 EMPLOYEE AND EMPLOYER CONTRIBU	290,606,641.14	287,458,929.54	276,177,792.97	257,646,778.80
001800 REFUNDS	58.70	5,000.00	.00	.00
002000 SALE OF INVESTMENTS	278,161,000.00	264,975,000.00	251,310,000.00	244,932,000.00
Total Revenues for Fund 517001	568,767,699.84	552,438,929.54	527,487,792.97	502,578,778.80

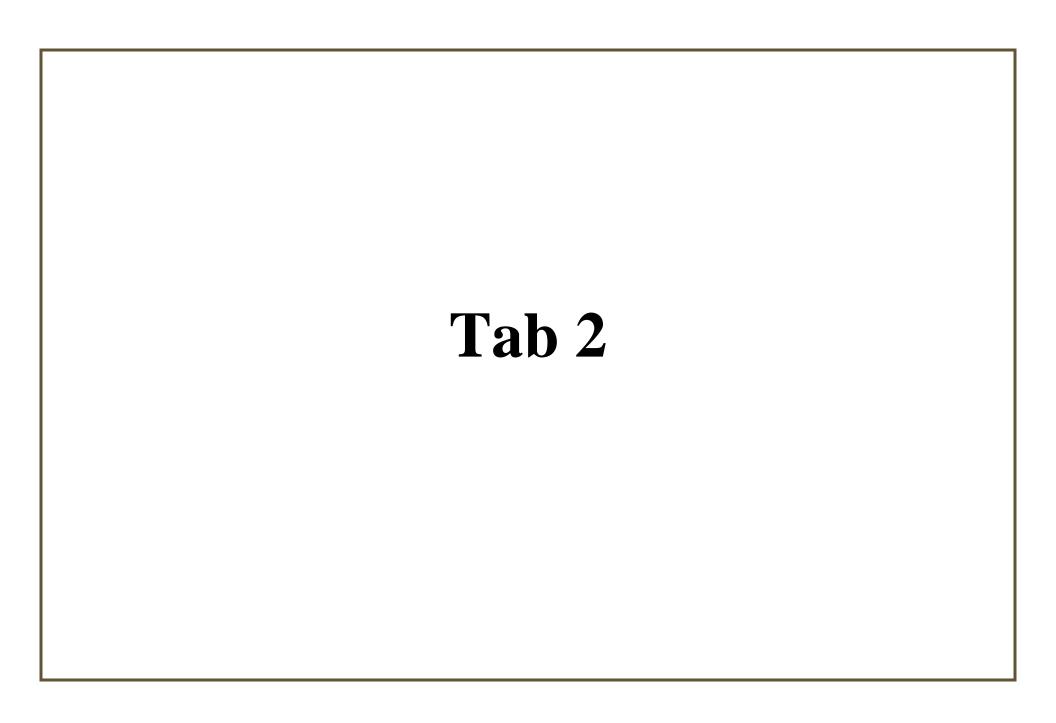
720000 DEPARTMENT OF MANAGEMENT SERVICES	2021	2020	2019	2018
	= 0.15015.V =5.10= 5.1	INID D140		
720000 - 73 - 2 - 583001 RETIREE HEALTH INSURANC			407.450.45	200 070 02
000600 EMPLOYEE AND EMPLOYER CONTRIBU	129,446.61	91,322.24	107,456.15	302,978.23
001800 REFUNDS	23,583.99	51.75	4,235.65	.00
002000 SALE OF INVESTMENTS 003700 PRIOR YEAR WARRANT CANCELLATIO	514,371,000.00 10,653.25	504,400,000.00 7,615.96	490,680,000.00 .00	477,659,800.00 .00
Total Revenues for Fund 583001	514,534,683.85	7,615.96 504,498,989.95	.00 490,791,691.80	.00 477,962,778.23
Total Revenues for Fund 503001	514,534,663.65	504,490,969.95	490,791,091.00	477,962,776.23
720000 - 73 - 2 - 667002 STATE EMPLOYEES LIFE INS	URANCE TRUST FUN	D DMS		
000600 EMPLOYEE AND EMPLOYER CONTRIBU	36,637,984.12	34,919,278.11	33,474,941.45	32,176,775.70
001202 PENALTIES	.00	.00	.00	114,000.00
002000 SALE OF INVESTMENTS	35,100,000.00	35,420,000.00	28,680,000.00	33,840,000.00
003700 PRIOR YEAR WARRANT CANCELLATIO	761.32	567.85	198.11	328.59
Total Revenues for Fund 667002	71,738,745.44	70,339,845.96	62,155,139.56	66,131,104.29
720000 - 73 - 2 - 668003 STATE EMPLOYEES HEALTH	INCLIDANCE TOLICT	ELIND DMC		
000500 INTEREST	.00	פואם שאט- 00.	.00	486.00
000600 EMPLOYEE AND EMPLOYER CONTRIBU	2,569,466,341.92	2,511,383,308.80	2,371,611,151.28	2,296,566,216.16
001202 PENALTIES	4,659,444.66	19,731,063.69	16,193,104.82	81,307.33
001500 TRANSFERS	20,620,000.00	21,670,000.00	23,170,000.00	24,600,000.00
001800 REFUNDS	27,881,712.25	18,354,155.39	44,302,858.73	28,028,159.36
001801 REIMBURSEMENTS	174,343,263.26	207,053,244.14	113,553,670.82	122,523,902.95
002000 SALE OF INVESTMENTS	1,894,430,000.00	1,409,530,000.00	1,443,800,000.00	1,584,842,000.00
003700 PRIOR YEAR WARRANT CANCELLATIO	73,908.71	18,950.69	14,491.32	12,610.28
004700 REPAYMENT OF REVOLVING FUNDS	.00	.00	.00	2,000.00
Total Revenues for Fund 668003	4,691,474,670.80	4,187,740,722.71	4,012,645,276.97	4,056,656,682.08
720000 - 73 - 2 - 671002 STATE EMPLOYEES DISABIL				
000600 EMPLOYEE AND EMPLOYER CONTRIBU	564,852.96	562,353.06	551,024.85	541,218.68
Total Revenues for Fund 671002	564,852.96	562,353.06	551,024.85	541,218.68
720000 - 73 - 2 - 705001 FRS CONTRIBUTIONS CLEAR	RING TF			
000600 EMPLOYEE AND EMPLOYER CONTRIBU	5,633,573,980.26	5,127,372,005.49	4,839,396,108.55	4,502,220,566.96
001800 REFUNDS	.00	.00	.00	.00
002000 SALE OF INVESTMENTS	.00	11,500,000.00	.00	.00
Total Revenues for Fund 705001	5,633,573,980.26	5,138,872,005.49	4,839,396,108.55	4,502,220,566.96

730000 DEPARTMENT OF REVENUE	2021	2020	2019	2018
730000 DEPARTMENT OF REVENUE				
730000 - 20 - 2 - 166001 DOCUMENTARY STAMP TAX	CLEARING TRUST FU	IND		
000314 DOCUMENTARY STAMP TAX	4,082,822,037.93	2,874,887,657.95	2,651,065,627.20	2,510,019,381.02
001800 REFUNDS	1,039,687.57	85,958.31	79,184.81	199,029.68
003700 PRIOR YEAR WARRANT CANCELLATIO	.00	.00	.00	2,500.43
004000 OTHER NON OPERATING RECEIPTS	42,177,287.03	37,723,699.11	38,711,032.21	35,102,982.10
Total Revenues for Fund 166001	4,126,039,012.53	2,912,697,315.37	2,689,855,844.22	2,545,323,893.23
730000 - 20 - 2 - 319001 FUEL TAX COLLECTION TRU	ST FUND			
000300 TAXES	2,180,257,438.99	2,206,169,534.48	2,169,317,676.78	2,081,203,588.53
000318 AVIATION FUEL TAX	12,970,245.71	17,217,118.29	19,938,555.14	20,775,238.91
000331 STATE COMP. ENHANCED TRANSPORT	697,807,473.57	627,218,361.57	785,111,238.32	750,318,134.89
001800 REFUNDS	100,360.06	98,765.46	967,272.20	91,658.52
003700 PRIOR YEAR WARRANT CANCELLATIO	54,184.62	29,720.89	32,591.20	.00
Total Revenues for Fund 319001	2,891,189,702.95	2,850,733,500.69	2,975,367,333.64	2,852,388,620.85
730000 - 20 - 2 - 492002 MOTOR VEHICLE WARRANT	Y TRUST FUND DOR			
000100 FEES	2,997,437.65	2,383,891.40	2,471,265.30	2,550,399.41
001500 TRANSFERS	118.00	328.00	700.00	702.00
001800 REFUNDS	14,157.14	32,620.00	8,375.95	8,508.00
Total Revenues for Fund 492002	3,011,712.79	2,416,839.40	2,480,341.25	2,559,609.41
730000 - 20 - 2 - 494001 MOTOR VEHICLE RENTAL SU	JRCHARGE CLEARING	F TF DOR		
000110 RENTAL CAR SURCHARGE	115,068,559.92	162,138,591.37	178,678,152.28	173,975,683.68
001800 REFUNDS	3,473,821.21	16,247,070.85	16,818,571.07	15,812,437.66
Total Revenues for Fund 494001	118,542,381.13	178,385,662.22	195,496,723.35	189,788,121.34
730000 - 20 - 2 - 508001 OIL AND GAS TAX TRUST FU	ND DOR			
000300 TAXES	1,213,063.34	1,770,300.44	2,902,294.21	2,281,134.84
001800 REFUNDS	.00	.00	.00	40.00
Total Revenues for Fund 508001	1,213,063.34	1,770,300.44	2,902,294.21	2,281,174.84
730000 - 20 - 2 - 544001 POLLUTANT TAX CLEARING	TRUST FUND DOR			
000300 TAXES	257,055,097.00	266,077,253.67	289,354,756.57	274,217,624.60
001800 REFUNDS	2,807.92	167,940.37	3,441.09	1,369,623.53
Total Revenues for Fund 544001	257,057,904.92	266,245,194.04	289,358,197.66	275,587,248.13

730000 DEPARTMENT OF REVENUE	2021	2020	2019	2018
730000 DEPARTMENT OF REVENUE				
730000 - 20 - 2 - 636001 SEVERANCE TAX SOLID MIN	ERAL TRUST FUND DO)R		
000100 FEES	1,911,974.50	1,962,442.17	2,144,717.58	6,204,607.27
000300 TAXES	28,283,275.58	27,108,341.73	32,238,086.67	34,215,675.29
001800 REFUNDS	87.41	.00	214,314.03	180.11
Total Revenues for Fund 636001	30,195,337.49	29,070,783.90	34,597,118.28	40,420,462.67
730000 - 20 - 2 - 645002 SOLID WASTE MANAGEMEN	T CI FARING TRUST FI	IND DOB		
000100 FEES	32,039,547.45	30,990,754.64	32,091,635.15	31,171,690.82
000300 TAXES	3,979,765.77	5,745,559.00	6,678,553.10	6,578,118.92
001800 REFUNDS	6,857.35	129,489.46	20,036.83	14,723.06
005000 SUSPENSE	18,825,708.20	5,926,708.04	17,883,365.33	22,433,892.91
Total Revenues for Fund 645002	54,851,878.77	42,792,511.14	56,673,590.41	60,198,425.71
730000 - 20 - 2 - 733001 DEPT OF REVENUE PREMIU		200 704 240 70		000 101 011 00
000316 INSURANCE PREMIUM TAX	1,103,304,286.89	893,724,243.78	879,030,383.37	820,424,644.92
001800 REFUNDS	3,342,309.16	1,791,306.77	3,188,429.46	815,017.69
Total Revenues for Fund 733001	1,106,646,596.05	895,515,550.55	882,218,812.83	821,239,662.61
730000 - 71 - 2 - 625002 SECURITY DEPOSITS TRUST	FUNDADMIN DIV-HSM	V/DOR		
002700 SECURITY/ESCROW DEPOSITS	41,174.43	133,944.96	62,427.18	76,287.35
Total Revenues for Fund 625002	41,174.43	133,944.96	62,427.18	76,287.35
730000 - 74 - 2 - 081002 CHILD SUPPORT CLEARING	TRUST FUND DOR			
001500 TRANSFERS	770,169.00	2,241,987.00	2,241,987.00	2,241,987.00
001800 REFUNDS	900.00	1,140.00	2,586.71	7,997.40
005900 CLIENT DEPOSITS	311,653,996.20	313,928,507.56	131,584,747.18	140,992,362.57
Total Revenues for Fund 081002	312,425,065.20	316,171,634.56	133,829,320.89	143,242,346.97
730000 - 74 - 2 - 144001 REVENUE SHARING TRUST	FUND FOR COUNTIES			
001500 TRANSFERS	40,000,000.00	50,000,000.00	50,000,000.00	50,000,000.00
001600 DISTRIBUTION-TRANSFERS REQUIRE	551,304,721.49	487,488,999.35	514,535,469.46	487,100,483.58
001612 CIGARETTE TAX	6,406,872.39	6,382,014.96	6,874,345.27	7,027,447.71
Total Revenues for Fund 144001	597,711,593.88	543,871,014.31	571,409,814.73	544,127,931.29

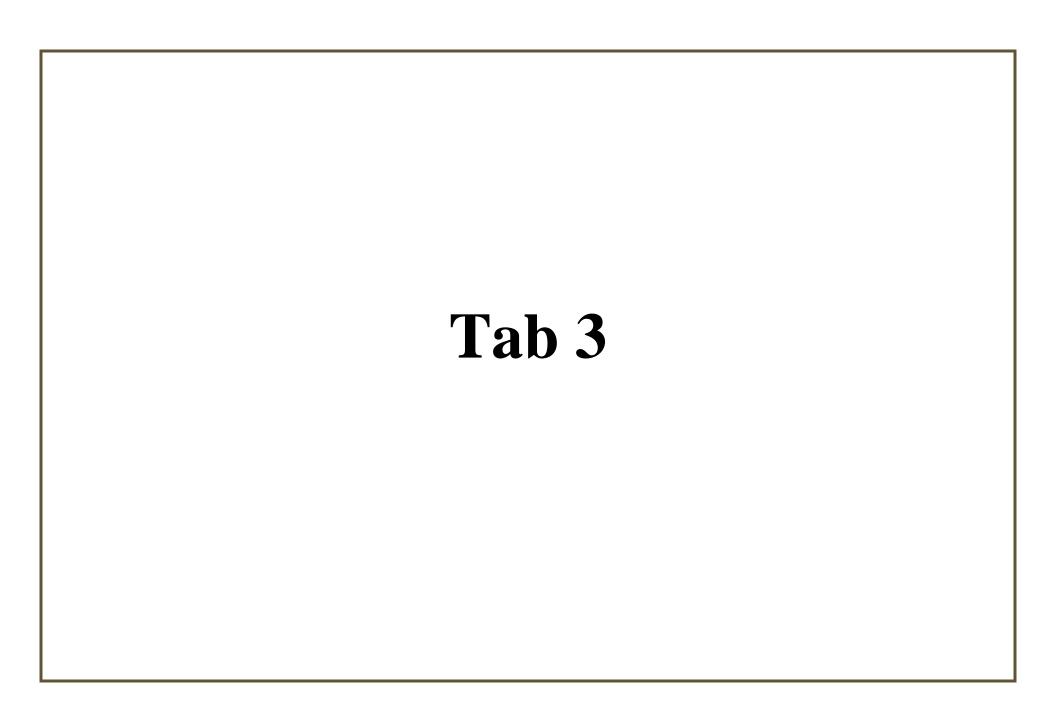
	2021	2020	2019	2018
730000 DEPARTMENT OF REVENUE				
730000 - 74 - 2 - 448001 LOCAL OPTION FUEL TAX TI	F-COLL & ENFORCEME	ENT DOR		
001500 TRANSFERS	2,895,487.71	1,826,843.30	3,109,385.62	2,637,045.36
004000 OTHER NON OPERATING RECEIPTS	882,095,857.81	891,138,713.45	930,407,691.21	913,773,859.71
Total Revenues for Fund 448001	884,991,345.52	892,965,556.75	933,517,076.83	916,410,905.07
730000 - 74 - 2 - 455001 LOCAL GOV HALF-CENT SAI	ES TAX CLEAR TF DO	R		
001512 TR FROM SALES TAX/LOCAL 1/2 CE	2,264,777,755.22	2,032,711,836.54	2,178,709,660.88	2,087,575,013.02
001607 COMMUNICATIONS SERVICES TAX TR	50,836,414.61	56,251,376.64	60,206,945.95	64,678,625.80
Total Revenues for Fund 455001	2,315,614,169.83	2,088,963,213.18	2,238,916,606.83	2,152,253,638.82
730000 - 74 - 2 - 459002 DISCRETIONARY SALES SUF	RTAX CLEARING TF DO	OR .		
001607 COMMUNICATIONS SERVICES TAX TR	71,254,312.69	72,420,236.05	61,850,570.72	58,174,104.86
004000 OTHER NON OPERATING RECEIPTS	4,382,641,193.09	3,879,241,794.97	3,459,743,287.98	2,888,989,873.26
Total Revenues for Fund 459002	4,453,895,505.78	3,951,662,031.02	3,521,593,858.70	2,947,163,978.12
730000 - 74 - 2 - 460001 LOCAL OPTION TOURIST DE	VELOPMENT TF DOR			
001500 TRANSFERS	71,022.27	68,378.62	37,500.00	37,097.02
004000 OTHER NON OPERATING RECEIPTS	36,830,500.00	28,715,750.00	34,684,000.00	33,496,000.00
Total Revenues for Fund 460001	36,901,522.27	28,784,128.62	34,721,500.00	33,533,097.02
730000 - 74 - 2 - 465001 COMMUNICATIONS SERVICE	S TAX CL TRUST FUN	D		
000307 COMMUNICATIONS SERVICES TAX	1,012,700,421.17	1,036,257,776.21	1,040,378,995.54	1,100,020,262.39
001800 REFUNDS	45,943.25	48.20	20,270.01	29,520.64
Total Revenues for Fund 465001	1,012,746,364.42	1,036,257,824.41	1,040,399,265.55	1,100,049,783.03
730000 - 74 - 2 - 501001 REVENUE SHARING FOR MU	NICIPALITIES TF DOR			
001500 TRANSFERS	35,000,000.00	45,000,000.00	45,000,000.00	45,000,000.00
001600 DISTRIBUTION-TRANSFERS REQUIRE	454,323,560.38	413,955,699.41	438,251,653.47	420,949,510.16
003700 PRIOR YEAR WARRANT CANCELLATIO	16,744.97	10,386.76	240,123.28	.00
Total Revenues for Fund 501001	489,340,305.35	458,966,086.17	483,491,776.75	465,949,510.16
730000 - 74 - 2 - 662001 LOCAL COMM SVCS TAX CL	TF			
001607 COMMUNICATIONS SERVICES TAX TR	559,550,000.00	568,700,000.00	579,000,000.00	602,200,000.00
Total Revenues for Fund 662001	559,550,000.00	568,700,000.00	579,000,000.00	602,200,000.00
730000 - 74 - 2 - 777001 NINTH-CENT FUEL TAX TRU				
004000 OTHER NON OPERATING RECEIPTS	90,121,312.80	89,997,413.71	94,063,904.38	92,864,102.95
Total Revenues for Fund 777001	90,121,312.80	89,997,413.71	94,063,904.38	92,864,102.95
	PAGE 16 OF 17	7		

760000 DEPARTMENT OF HIGHWAY SAFETY AND N	2021 MOTOR VEHICLES	2020	2019	2018
760000 - 20 - 2 - 452001 LICENSE TAX COLLECTION	TF HSMV			
000200 LICENSES	18,001,000.00	17,310,000.00	17,591,172.63	17,500,000.00
Total Revenues for Fund 452001	18,001,000.00	17,310,000.00	17,591,172.63	17,500,000.00
760000 - 20 - 2 - 488001 MOTOR VEHICLE LICENSE	CLEARING TF-ADMIN	SER HSMV		
000100 FEES	630,350.00	.00	.00	.00
000200 LICENSES	1,813,643,391.75	1,625,323,576.74	1,521,455,659.17	1,492,326,291.58
001200 FINES, FORFEITURES, JUDGEMENTS	.00	.00	50,000.00	.00
001202 PENALTIES	14,378,576.45	12,202,298.52	14,206,987.35	13,238,983.86
001500 TRANSFERS	33,720.00	31,420.30	35,365.80	26,289.07
001800 REFUNDS	501,334.21	356,787.32	.00	.00
001903 SALES OF GOODS/SERVICES TO STA	44,788.70	29,920.40	26,294.90	42,548.95
003700 PRIOR YEAR WARRANT CANCELLATIO	.00	60.00	.00	1,550.00
Total Revenues for Fund 488001	1,829,232,161.11	1,637,944,063.28	1,535,774,307.22	1,505,635,663.46
760000 - 74 - 2 - 625002 SECURITY DEPOSITS TRUS	T FUNDADMIN DIV-HS	MV/DOR		
002700 SECURITY/ESCROW DEPOSITS	3,637,127.00	4,092,215.24	5,217,715.99	5,731,039.82
Total Revenues for Fund 625002	3,637,127.00	4,092,215.24	5,217,715.99	5,731,039.82
	2021	2020	2019	2018
TOTAL	196,660,602,877.58	182,780,821,581.60	175,689,263,544.73	167,225,904,441.15



Trust Funds Scheduled To TerminateDuring the period of September 1, 2021 through August 31, 2022

No Trust Funds scheduled for termination between September 1, 2021 and August 31, 2022



OLO - 310000 EXECUTIVE OFFICE OF THE GOVERNOR

L1	SF	FID	Fund Title
31	2	021	ADMINISTRATIVE TRUST FUND
31	2	191	EMERGENCY MANAGEMENT PREPAREDNESS AND ASSISTANCE TRUST FUND
31	2	261	FEDERAL GRANTS TRUST FUND
31	2	339	GRANTS AND DONATIONS TRUST FUND
31	2	510	OPERATING TRUST FUND
31	2	525	FEDERAL EMERGENCY MANAGEMENT PROGRAMS SUPPORT TRUST FUND
31	2	535	PLANNING AND BUDGETING SYSTEM TRUST FUND
31	2	750	U.S. CONTRIBUTIONS TRUST FUND

OLO - 400000 DEPARTMENT OF ECONOMIC OPPORTUNITY

L1	SF	FID	Fund Title
40	2	021	ADMINISTRATIVE TRUST FUND
40	2	041	STATE ECONOMIC ENHANCEMENT AND DEVELOPMENT TRUST FUND
40	2	109	FLORIDA SMALL CITIES COMMUNITY DEVELOPMENT BLOCK GRANT PROGRAM FUND
40	2	177	ECONOMIC DEVELOPMENT TRUST FUND
40	2	195	EMPLOYMENT SECURITY ADMINISTRATION TRUST FUND
40	2	250	LOCAL GOVERNMENT HOUSING TRUST FUND
40	2	255	STATE HOUSING TRUST FUND
40	2	261	FEDERAL GRANTS TRUST FUND
40	2	338	FLORIDA INTERNATIONAL TRADE AND PROMOTION TRUST FUND
40	2	339	GRANTS AND DONATIONS TRUST FUND
40	2	401	WELFARE TRANSITION TRUST FUND
40	2	551	PROFESSIONAL SPORTS DEVELOPMENT TRUST FUND
40	2	600	REVOLVING TRUST FUND
40	2	648	SPECIAL EMPLOYMENT SECURITY ADMINISTRATION TRUST FUND
40	2	722	TOURISM PROMOTIONAL TRUST FUND
40	2	765	UNEMPLOYMENT COMPENSATION BENEFIT TRUST FUND
40	2	767	UNEMPLOYMENT COMPENSATION CLEARING TRUST FUND

OLO - 420000 DEPARTMENT OF AGRICULTURE AND CONSUMER SERVICES

L1	SF	FID	Fund Title
42	2	021	ADMINISTRATIVE TRUST FUND
42	2	093	CITRUS INSPECTION TRUST FUND
42	2	163	DIVISION OF LICENSING TRUST FUND
42	2	261	FEDERAL GRANTS TRUST FUND
42	2	315	FOOD AND NUTRITION SERVICES TRUST FUND
42	2	321	GENERAL INSPECTION TRUST FUND
42	2	349	FLORIDA FOREVER PROGRAM TRUST FUND
42	2	360	AGRICULTURAL EMERGENCY ERADICATION TRUST FUND
42	2	381	INCIDENTAL TRUST FUND
42	2	423	LAND ACQUISITION TRUST FUND
42	2	473	MARKET IMPROVEMENTS WORKING CAPITAL TRUST FUND
42	2	507	PLANT INDUSTRY TRUST FUND
42	2	528	PEST CONTROL TRUST FUND
42	2	609	SALTWATER PRODUCTS PROMOTION TRUST FUND
42	2	719	FEDERAL LAW ENFORCEMENT TRUST FUND
42	2	773	VITICULTURE TRUST FUND
42	2	920	FLORIDA AGRICULTURAL PROMOTION CAMPAIGN TRUST FUND

OLO - 450000 DEPARTMENT OF STATE

L1	SF	FID	Fund Title
45	2	339	GRANTS AND DONATIONS TRUST FUND
45	2	423	LAND ACQUISITION TRUST FUND
45	2	510	OPERATING TRUST FUND
45	2	572	RECORDS MANAGEMENT TRUST FUND

OLO - 570000 DEPARTMENT OF CITRUS

L1 SF FID Fund Title

57 2 090 CITRUS ADVERTISING TRUST FUND

OLO - 610000 PUBLIC SERVICE COMMISSION

L1 SF FID Fund Title

61 2 573 REGULATORY TRUST FUND

OLO - 790000 DEPT OF BUSINESS AND PROFESSIONAL REGULATION

L1 SF FID	Fund Title
79 2 021	ADMINISTRATIVE TRUST FUND
79 2 022	ALCOHOLIC BEVERAGE AND TOBACCO TRUST FUND
79 2 086	CIGARETTE TAX COLLECTION TRUST FUND
79 2 261	FEDERAL GRANTS TRUST FUND
79 2 289	DIVISION OF FLORIDA CONDOMINIUMS, TIMESHARES AND MOBILE HOMES TRUST FUND
79 2 375	HOTEL AND RESTAURANT TRUST FUND
79 2 520	PARI-MUTUEL WAGERING TRUST FUND
79 2 547	PROFESSIONAL REGULATION TRUST FUND
79 2 719	FEDERAL LAW ENFORCEMENT TRUST FUND
79 2 865	FLORIDA MOBILE HOME RELOCATION TRUST FUND



JIMMY PATRONIS CHIEF FINANCIAL OFFICER STATE OF FLORIDA

Florida Department of Financial Services