# FloridaPALM

Planning, Accounting, and Ledger Management





### SEGMENT IV DESIGN WORKSHOP

SEPTEMBER 11, 2024



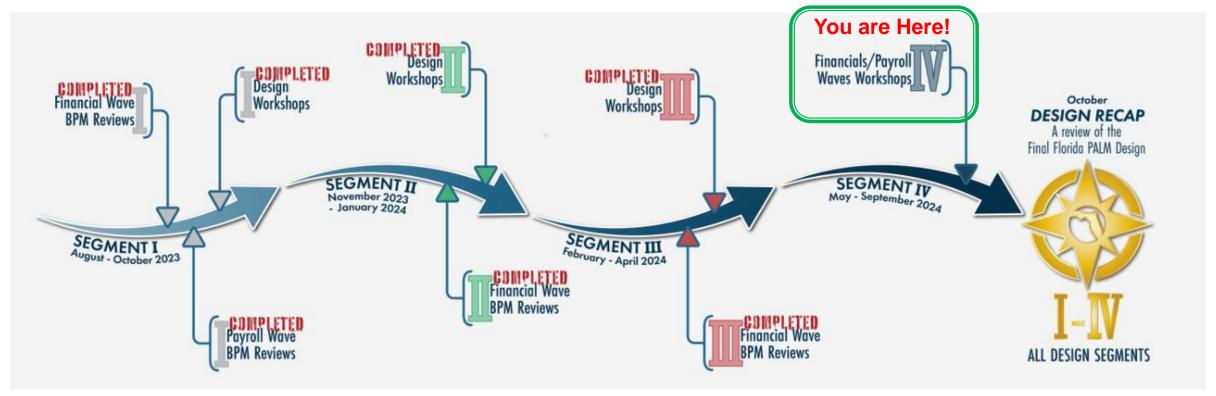


### **Agenda**

- Welcome and Introductions
  - Housekeeping
- What is a SpeedKey
- SpeedKey Configuration & Page Mockup
- SpeedKey Usage
- SpeedKey Approval Process
- Key Things to Know About SpeedKeys
- SpeedKey Interfaces and Report
- SpeedKey Configuration Workbook



### **Design Phase Overview**





For more information, listen to Episode #11: The Design Phase





### SPEEDKEY OVERVIEW



### What is a SpeedKey?



#### **Definition**

A SpeedKey is a predefined shortcut in Florida PALM used to automatically populate ChartField values in transactions



#### **Purpose**

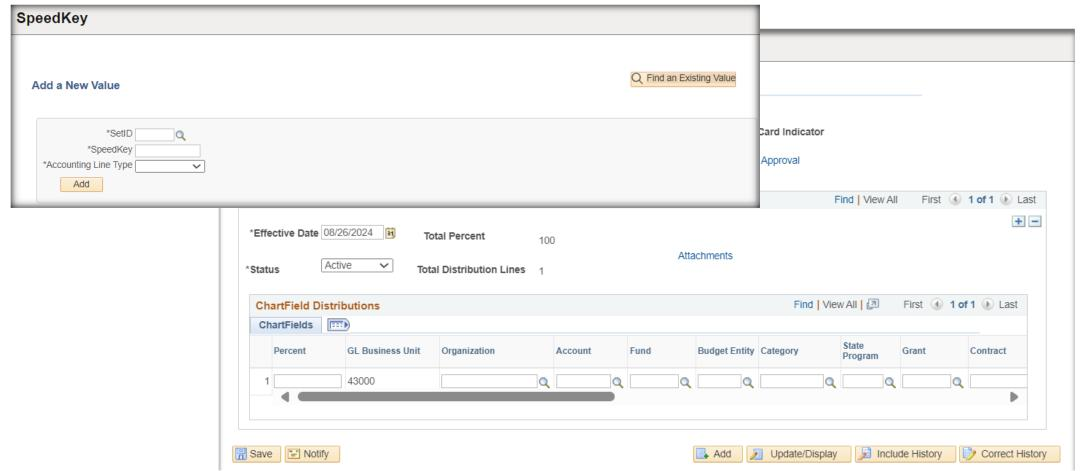
Simplifies data entry, reduces errors, and improves transaction efficiency by allowing users to select a preconfigured set of ChartFields rather than entering them manually



#### **SpeedKey Configuration Data Elements**

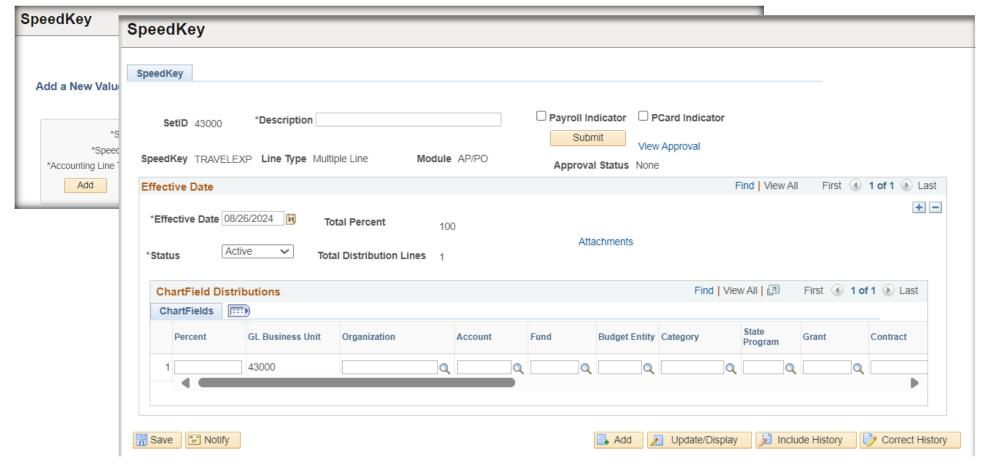
Payroll Indicator checkbox: Identifies the **SetID:** The SetID value will always 01 06 SpeedKey is being established for use in the correspond to the agency's Business Unit. HCM application for payroll processing. **SpeedKey:** A unique name up to 10 PCard Indicator checkbox: Identifies the alphanumeric characters. This concise, 02 SpeedKey is being established for use in the 07 memorable name is what users enter during Works System. transactions. Percentage: Specifies the SpeedKey Line distribution percentage. Multiple Line **Description:** A brief summary describing 08 03 SpeedKeys can have distinct percentages on the purpose of the SpeedKey, limited to each line, but must be positive and total 100%. 30 characters. Sequence Number: Uniquely identifies each SpeedKey line. For Multiple Line SpeedKeys, **Line Type:** Specifies the SpeedKey Line 09 04 the sequence starts at 1 and continues Type of Single Line or Multiple Line. sequentially across the distribution lines. Chart of Accounts: All Florida PALM Effective Date: Indicates when the ChartFields, including Project-related 10 SpeedKey becomes active and 05 ChartFields, are available for configuration available for use. on the SpeedKey Setup Page.

### SpeedKey Overview SpeedKey Page Mockup





# **SpeedKey Overview SpeedKey Page Mockup**







### Questions?







- What is the primary purpose of a SpeedKey in Florida PALM?
  - a) To replace Chart of Accounts in Florida PALM
  - b) To automatically populate ChartField values in online transactions
  - c) To generate random ChartField values for transactions

**Answer: B** 

- Which statement about the SpeedKey name is correct?
  - a) It can be up to 10 alphanumeric characters, including spaces and special characters
  - b) It must be exactly 10 characters and can include spaces and special characters
  - c) It can be up to 10 alphanumeric characters and must be concise and memorable

**Answer: C** 

- What must be true for the distribution percentages in a Multiple Line SpeedKey?
  - a) They can be any value, as long as they are whole numbers
  - b) They must be positive, greater than zero and total 100%
  - c) They must all be equal percentages

**Answer: B** 



# **SpeedKey Overview SpeedKey Usage Within Florida PALM**

Source Module/Custom Page	Availability	SpeedKey Type
General Ledger	<b>~</b>	Single
Commitment Control	<b>~</b>	Single
Accounts Payable	<b>~</b>	Single, Multiple
Purchasing	<b>~</b>	Single, Multiple
Inter/IntraUnit		Single
Accounts Receivable (Direct Journal and Item)	<b>~</b>	Single
Payroll (HCM)	<b>~</b>	Single
Asset Management	×	N/A
Cash Management	×	N/A
Project Costing	X	N/A
Grants & Contracts Custom Page	×	N/A



### Single Line vs. Multi-Line SpeedKeys Usage by System

System	Single Line SpeedKeys	Multi-Line SpeedKeys	
Florida PALM Financials	Single Line SpeedKeys are allowed in AP, PO, AR, GL, and KK modules	Multi-Line SpeedKeys are allowed in AP and PO modules	
Florida PALM HCM (Payroll)	Single Line SpeedKeys are required in the HCM (Payroll) Application to establish position funding	Not Allowed	
People First	Used for one-time payments (e.g., leave payouts), recurring payments (e.g., Uniform Allowance), and overtime	Not Allowed	
PCard WORKs	Single Line SpeedKeys are required for use in the PCard WORKs system	Not Allowed	
MyFloridaMa rketPlace (MFMP)	Single Line SpeedKeys are available for use in MyFloridaMarketPlace (Arriba On-Demand)	Not Allowed	
STMS	Single Line SpeedKeys are allowed in the Statewide Travel Management System (STMS)	Multi-Line SpeedKeys are allowed for use in STMS	

### Payroll SpeedKeys

#### Payroll SpeedKeys

The Payroll Indicator checkbox must be selected and must be configured as a single line

Payroll Indicator will be grayed out and cannot be changed to Non-Payroll SpeedKey

ChartFields must include Organization, Fund, Budget Entity, Category, State Program, and Account (700001)

Can only be inactivated or reactivated. No other updates are permitted

If uses FCO Category (08XXXX or 14XXXX), requires PCBU, Activity, PC Category (Labor), and PC Subcategory (Budget Year)

Does not allow more than one active SpeedKey to have the same combination of ChartField values



02

03

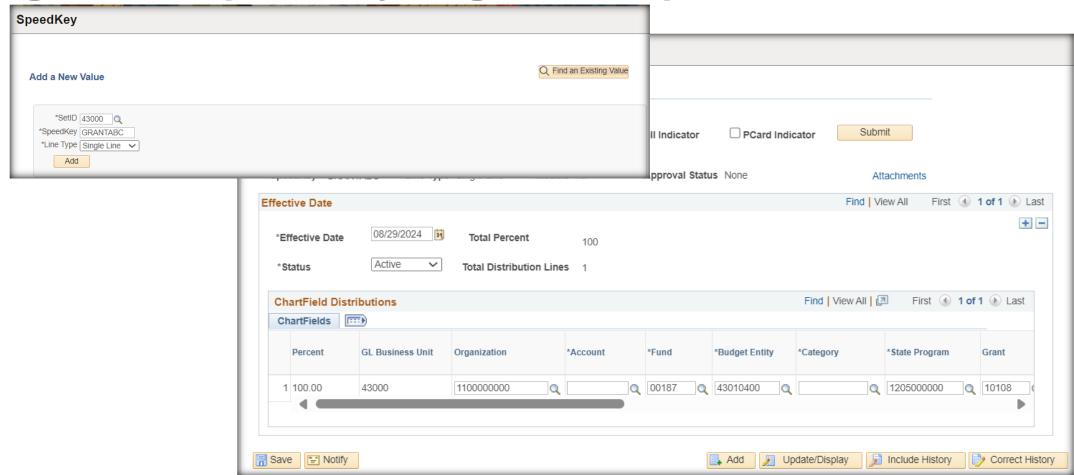
## SpeedKey Overview PCard SpeedKeys

#### **PCard SpeedKeys**

- The PCard Indicator checkbox must be selected and the SpeedKey must be configured as a single line
- **02** Fund, Budget Entity, Category, and State Program are the only allowable ChartFields
- PCard Indicator will be grayed out and cannot be changed to Non-PCard SpeedKey
- **04** Can be inactivated, reactivated, or updated

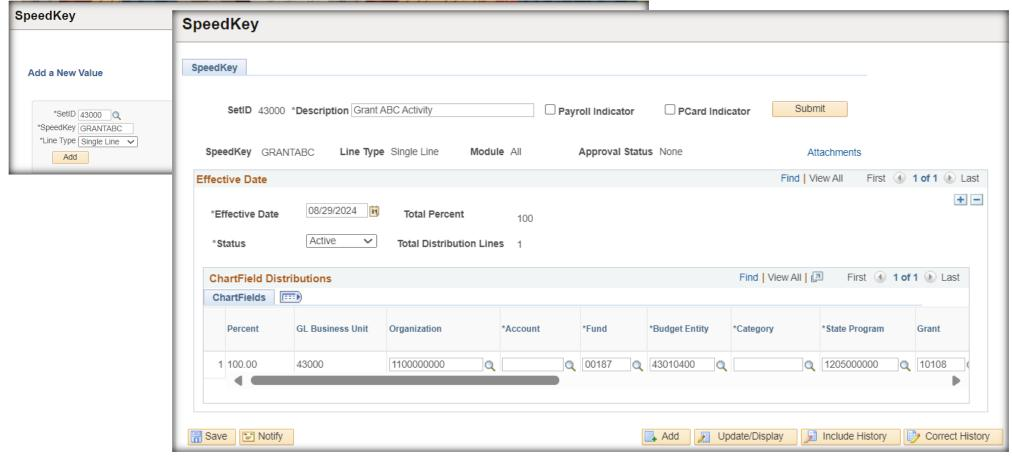


# SpeedKey Overview Single Line SpeedKey Page Mockup



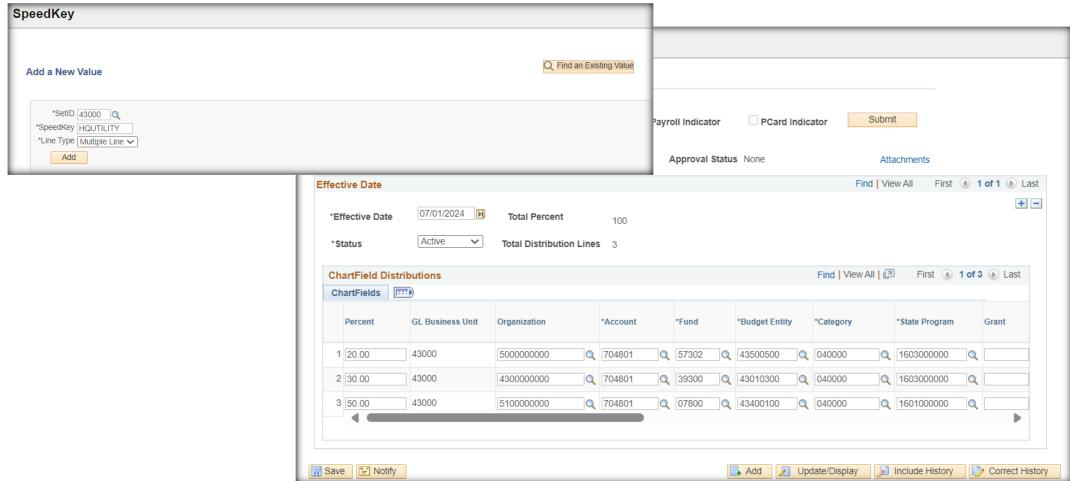


# SpeedKey Overview Single Line SpeedKey Page Mockup



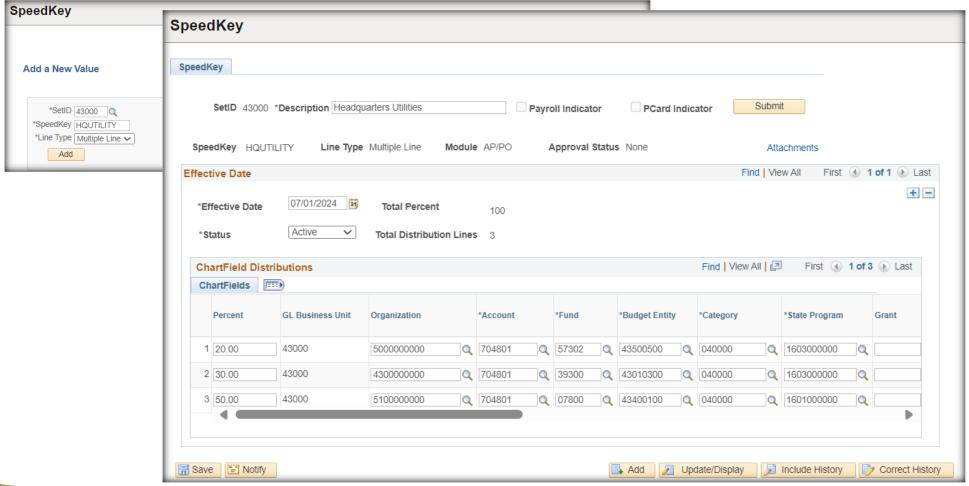


## SpeedKey Overview Multiple Line SpeedKey Page Mockup



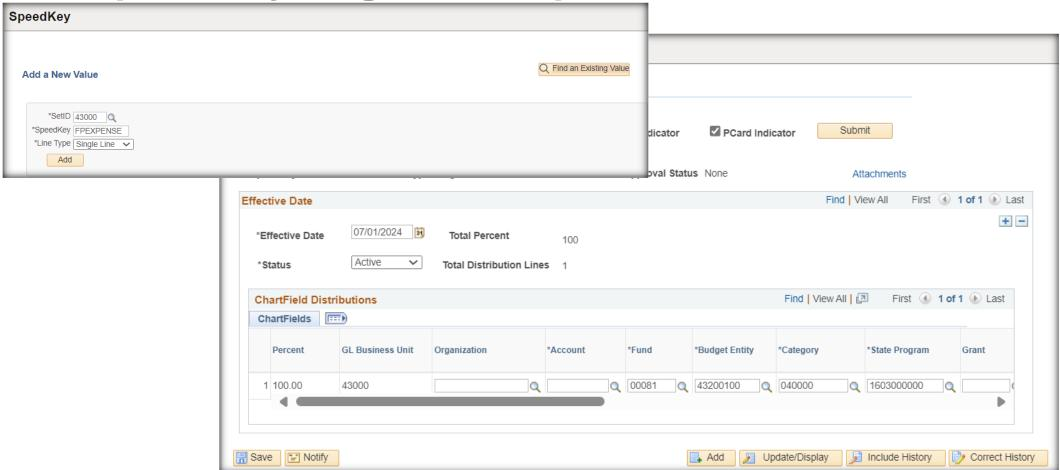


# SpeedKey Overview Multiple Line SpeedKey Page Mockup



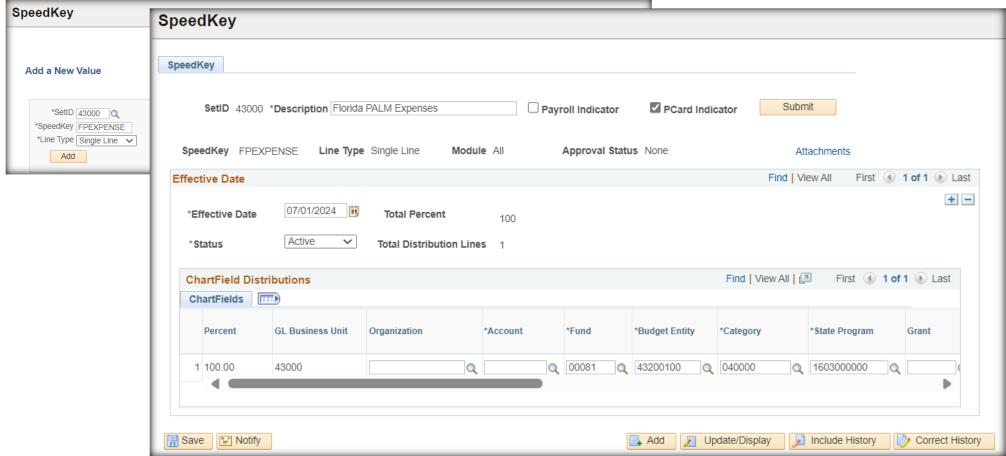


# SpeedKey Overview PCard SpeedKey Page Mockup



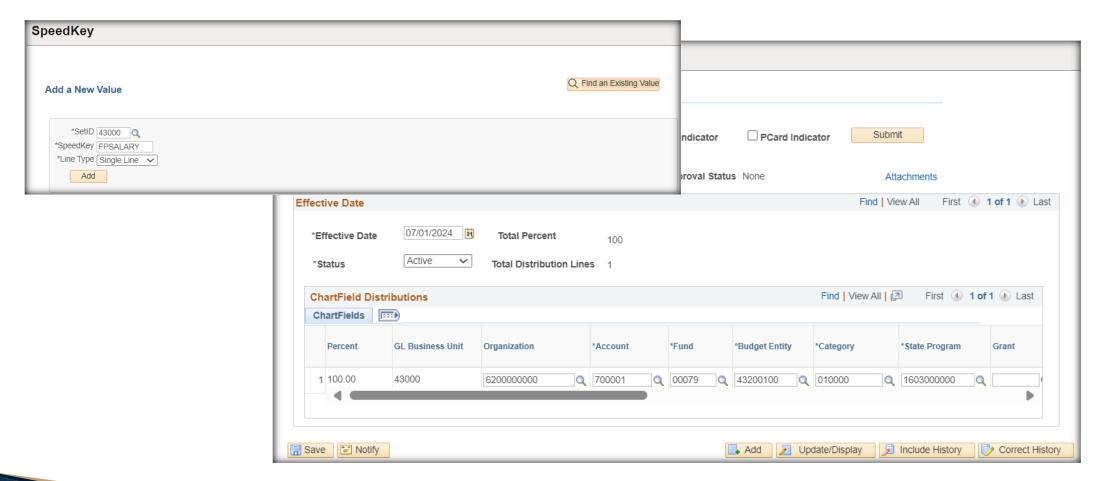


# SpeedKey Overview PCard Line SpeedKey Page Mockup



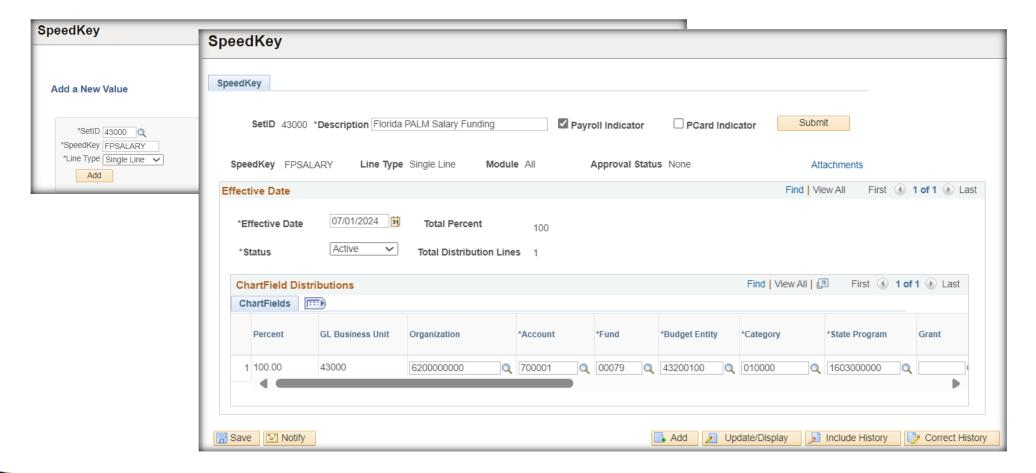


# SpeedKey Overview Payroll SpeedKey Page Mockup





# SpeedKey Overview Payroll Line SpeedKey Page Mockup







### Questions?







- In which modules can both Single and Multiple line SpeedKeys be used?
  - a) General Ledger and Purchasing
  - b) Accounts Payable and Purchasing
  - c) Payroll (HCM) and Accounts Receivable

**Answer: B** 

- Which of the following modules do not support SpeedKeys at all?
  - a) Asset Management, Cash Management, Project Costing
  - b) General Ledger, Inter/IntraUnit, Commitment Control
  - c) Payroll (HCM), Accounts Receivable, Grants & Contracts

**Answer: A** 

- Which of the following is true for both Payroll and PCard SpeedKeys?
  - a) Both can be updated with new ChartField values
  - Both have their respective indicators grayed out and cannot be changed to Non-Payroll or Non-Payroll SpeedKeys
  - c) Both allow multiple active SpeedKeys with the same combination of ChartField values

Answer: B



- What happens when the Payroll Indicator checkbox is selected for a SpeedKey?
  - a) The SpeedKey can later be changed to a Non-Payroll SpeedKey
  - b) The SpeedKey must be configured as a single line and cannot be changed to Non-Payroll
  - c) The SpeedKey allows multiple active SpeedKeys with the same combination of ChartField values

    Answer: B
- Which ChartFields are allowed in a PCard SpeedKey?
  - a) Fund, Budget Entity, Category, State Program
  - b) B) Organization, Fund, Budget Entity, Account
  - c) PCBU, Activity, PC Category (Labor), and PC Subcategory (Budget Year)

**Answer: A** 

- Which of the following is true about Payroll SpeedKeys?
  - a) Can be configured with multiple lines
  - b) Can be updated with new ChartField values
  - c) Must include Organization, Fund, Budget Entity, Category, State Program, and Account (700001)

**Answer: C** 



## **SpeedKey Overview SpeedKey Approval Process**

#### **Non-Payroll SpeedKey**

Agency Role	Transaction Type	Online Configuration	Spreadsheet Upload and Interface
Agency GL COA Processor	<ul><li>Create</li><li>Update COA Values or Description</li></ul>	Requires Agency GL COA Maintainer Approval	Not Authorized for Role
Agency GL COA Processor	Inactivate/Reactivate	No Approval Required	
Agency GL COA Maintainer	<ul><li>Create</li><li>Update COA Values or Description</li><li>Inactivate/Reactivate</li></ul>	No Approval Required	No Approval Required



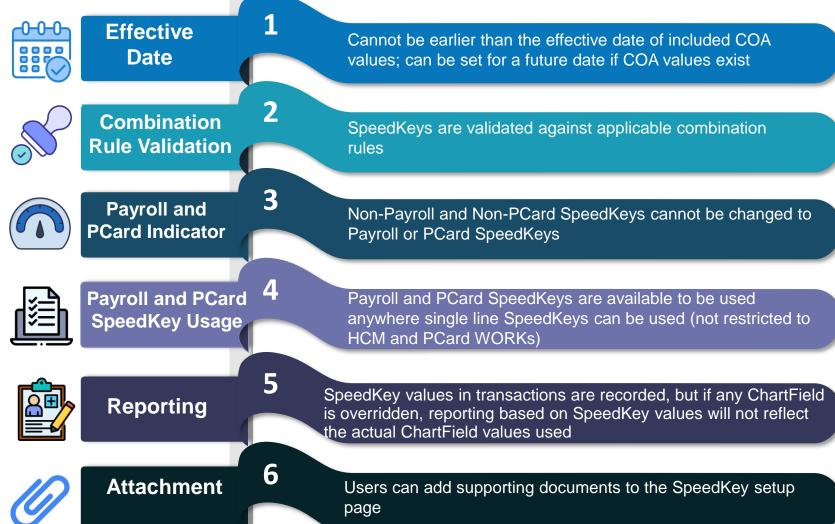
## **SpeedKey Overview SpeedKey Approval Process**

#### **Payroll SpeedKey**

Agency Role	Transaction Type	Online Configuration	Spreadsheet Upload and Interface
Agency GL COA Processor	Create	<ul> <li>Requires Agency GL COA Maintainer Approval</li> <li>Requires DFS approval if using a Category other than 010000, 030000, 103290 and 104166</li> </ul>	Not Authorized for Role
Agency GL COA Processor	Inactivate/Reactivate	No Approval Required	
Agency GL COA Maintainer	Create	1 ' ' ' ' ' ' ' ' ' ' ' ' ' ' ' ' ' ' '	Requires DFS approval if using a Category other than 010000, 030000, 103290 and 104166
Agency GL COA Maintainer	Inactivate/Reactivate	No Approval Required	No Approval Required



Key Things to Know About SpeedKeys





### Questions?







- When creating or updating a Non-Payroll SpeedKey, who is required to provide approval for the changes if performed by the Agency GL COA Processor?
  - a) The Agency GL COA Maintainer must approve the creation or updates; while inactivating or reactivating requires no approval
  - b) The DFS Approver must approve all creation and update requests, and the Agency GL COA Maintainer must approve inactivation and reactivation
  - c) The Agency GL COA Processor must receive approval from both the Agency GL COA Maintainer and DFS Approver for all changes

**Answer: A** 

- When configuring a Payroll SpeedKey, which of the following scenarios would not require approval?
  - a) Creating a new Payroll SpeedKey with Category 103290 by an Agency GL COA Processor
  - b) Updating an existing Payroll SpeedKey to Category 010000 by an Agency GL COA Maintainer
  - c) Inactivating an existing Payroll SpeedKey with Category 103290 by an Agency GL COA Processor

**Answer: C** 



- Under which circumstance can a Non-Payroll SpeedKey be reclassified as a Payroll SpeedKey, and what is the correct process?
  - a) If approved by DFS, updated through an interface, and SpeedKey is reconfigured with a Payroll Indicator
  - b) If updated via spreadsheet upload, but it requires the SpeedKey's attributes to be manually adjusted to include Payroll-specific ChartFields
  - c) A Non-Payroll SpeedKey cannot be reclassified as a Payroll SpeedKey under any circumstances; it requires creating a new Payroll SpeedKey instead

**Answer: C** 

- When configuring or updating a SpeedKey, what are the requirements for the effective date?
  - a) Can be any date as long as it is not later than the date of COA values, allows future dates if COA values exist
  - b) Must be set to the current date and must always be earlier than the date of COA values
  - c) Cannot precede the effective date of the included COA values, future dates are permissible provided COA values are present at creation

**Answer: C** 



#### SDI004 - Inbound SpeedKey Spreadsheet Upload













SpeedKey
header
information and
line level
information
including
ChartField
values



Used by agencies to create or update SpeedKeys



Agency GL COA Maintainer



Whenever the user needs to create or update SpeedKeys in Florida PALM



Knowledge
Center Interface
Catalog



#### SDI007 - Inbound SpeedKey Interface









can more information be found?



SpeedKey
header
information and
line level
information
including
ChartField
values



Used by agencies to create or update SpeedKeys



**Batch Process** 



Daily or ad hoc



Knowledge
Center Interface
Catalog



#### SDI008 - Outbound SpeedKey Interface

**What** information is transmitted?







can more information be found?



Delta or full extract; options include status (all, active, or inactive), line type (single-line or multiline), payroll and PCard indicators, and the ability to include or exclude future-dated SpeedKeys



Used by agencies to consume SpeedKey information, including details on active and inactive SpeedKeys, as well as Payroll, PCard, single-line, and multi-line SpeedKeys



**Batch Process** 



Daily



Knowledge
Center Interface
Catalog



#### SDR003 - SpeedKey Report









can more information be found?



Detailed SpeedKey information in XLS format; options include SETID, SpeedKey selection, date range, effective status, line type, Payroll/PCard indicators, and specific ChartField values



Used by agencies to view SpeedKey information, including details on active and inactive SpeedKeys, as well as Payroll, PCard, single-line, and multi-line SpeedKeys



**GL** Reporter



As needed (ad hoc)



Knowledge
Center Interface
Catalog



# **SpeedKey Overview SDR003 - SpeedKey Report Mockup**



Planning, Accounting, and Ledger Management

#### **SPEEDKEY REPORT**

SetID 21000
Payroll Indicator: All
PCard Indicator: All

Line Type: All SpeedKey Status: All SpeedKey: %

From Effective Date: 09/01/2023 To Effective Date: 09/30/2023

From To Account 104000 304000

SetID	SpeedKey	Payroll Indicator	PCard Indicator	Line Type	Effective Date	Effective Status	Description	Total Lines	Module	Sequence Nun	Percentage	Organization	Account	Fund	Budget Entity
21000	TEST_SPD_1	No	No	Multiple Line	09/01/2023	Active	Test SpeedKey	2	AP/PO	1	50	21000000	104000	00004	21100100
21000	TEST_SPD_1	No	No	Multiple Line	09/01/2023	Active	Test SpeedKey	2	AP/PO	2	50	21000000	304000	20030	21100100
21000	TEST_SPD_2	Yes	Yes	Single Line	09/01/2023	Active	Test SpeedKey	1	All	1	100	21000000	104000	00003	21100100
21000	TEST_SPD_3	No	No	Multiple Line	09/11/2023	Active	Test SpeedKey	2	AP/PO	1	60	21000000	104000	00005	21100100
21000	TEST_SPD_3	No	No	Multiple Line	09/11/2023	Active	Test SpeedKey	2	AP/PO	2	40	21000000	304000	00006	21100100
21000	TEST_SPD_4	Yes	Yes	Single Line	09/01/2023	Inactive	Test SpeedKey	1	All	1	100	21000000	104000	00008	21100100

Category	tate Prograi	Grant	Contract	OA1	OA2	Business U	Project	Activity	PC Source Type	PC Category	PC Subcategory	System Source	Create DateTime	Created By	Last Update DateTime	Last Updated By
001000												Online	05-OCT-23 02.39	SUPRIYA.VADDI	05-OCT-23 02.39.17	SUPRIYA.VADDI
000100												Online	05-OCT-23 02.39	SUPRIYA.VADDI	05-OCT-23 02.39.17	SUPRIYA.VADDI
001000												Interface	01-OCT-23 04.39	SUPRIYA.VADDI	01-OCT-23 04.39.17	SUPRIYA.VADDI
000100												Spreadsheet	05-OCT-23 06.30	SUPRIYA.VADDI	05-OCT-23 06.30.17	SUPRIYA.VADDI
000100												Spreadsheet	05-OCT-23 06.30	SUPRIYA.VADDI	05-OCT-23 06.30.17	SUPRIYA.VADDI
001000												Interface	01-OCT-23 08.30	SUPRIYA.VADDI	05-OCT-23 12.30.17	SUPRIYA.VADDI

### **SpeedKey Overview**



### Questions?



# CREATING YOUR AGENCY'S SPEEDKEY DECISION TREES



### DFS SPEEDKEY APPROACH



- Current RW Task 541-C due September 27
  - Complete the SpeedKey Configuration Workbook, establishing the required SpeedKey(s) (i.e., Payroll, PCard), and any other optional SpeedKey configuration values needed by the agency
- Before completing the workbook, you must first develop your approach for using SpeedKeys. Consider the following:
  - Will you use SpeedKeys beyond the required Payroll and PCard SpeedKeys?
  - What will your agency policies be regarding the use of SpeedKeys (e.g., when to use, when is use optional, when is use required)?
  - How should you plan for a meaningful naming convention?
  - How will you develop and maintain SpeedKeys?
  - How will SpeedKeys impact your agency business systems?
  - If you use SpeedKeys, how will you train your end users on the use of SpeedKeys within your agency?



Configuration Needed	SetID	SpeedKey	Payroll Indicator	PCard Indicator	Line Type	Description	Sequence Number	Percentage
Agency Indicated	Project Provided	Agency Provided	Agency Indicated	Agency Indicated	Agency Specified	Agency Provided	Agency Provided	Agency Provided
- Required Field - Field Type: Character - Field Length: 3	to define setup data. It allows the sharing of common setup data across business units or specific to business unit.		SpeedKey.	SpeedKey is a PCard or non-PCard SpeedKey.  - Required Field - Field Type: Character	SpeedKey Line Type: "(S)ingle Line", "(M)ultiple Line", - Required Field - Field Type: Character - Field Length: 1	- Required Field - Field Type: Character - Field Length: 30	Uniquely identifies a SpeedKey line with a sequence number.  Required Field Field Type: Numeric Field Length: 6	Specifies the SpeedKey Line distribution percentages.  - Required Field - Field Type: Character - Field Length: 6

Organization	Account	Fund	Budget Entity	Category	State Program	Grant ID	Contract
Agency Specified	Agency Specified	Agency Specified	Agency Specified	Agency Specified	Agency Specified	Agency Specified	Agency Specified
Identifies the organizational entity associated with a transaction and tracks information according to a structural breakdown (i.e., division, bureau, section) or operating unit of the organization.  - Required Field (Based on prior column dependency) - Field Type: Character - Field Length: 10	Provides functionality to capture detailed transactional data. Can be specified as a balance sheet account or operating account.  - Required Field (Based on prior column dependency) - Field Type: Character - Field Length: 6	in accordance with special regulations, restrictions, or limitations.	Represents organizations and/or functions to which appropriations are made and typically represents a program.  - Required Field (Based on prior column dependency) - Field Type: Character - Field Length: 8	appropriation categories and revenue source codes. - Required Field (Based on prior column dependency) - Field Type: Character - Field Length: 6	organizations. State Program	Grant ID value is used to track financial assistance that provides support or stimulation to accomplish a public purpose.  - Optional Field - Field Type: Character - Field Length: 5	Contract ChartField captures expenditure and revenue transactions for two party agreements.  - Optional Field - Field Type: Character - Field Length: 10

OA1	OA2	Project	PC Business Unit	Activity ID	PC Source Type	PC Category	PC Subcategory	Comments
Agency Specified	Agency Specified	Agency Provided	Agency Provided	Agency Specified	Agency Provided	Agency Provided	Agency Provided	Agency Provided
cost pools, expenditures, revenues, or other specific uses.  Optional Field - Field Type: Alphanumeric	used to track optional agency reporting needs including cost pools, expenditures, revenues, or other specific uses.  Optional Field Field Type: Alphanumeric Field Length: 10	capture a planned undertaking of something to be accomplished or produced, having a beginning and ending date, for which expenditures/costs and revenues are to be tracked.  - Optional Field	organization or organizational subset that is independent with regards to one or more accounting or operational functions for Project related ChartFields.	make up a Project and records transactional details; a Project must have at least one associated Activity ID.	used to further define a project transaction.	define source types.  - Optional Field - Field Type: Character - Field Length: 5	further define source types.	Agency Comments  - Optional Field  - Field Type: Character  - Field Length: 254



Required Field (Based on

prior column dependency)

Field Type: Character

- Field Length: 6

Configuration Needed	SetID	SpeedKey	Payroll Indicator	PCard Indicator	Line Type	Description	Sequence Number	Percentage
Agency Indicated	Project Provided	Agency Provided	Agency Indicated	Agency Indicated	Agency Specified	Agency Provided	Agency Provided	Agency Provided
×1	Value used in Florida PALM to define setup data. It allows the sharing of common setup data across business units or specific to business unit.  - Required Field - Field Type: Alphanumeric - Field Length: 5	Unique name of the SpeedKey, which will be used by agency transaction processors to populate one o more ChartField values.  - Required Field - Field Type: Alphanumeric - Field Length: 10	or non-Payroll	Specifies whether the SpeedKey is a PCard on non-PCard SpeedKey.  Required Field Field Type: Character Field Length: 1	"(M)ultiple Line" Required Field	SpeedKey Description.  - Required Field  - Field Type: Character  - Field Length: 30	Uniquely identifies a SpeedKey line with a sequence number.  - Required Field - Field Type: Numeric - Field Length: 6	Specifies the SpeedKey Line distribution percentages.  - Required Field - Field Type: Character - Field Length: 6
	entity associated with a transaction and tracks information according to a structural breakdown (i.e., division, bureau, section)	transactional data. Can be class specified as a balance in a sheet account or operating regularity.	sifies certain objectives appropr	idations are made and reven ideally represents a n Required	ion categories ue source codes. Field (Based on in dependency) French (Based on in dependency) French (Based on in dependency) French (Based on in dependency)	n or across that provides support or stimulation to accomplish a unchanged from public purpose.	captures expenditure and evenue transactions for wo party agreements.  Optional Field	

Required Field (Based on |- Field Type: Character

Field Length: 6

- Required Field (Based on prior column dependency)

Field Type: Character

Field Length: 8

prior column dependency)

- Field Type: Character

Field Length: 5

OA1	OA2	Project	PC Business Unit	Activity ID	PC Source Type	PC Category	PC Subcategory	Comments
Agency Specified	Agency Specified	Agency Provided	Agency Provided	Agency Specified	Agency Provided	Agency Provided	Agency Provided	Agency Provided
cost pools, expenditures,	used to track optional agency reporting needs including cost pools, expenditures,	capture a planned undertaking of something to be accomplished or	organization or organizational subset that is independent with regards to one or more	Tracks specific tasks that make up a Project and records transactional details; a Project must have at least one	used to further define a project transaction.	PC Category can further define source types.  - Optional Field	further define source types.	Agency Comments - Optional Field - Field Type: Character
- Optional Field - Field Type: Alphanumeric	uses Optional Field	beginning and ending date, for which expenditures/costs and revenues are to be tracked.	functions for Project related ChartFields.	associated Activity ID.  - Required Field (Based on prior column dependency)  - Field Type: Character  - Field Length: 15	- Optional Field - Field Type: Character - Field Length: 5	- Field Type: Character - Field Length: 5	- Optional Field - Field Type: Character - Field Length: 5	- Field Length: 254
		- Optional Field - Field Type: Character - Field Length: 15	- Field Type: Numeric - Field Length: 5	Ç.				

as established in LAS/PBS.

- Required Field (Based on

prior column dependency)

- Field Type: Character

Field Length: 10

Optional Field

- Field Length: 5

Field Type: Character

Field Type: Character

- Field Length: 10



operating unit of the

- Field Length: 10

- Required Field (Based on

prior column dependency)
- Field Type: Character

organization.

Configuration Needed	SetID	SpeedKey	Payroll Indicator	PCard Indicator	Line Type	Description	Sequence Number	Percentage
Agency Indicated	Project Provided	Agency Provided	Agency Indicated	Agency Indicated	Agency Specified	Agency Provided	Agency Provided	Agency Provided
Configuration Needed:	Value used in Florida PALM	Unique name of the	Specifies whether the	Specifies whether the	SpeedKey Line Type:	SpeedKey Description.	Uniquely identifies a	Specifies the SpeedKey
"Yes" or "No".	to define setup data. It	SpeedKey, which will be used	SpeedKey is a Payroll	SpeedKey is a PCard or	"(S)ingle Line",		SpeedKey line with a	Line distribution
	allows the sharing of	by agency transaction	or non-Payroll	non-PCard SpeedKey.	"(M)ultiple Line".	- Required Field	sequence number.	percentages.
- Required Field	common setup data across	processors to populate one or	SpeedKey.			- Field Type: Character		
- Field Type: Character	business units or specific to	more ChartField values.	1	- Required Field	- Required Field	- Field Length: 30	- Required Field	
- Field								B

Organization	Account	Fund	Budget Entity	Category	State Program	Grant ID	Contract
Agency Specified	Agency Specified	Agency Specified	Agency Specified	Agency Specified	Agency Specified	Agency Specified	Agency Specified
entity associated with a transaction and tracks information according to a structural breakdown (i.e., division, bureau, section) or operating unit of the organization.  - Required Field (Based on	capture detailed transactional data. Can be specified as a balance sheet account or operating account.  - Required Field (Based on prior column dependency)	specific activities or classifies certain objectives in accordance with special regulations, restrictions, or limitations.	Represents organizations and/or functions to which appropriations are made and typically represents a program.  - Required Field (Based on prior column dependency) - Field Type: Character - Field Length: 8	appropriation categories and revenue source codes.  - Required Field (Based on prior column dependency) - Field Type: Character - Field Length: 6	revenue and expenditures for programs within or across organizations. State Program values remain unchanged from the Program Component values as established in LAS/PBS.	track financial assistance that provides support or stimulation to accomplish a public purpose.  - Optional Field	Contract ChartField captures expenditure and revenue transactions for two party agreements.  - Optional Field - Field Type: Character - Field Length: 10

OA1	OA2	Project	PC Business Unit	Activity ID	PC Source Type	PC Category	PC Subcategory	Comments
Agency Specified	Agency Specified	Agency Provided	Agency Provided	Agency Specified	Agency Provided	Agency Provided	Agency Provided	Agency Provided
cost pools, expenditures, revenues, or other specific uses.  - Optional Field - Field Type: Alphanumeric	used to track optional agency reporting needs including cost pools, expenditures, revenues, or other specific uses.	capture a planned undertaking of something to be accomplished or produced, having a beginning and ending date, for which expenditures/costs and revenues are to be tracked.	organization or organizational subset that is independent with regards to one or more accounting or operational functions for Project related ChartFields.	make up a Project and records transactional details; a Project must have at least one associated Activity ID.	used to further define a project transaction.	PC Category can further define source types.  - Optional Field - Field Type: Character - Field Length: 5	PC Subcategory can further define source types.  - Optional Field - Field Type: Character - Field Length: 5	Agency Comments  - Optional Field  - Field Type: Character  - Field Length: 254



Configuration Needed	SetID	SpeedKey	Payroll Indicator	PCard Indicator	Line Type	Description	Sequence Number	Percentage
Agency Indicated	Project Provided	Agency Provided	Agency Indicated	Agency Indicated	Agency Specified	Agency Provided	Agency Provided	Agency Provided
- Required Field - Field Type: Character - Field Length: 3	allows the sharing of common setup data across	SpeedKey, which will be used by agency transaction processors to populate one or more ChartField values.  - Required Field	or non-Payroll SpeedKey.	SpeedKey is a PCard or non-PCard SpeedKey.	SpeedKey Line Type: "(S)ingle Line", "(M)ultiple Line", - Required Field - Field Type: Character - Field Length: 1	SpeedKey Description.  - Required Field  - Field Type: Character  - Field Length: 30	SpeedKey line with a	Specifies the SpeedKey Line distribution percentages.  - Required Field - Field Type: Character - Field Length: 6

Organization	Account	Fund	Budget Entity	Category	State Program	Grant ID	Contract
Agency Specified	Agency Specified	Agency Specified	Agency Specified	Agency Specified	Agency Specified	Agency Specified	Agency Specified
Identifies the organizational	Provides functionality to	Segregates and captures	Represents organizations	Represents both	State Program tracks both	Grant ID value is used to	Contract ChartField
entity associated with a	capture detailed	specific activities or	and/or functions to which	appropriation categories	revenue and expenditures for	track financial assistance	captures expenditure and
transaction and tracks	transactional data. Can be	classifies certain objectives	appropriations are made	and revenue source codes.	programs within or across	that provides support or	revenue transactions for
information according to a	specified as a balance	in accordance with special	and typically represents a		organizations. State Program	stimulation to accomplish a	two party agreements.

	OA1	OA2	Project	PC Business Unit	Activity ID	PC Source Type	PC Category	PC Subcategory	Comments
	Agency Specified	Agency Specified	Agency Provided	Agency Provided	Agency Specified	Agency Provided	Agency Provided	Agency Provided	Agency Provided
	used to track optional agency reporting needs including cost pools, expenditures, revenues, or other specific uses.  Optional Field Field Type: Alphanumeric Field Length: 5	cost pools, expenditures, revenues, or other specific uses.  - Optional Field - Field Type: Alphanumeric - Field Length: 10	capture a planned undertaking of something to be accomplished or produced, having a beginning and ending date, for which expenditures/costs and revenues are to be tracked.  - Optional Field	_	make up a Project and records transactional details; a Project must have at least one associated Activity ID.	used to further define a project transaction.	define source types.  - Optional Field  - Field Type: Character  - Field Length: 5	further define source types.  - Optional Field  - Field Type: Character  - Field Length: 5	Agency Comments  - Optional Field  - Field Type: Character  - Field Length: 254
Segment IV Design worksnops								09/11/2024	

- Supporting Materials and Resources:
  - RW 541 Agency Configuration Workbooks Supplemental
  - Chart of Accounts Design
  - Payroll Management Website
  - Knowledge Center SpeedKey Overview



### **SpeedKey Overview**



### Questions?



#### CONTACT US

#### FLORIDAPALM@MYFLORIDACFO.COM

PROJECT WEBSITE

WWW.MYFLORIDACFO.COM/FLORIDAPALM/

KNOWLEDGE CENTER

HTTPS//:MYFLORIDACFOFLORIDAPALM.US.DOCUMENT360.IO





